COUNTY SALARIES

in North Carolina
2012

Compiled by the MAPS Group for the UNC School of Government



Table of Contents

SURVEY SALARY DATA

- 1 Population, Valuation, County Commissioner, and County Manager
- 2 Assistant County Manager and Assistant to the Manager
- 3 Board of Elections, Elections Director, and Elections Specialist
- 4 Clerk to the Board of County Commissioners
- 5 County Attorney
- 6 Finance Director, Purchasing Agent, Accountant, and Accounting Technician
- 7 Human Resources Director, Analyst, and Technician
- 8 Planning Director, County Planner, Planner, and Senior Planner
- 9 Information Technology Director, Systems Administrator, and PC Consultant
- 10 Tax Administration Positions

Part One: Tax Administrator, Tax Assessor, Tax Collector, and Property/Revaluation Appraiser

Part Two: Property Mapper, Business Personal Property Appraiser, Tax Customer Service Representative, and Tax Technician

- 11 GIS Administrator and Technician
- 12 Library Director, Public Health Director, Mental Health Director, and Social Services Director
- 13 Librarian, Library Branch Manager, and Library Assistant
- 14 Register of Deeds, Assistant Register of Deeds, and Deputy Register of Deeds
- 15 Parks and Recreation Positions

Part One: Parks and Recreation Director, Recreation Program Supervisor, Senior Center Supervisor, and Nutrition Program Supervisor Part Two: Parks Maintenance Supervisor, Parks Maintenance Technician, and Natural Resources Conservation Technician

16 Sheriff's Office Positions

Part One: Sheriff, Chief Deputy and Deputies, and Detention/Correctional Positions

Part Two: Emergency Telecommunications

- 17 Animal Control Officer, Animal Shelter Attendant
- 18 Director of Emergency Services, Assistant Director—EMS, and Other EMS Positions
- 19 Fire Marshal, Fire Inspector, Emergency Services Director, Emergency Management Coordinator, and Veteran Services Officer
- 20 Building, Electrical, Plumbing, or Mechanical Inspector
 - 21 Public Utilities Director, Water System Supervisor, and Water/Wastewater Treatment (Varied Positions)
 - 22 Solid Waste Management Positions

Part One: Solid Waste Director, Landfill Supervisor, and Solid Waste Truck Driver

Part Two: Landfill Equipment Operator, Solid Waste Site Attendant, and Equipment Mechanic

- 23 Environmental Health Supervisor and Specialist, Income Maintenance Caseworker, and Social Worker
- 24 Office Assistant/Processing Assistant, Public Health Nurse, Physician Extender, and Nutritionist
 - 25 Public Health Educator, Foreign Language Interpreter, Business Officer, Medical Records Assistant, and Substance Abuse Counselor
- 26 County Engineer, Custodian, and Grounds Maintenance Worker
- 27 Zoning Code Enforcement Officer, Economic Development Director, Tourism Director, and Public Information Officer
- 28 Administrative Support Specialists, Office Assistant, and Utility Customer Service Representatives
- 29 Risk Manager and Safety Coordinator
- 30 Social Services Attorney
- 31 North Carolina Cooperative Extension Service County Extension Director

EMPLOYEE BENEFITS

- 32 Holidays and Vacation Leave
- 33 Part-Time Employee Benefits and Sick Leave
- 34 Reimbursement Rates, Employment Data, and Longevity Pay Plans
- 35 Workweek and Overtime Policies
- 36 Employee/Retiree Health Insurance
- 37 Dental and Life Insurance
- 38 401k, Position Classification, and Pay System

Introduction

Since 1950 the Institute of Government and, later, the School of Government have published information on salaries and working conditions in North Carolina counties to meet the needs of elected and appointed officials in reviewing current personnel practices. The report is based on survey information provided by individual counties. Ninety-three of North Carolina's 100 counties completed and submitted surveys in the fall of 2011 about 126 appointed classes/positions and 4 elected positions that are typically a part of county government in this state.

This report contains salary and wage profiles by position and information about fringe benefits that participating counties are offering for the 2011–2012 fiscal year (based on our request to provide salary levels as of September 1, 2011). The job titles that the counties used to provide the salary and compensation data are included. Salary amounts have been rounded to the nearest dollar except for hourly salaries. Salaries, travel allowances, and employee benefits are expressed in annual amounts unless otherwise noted.

Estimated populations and approximated assessed property valuations for each county appear in Table 1 (Population, Valuation, County Commissioner, and County Manager). Both population estimates and property valuations were provided by the individual counties in survey responses. For this reason, information presented here may vary from that available from other sources.

All counties responding to the survey participate in the North Carolina Local Government Employees' Retirement System (NCLGERS).

Ten reporting counties (up from seven the previous year) awarded performance pay increases for 2011–2012. The percentage of performance increases ranged from a low of 1.0 percent to a high of 4.0 percent of base salary. The average performance increase was 2.0 percent.

Fourteen counties (up from eleven the previous year) reported awarding their employees an across-the-board cost of living adjustment (COLA). The COLAs ranged from a low of 1.0 percent to a high of 4.0 percent. The average COLA was 2.4 percent (down from 2.5 percent last year). Only two counties (down from three the previous year) reported awarding their employees both a COLA and the opportunity for performance pay increases.

The School of Government is grateful for the cooperation of the county officials who reported information for this publication. We also thank Larry Kerr and the MAPS Group, who do the surveying, data collection, and compilation that make this report possible.

Thomas H. Thornburg
Senior Associate Dean
School of Government
CB# 3330
The University of North Carolina at Chapel Hill
Chapel Hill, NC 27599-3330
thornburg@soq.unc.edu

TABLE 4 DODINAT	TON VALUATION COUN	TV COMMISSIONED AND	COUNTY MANAGER		
January 1, 2012	ION, VALUATION, COUN	TY COMMISSIONER, AND	COUNTY MANAGER		
January 1, 2012		Approx.			
	Est.	Valuation	Chair		
	Pop'n	2010-2011	Board of	County	County
County	2011	(Millions)	Commissioners	Commissioner	Manager/Administrator
Alamance	151,131	\$12,057	\$9,600 + \$1,500 travel	\$8,400 + \$1,500 travel	\$112,000 + \$3,000 travel
Alexander	37,254	2,342	\$8,390	\$8,390	\$114,312 + \$1,500 travel
Alleghany	11,244	1,773	\$4,800	\$3,000	\$67,797 1
Anson	26,948	1,323	\$9,286 + \$2,500 travel	\$7,898 + \$2,500 travel	\$87,859 + \$5,000 travel
Ashe	27,281	4,049	\$9,700	\$8,400	vacant
Avery	17,700	4,371	\$8,755	\$5,665	\$73,109 ²
Beaufort	47,759	5,698	\$11,500 + \$3,000 travel	\$9,500 + \$1,800 travel	\$110,000 + \$6,000 travel
Bertie	21,282	1,096	\$11,356 + \$4,800 travel	\$9,937 + \$4,800 travel	\$144,000 + \$9,000 travel
Bladen	35,190	2,519	\$9,026 + \$4,800 travel	\$8,089 + \$3,600 travel	\$99,762 + \$7,200 travel
Brunswick	107,062	24,181	\$26,000	\$21,000	\$172,202 ¹
Buncombe	231,452	no data	\$34,989	\$26,475	\$208,624
Burke	90,000	6,669	\$7,293 + \$720 travel	\$6,348 + \$720 travel	\$120,000
Cabarrus	178,011	20,977	\$13,841 + \$7,200 travel	\$12,127 + \$6,600 travel	\$201,552 ³
Caldwell	80,000	5,496	\$5,800 + \$5,200 travel	\$5,800 + \$5,200 travel	\$106,700 + unspecified travel
Camden					
Carteret	66,469	18,415	\$4,800 + \$3,456 travel	\$3,600 + \$2,592 travel	\$130,000 + \$6,000 travel
Caswell					
Catawba	155,000	14,708	\$11,400 + \$3,000 travel	\$9,000 + \$3,000 travel	\$201,223 + \$12,000 travel
Chatham	62,000	8,800	\$16,050 + \$1,250 travel	\$15,000 + \$1,250 travel	\$132,000 + \$3,000 travel
Cherokee	27,444	3,875	\$13,610 + \$3,600 travel	\$13,186 + \$1,200 travel	\$70,000 + \$3,600 travel
Chowan	14,793	1,484	\$7,200	\$6,000	\$50/hr nterim
Clay	10,587	1,944	\$15,488	\$10,050	\$65,045
Cleveland	99,430	6,725	\$10,752 + \$7,200 travel	\$8,574 + \$7,200 travel	\$174,070
Columbus	58,098	3,031	\$16,234 + \$1,500 travel	\$13,361 + \$1,500 travel	\$95,800
Craven	103,505	9,620	\$12,792 + \$6,600 travel	\$11,544 + \$6,600 travel	\$130,000 + \$4,800 travel
Cumberland	319,431	19,147	\$26,816 + \$6,000 travel	\$20,089 + \$4,800 travel	\$185,312 + \$8,100 travel
Currituck	26,000	8,230	\$15,600	\$14,400	\$108,939 ²
Dare	36,083	16,862	\$9,256 + \$4,900 travel	\$8,544 + \$3,600 travel	\$239,794
Davidson	149,690	11,800	\$11,292 + \$2,700 travel	\$9,860 + \$2,400 travel	\$131,040 + \$9,152 travel
Davie	42,000	3,871	\$6,038	\$4,012	\$111,920 + \$7,500 travel
Duplin	58,505	3,304	\$9,000	\$9,000	\$76,537 ⁴
Durham	267,587	29,505	\$23,282 + \$3,000 travel	\$19,777 + \$3,000 travel	\$179,000 + \$8,100 travel
Edgecombe	56,552	3,416	\$6,981 + \$5,400 travel	\$5,278 + \$4,620 travel	\$113,885 + \$6,600 travel
Forsyth	350,670 60,619	33,839 4,058	\$22,776	\$19,552	\$163,113 + \$7,500 travel \$94,813 ²
Franklin Gaston	206,086	14,611	\$12,937 + \$3,600 travel \$13,780 + \$6,300 travel	\$11,270 + \$3,600 travel \$11,706 + \$5,700 travel	\$166,050
Gates	12,197	921	\$10,110 + \$1,500 travel	\$7,285 + \$1,200 travel	\$84,583
Graham	12,197	921	\$10,110 + \$1,500 traver	\$7,265 + \$1,200 liavei	ф04,363
Granville	59,916	no data	\$15,360	\$14,160	\$117,897 + \$5,600 travel
Greene	21,000	1,020	\$5,227 + \$1,800 travel	\$4,535 + \$1,200 travel	\$95,657 + \$6,000 travel
Guilford	488,406	44,910	\$24,300 + \$1,500 travel	\$20,700 + \$1,500 travel	\$176,000 + \$7,200 travel
Halifax	54,691	3,555	\$10.000	\$8,600	\$107,849 ¹
Harnett	115,536	7,205	\$8,732 + \$35/meeting + \$4,920 travel	\$7,503 + \$35/meeting + \$4,920 travel	\$130,000 + \$7,200 travel
Haywood	59,036	6,542	\$13,949	\$12.205	\$125,237
Henderson	106,740	11,920	\$16,801 + \$75/meeting + \$3,650 travel	\$10,431 + \$75/meeting + \$3,650 travel	\$159,000 + \$7,800 travel
Hertford	24,669	1,416	\$13,000	\$12,000	\$94,961
Hoke	46,000	2,452	\$7,840 + \$100/meeting	\$7,063 + \$100/meeting	\$120,371 ²
Hyde	70,000	14,704	φτ,ο τ ο · ψτοο/meeting	ψι,σοσι ψισοπισσατία	ψιευ,στι
Iredell	155,359	20,387	\$10,137	\$10,137	\$129,994
Jackson	100,000	20,001	 	ψ10,101	\$148,899 + \$6,000 travel
Johnston	174,426	13,102	\$6,892 + \$6,000 travel	\$5,080 + \$4,800 travel	\$148,899 + \$6,000 travel
Jones	10,381	751	\$10,488 + \$3,372 travel	\$9.828 + \$3.372 travel	\$80.701 ¹
Lee	58,059	4,701	\$11,440	\$9,928	\$134,112 + \$9,000 travel
Lenoir	59,493	3,666	\$18,250	\$14,559	\$100,931
Lincoln	79,047	8,106	\$8,568 + \$3,600 travel	\$7,344 + \$3,600 travel	\$153,494
McDowell	43,000	3,409	\$9,958	\$9,958	\$96,882 2
Macon	no data	no data	\$11,607 + \$4,800 travel	\$9,672 + \$4,800 travel	\$133,900
Madison	20,846	1,842	\$8,558 + \$6,840 travel	\$5,854 + \$3,420 travel	\$73,400 + \$4,800 travel
	1=0,010	11,012	140,000 - 40,010 110401	ψο,οοι · ψο, ιΣο αανοι	ψ. ο, τοο · ψτ,οοο αανοι

January 1, 2012					
, and any 1, 2012		Approx.		-	
	Est.	Valuation	Chair		
	Pop'n	2010-2011	Board of	County	County
County	2011	(Millions)	Commissioners	Commissioner	Manager/Administrator
Martin	23,993	\$1,710	\$8.785 + \$6.000 travel	\$7.781 + \$6.000 travel	vacant
Mecklenburg	919,639	837,794	\$27,962 + \$4,680 travel	\$22,370 + \$4,320 travel	\$242,500 + \$12,149 travel
Mitchell	16,877	1,243	\$3,900 + \$3,600 travel	\$2,700 + \$3,000 travel	\$63,860
Montgomery	10,077	1,243	\$5,900 + \$5,000 llavel	φ2,700 + φ3,000 traver	φ03,000
	00 047	10,981	#6 260 #2 700 travel	\$4,680 + \$2,700 travel	\$133,956 ¹
Moore	88,247		\$6,360 + \$2,700 travel		
Nash	95,840	6,800	\$10,080	\$8,737	\$138,581 + \$8,400 travel
New Hanover	190,000	30,447	\$23,994+ \$4,290 travel	\$16,283+ \$3,640 travel	\$164,982
Northampton	26,483	1,561	\$7,634 + \$3,888 meeting fee	\$6,764 + \$3,888 meeting fee	\$92,795 5
Onslow	177,772	12,308	\$17,346 + \$4,800 travel	\$16,331 + \$4,800 travel	\$157,528 + \$5,400 travel 4
Orange	133,000	no data	\$18,260 + \$3,300 travel	\$13,996 + \$2,700 travel	\$161,200
Pamlico	14,000	no data	\$4,152 + \$50 meeting + \$3,000 travel	\$3,540 + \$50 meeting + \$2,400 travel	\$79,798 + \$2,400 travel
Pasquotank	40,661	3,338	\$8,400 + \$25/\$51 per meeting	\$7,200 + \$25/\$51 per meeting	\$103,178 ¹
Pender	52,217	4,400	\$14,473 + \$4,800 travel	\$13,644 + \$4,800 travel	\$115,000 + \$10,000 travel
Perquimans	13,486	1,732	\$4,800 + \$50 meeting fee	\$3,600 + \$50 meeting fee	\$83,707 + \$3,000 travel
Person	39,464	3,865	\$12,324	\$9,792	\$102,375 + \$7,500 travel
Pitt	168,148	11,655	\$11,427 + \$4,800 travel	\$11,427 + \$2,400 travel	\$162,652 + \$5,000 travel
Polk	20,588	2,736	\$7,534	\$6,101	\$78,828 ²
41752	10,100	10,100	\$7,560 + \$3,000 travel	\$5,400 + \$1,800 travel	\$126,690
Richmond	46,500	2,700	\$10,176 + \$3,000 travel	\$9,528 + \$2,400 travel	\$130,624
Robeson	134,168	5,905	\$17,829 + \$700 travel	\$13,627 + \$700 travel	vacant ²
Rockingham	no data	no data	\$9,401 + \$1,800 travel	\$8,201 + \$1,800 travel	vacant
Rowan	138,428	11,396	\$14,650 + \$3,600 travel	\$12,208 + \$3,600 travel	\$133,126 + \$4,200 travel
Rutherford	63.424	592	\$10,164	\$10,164	vacant
Sampson	03,424	592	φ10,104	ψ10,104	Vacant
Scotland	no data	no data	\$4.818	\$3,138	no data
	60,810	4,235	\$10,690 + \$6,000 travel	\$9,432 + \$6,000 travel	\$96,525 + \$6,000 travel
Stanly	47,401				
Stokes		3,634	\$4,614 + \$37.86/special meeting	\$4,186 + \$35.70/special meeting	\$65,000
Surry	73,673	5,279	\$8,388 + \$3,600 travel	\$7,548+ \$3,600 travel	\$107,196
Swain	13,000	1,298	\$12,000 + \$3,900 travel	\$6,000 + \$3,250 travel	\$82,092 + \$3,900 travel
Fransylvania Pransylvania	30,998	no data	\$11,007	\$9,210	\$100,779 ¹
Tyrrell	4,407	639	\$450 meeting fee	\$150 meeting fee	\$30,984 ⁶
Jnion	201,993	23,244	\$10,074 + \$7,508 travel	\$8,685 + \$7,508 travel	\$155,000 + \$7,200 travel
/ance	46,000	2,574	\$8,588	\$6,120	\$117,312 + \$7,200 travel
Vake	932,665	952,100	\$22,395	\$19,096	\$223,227 + \$6,000 travel
Varren	20,000	2,370	\$12,200	\$10,160	\$93,119
Vashington	13,000	7,874	\$8,100 + \$3,000 travel/cell phone	\$6,900 + \$3,000 travel/cell phone	\$100,000 + \$3,600 travel
Vatauga	no data	no data	\$11,501 + \$3,236 travel + \$8,266 meet. Fee	\$9,288 + \$2,427 travel + \$6,861 meet. Fee	\$105,000 + \$4,200 travel
Vayne	113,847	5,500	\$11,838 + \$4,671 travel	\$9,613 + \$4,671 travel	\$183,812 + \$1.200 travel
Vilkes	no data	no data	\$6,500 + \$3,000 travel	\$6,500 + \$2,400 travel	\$91,405
Vilson	no data	no data	\$7.800	\$6.600	\$153,432
/adkin	38,406	2,483	\$9,300 + \$7,500 meeting + \$1,800 travel	\$7,200 + \$6,000 meeting + \$1,200 travel	\$80,000 + \$6,000 travel
rancey	17,818	2,418	\$8,900	\$7,688	\$60,000
ancey	17,010	2,410	ψ0,300	ψ7,000	φου,σου
. Car available					
2. Car assigned	<u> </u>	-			
3. Transition contract thr	ough lune 2012			 	
1. Also clerk to the board					
Unspecified travel allo	wance				



Hoke		n/a				\$29,174	\$41,222	\$29,903	
Hyde									
Iredell		\$80,066	\$124,182			31,139	48,294	39,751	
Jackson									
Johnston		69,250	117,546	vacant		n/a			
Jones		n/a				41,424	52,281	43,058	16
Lee		81,551	114,171	\$94,780		36,296	50,815	36,297	
Lenoir		54,602	96,351	91,709		n/a			
Lincoln		74,812	114,131	89,023		n/a			
McDowell		n/a				36,738	53,995	52,668	5
Macon		n/a				n/a	<u>-</u>		
Madison		n/a	1					30,871	
Vartin		n/a				n/a			
Mecklenburg	3 positions	132,000	195,811	181,599	15	51,553	93,404	67,731	18
Mitchell		n/a	,	,		n/a	,	1	
Montgomery									
Moore		81,097	127,322	104,545	5	n/a			
Nash		82,298	131,677	113,307	8	n/a			
New Hanover	2 positions	101,150	155,168	132,317		n/a			
Northampton	2 positions	n/a	100,100	102,017		33,979	37,506	37,506	
Onslow	1 position	78,961	126,336	89,162	13	n/a	37,300	37,500	
Orange	2 positions	89,403	142,923	124,345		n/a			
Pamlico	2 positions	09,403	142,323	79,798	17	n/a			
Pasquotank		57,815	80,941	81,941	5	n/a			
Pender		n/a	00,941	01,941		n/a			
		n/a				n/a			
Perquimans			95,345	80,262		n/a			
Person Pitt	2 positions	61,513	160,957		12,20				
	2 positions	101,841	160,957	139,126		n/a	FO C74	25.042	8
Polk		n/a	100.070	00.500	8	30,925	50,674	35,843	12
Randolph		66,976	103,979	96,533		43,347	66,976	50,149	
Richmond		see economic develo			5	n/a			
Robeson	1 position	77,867	96,555	91,800		n/a			
Rockingham	1 position	68,251	102,377	97,692		n/a			
Rowan		n/a	ļ			n/a			
Rutherford		n/a	ļ			n/a			
Sampson			1						
Scotland		34,992	49,440	44,784		n/a			
Stanly		n/a				n/a			
Stokes		n/a				n/a			
Surry	see finance manage	er and economic developmer	nt			n/a			
Swain		n/a				n/a			
Transylvania		n/a				n/a			
Tyrrell		n/a				n/a			
Jnion		93,246	139,870	124,025	17	n/a			
Vance		n/a				n/a			
Nake	2 positions	106,600	181,400	157,625		64,750	110,250	92,025	
Warren		n/a				n/a			

Washington	1		\$87,204	21	n/a		
Watauga	n/a				n/a		
Wayne	n/a				n/a		
Wilkes	n/a				n/a		
Wilson	\$54,864	92724	71,532		n/a		
Yadkin	56,835	85,253	58,502	11,12	n/a		
Yancey	n/a				n/a		
1. \$7,500 travel allowance							
2. \$7,200 travel allowance							
3. \$3,600 travel allowance							
4. \$4,500 travel allowance							
5. Car available							
6. \$3,000 travel allowance							
7. 83% assistant to county manager, 1	7% clerk to the board						
8. also clerk to the board							
Interim assignment							
10. \$4,800 travel allowance							
11. also human resources director							
12. also finance director							
13. \$5,400 travel allowance							
14. \$1,000 travel allowance							
15. \$5,100 travel							
16. also clerk to the board, payroll techn	nician and human resources director						
17. \$2,400 travel allowance							
18. 6 positions							
19. Interim County Manager							
20. also chief information officer							
21. also county attorney							

January 1, 2012									
-	Board of Elections		Elections	Director		Elections	Specialist		
County	Chair	Member	Min.	Max.	Actual	No.	Min.	Max.	Actual
Mamance	\$3,6000 + \$400 travel	\$3,0000 + \$400 travel	\$39,926	\$63,879	\$58,000	1	\$30,660	\$49,053	\$32,796
Alexander	\$25 per meeting	\$25 per meeting	35,677	49,181	41,374	1	26,529	36,571	28,596
Alleghany	\$35 per meeting	\$35 per meeting	32,060	48,089	32,060		n/a		
Anson	\$50 per meeting	\$50 per meeting	31,612	48,999	35,750	1	28,516	41,563	28,159
Ashe	\$35 per meeting	\$35 per meeting	37,653	53,202	44,757	1	31,701	44,793	31,701
Avery	\$200 per meeting	\$200 per meeting	32,706	45,608	35,526	1	27,957	38,985	27,957
Beaufort	\$25 per meeting + \$7.25 per hour	\$25 per meeting + \$7.25 per hour	45,603	63,844	54,723	1	28,903	40,464	32,371
Bertie	\$60 per meeting	\$50 per meeting	34,644	51,142	36,712		n/a		
Bladen	\$2,756	\$2,070	35,919	46,303	43,107	1	29,663	37,573	31,641
Brunswick	\$50 per meeting	\$50 per meeting	44,915	71,863	62,275	1	25,206	40,329	29,500
Buncombe	\$3,250	\$2,600	75,711	114,841	101,079	3	29,806	45,595	37,878
Burke	\$3,330	\$2,590	36,016	55,824	36,016	2	24,376	37,784	24,378
Cabarrus	\$75 per meeting	\$50 per meeting	52,697	81,352	80,151	1	29,337	45,302	35,668
Caldwell	\$75 per meeting	\$50 per meeting	34,236	57,061	40,119		n/a		
Camden	\$100 per election days there per machine	\$100 per election dev. I \$25 per masting	20.700	60.077	E0 650	4	05.450	40.045	20,000
Carteret	\$100 per election day + \$35 per meeting	\$100 per election day + \$35 per meeting	38,798	62,077	50,652		25,153	40,245	26,009
Caswell	\$75 per meeting	\$50 per meeting	53,352	82,786	71 716	2	25.646	39,817	30,118
Catawba Chatham	\$75 per meeting \$3,600	\$50 per meeting \$2,400	39,447	58,282	71,716 50,626		25,646 29,436	43,491	33,050
Cherokee	\$125 per meeting	\$75 per meeting	33,039	52,903	42,971		28,408	44,360	36,384
Chowan	\$40 per meeting	\$40 per meeting	28,844	52,903	35,059		part-time		\$8.00/hr.
Clay	n/a	n/a	20,044	51,790	39,975		part-une		24,219
Cleveland	\$4,248	\$2,706	40,836	68,878	58,044	1	24,414	38,088	24,219
Columbus	n/a	n/a	33,106	67,215	47,019	1 2	18,667	37,157	19,845
Craven	\$70 per meeting	\$70 per meeting	37,568	75,895	53,410	2	23,507	47,492	28,262
Cumberland	\$5,033	n/a	55,639	93,640	89,362	1 1	35,348	59,490	36,054
Currituck	\$75 per meeting	\$25 per meeting	41,644	57,661	46,721	1 1	29,142	40,154	31,463
Dare	n/a	n/a	47,412	75,859	75,859	1	28,013	44,821	37,785
Davidson	n/a	n/a	42,784	64,177	60,954	1	31,973	48,044	31,973
Davie	\$360	\$360	36,601	56,761	38,431	1	23,591	36,588	25,950
Duplin	n/a	n/a	39037	69,320	44,840	1	23327	41,425	25,250
Durham	\$100 per election day + \$50 per meeting	\$100 per election day + \$40 per meeting	62,791	108,096	vacant		n/a	11,71=0	
Edgecombe	\$40 per meeting	\$40 per meeting	34,053	59,012	43,878	3	23,048	39,941	24,390
Forsyth	n/a	n/a	66,105	107,420	89,544	104	22,041	35,816	24,333
Franklin	\$25 per meeting	\$25 per meeting	39,727	56,753	45,418	1	31,577	45,110	40,011
Gaston	\$3,600	\$2,400	49,180	76,239	62,702	2	24,768	38,395	28,638
Gates	\$25 per meeting	\$25 per meeting	28,510	36,929	28,795		n/a		
Graham	<u> </u>								
Granville	\$3,000	\$1,500	34,686	61,186	57,331	1	29,963	52,854	32,331
Greene	\$25 per meeting	\$25 per meeting	32,265	45,003	45,003		n/a		
Guilford	no data	no data	70,606	120,030	93,772	6	33,963	57,737	34,963
Halifax	\$50 per election day + \$25 per meeting	\$50 per election day + \$25 per meeting	34,393	55,832	35,258	1	21,991	35,699	35,699
Harnett	\$2,400	\$1,800	43,662	67,676	59,410	1	31,177	48,324	37,832
Haywood	\$25 per meeting	\$25 per meeting	32,866	61,437	57,924	2	26,133	39,198	27,532
Henderson	\$40 per meeting	\$40 per meeting	45,630	70,727	60,531	1	24,356	37,791	27,027
Hertford	\$50 per meeting	\$50 per meeting	27,105	42,012	34,512		n/a		
Hoke	\$50 per meeting	\$50 per meeting	39,096	55,241	50,046	1	22,858	32,298	23,430
Hyde									
redell	no data	no data	46,673	72,391	54,744	1	23,773	36,873	30,204
Jackson									
Johnston	\$3,600	n/a	44,590	75,692	53,050	1	26,294	38,812	26,294
Jones	\$25 per meeting	\$25 per meeting	37,630	47,446	39,461		n/a		
_ee	\$2,400	\$1,800	45,447	63,626	45,756	1 1	30,320	42,448	30,887
_enoir	\$3,919	\$2,953	37,814	66,728	43,853	3	20,814	36,728	24,321
incoln	\$2,800	\$2,400	55,627	84,863	57,026	1 1	33,947	51,789	41,412
McDowell	\$50 per meeting	\$50 per meeting	36,738	53,995	40,566	1 1	22,344	32,848	24,990
Macon	\$40 per meeting	\$40 per meeting	28,256	42,383	41,362		n/a		
Madison	\$2,400	\$2,400			36,500	1			36,317
Martin	\$60 per meeting	\$40 per meeting	28,478	45,526	32,218	- - - - - - - - - - 	n/a		10000
Mecklenburg	\$7,535	\$5,112	73,946	133,266	103,908 4	13	33,387	56,848	43,303
Mitchell	\$2,450	\$2,400	33,658	48,083	33,563	1	part-time		\$11.27/hr.
Montgomery									
Moore	\$2,400	\$1,800	40,959	64,306	61,768	1	30,565	47,987	38,572
Nash	\$3,000 + \$50 per meeting	\$50 per meeting	42,690	68,304	50,330	2	26,269	42,030	28,372

anuary 1, 2012									
	Board of Elections		Elections	Director		Election	s Specialist		
County	Chair	Member	Min.	Max.	Actual	No.	Min.	Max.	Actual
ew Hanover	\$4,020	\$2,500	\$48,942	\$75,109	\$60,000	2	\$29,224	\$44,866	\$31,500
lorthampton	\$30 per meeting	\$30 per meeting	30,820	54,385	34,019		n/a		
Onslow	\$25 per meeting	\$25 per meeting	38,978	62,364	50,179	3	23,409	37,454	26,893
Drange	\$0	\$0			78,222	3	31,693	50,665	43,806
Pamlico	\$9.30 per hour	\$9.00 per hour	31,428	55,814	35,277		n/a	,	1,,,,,,,
Pasquotank	\$25 per meeting	\$25 per meeting	35.025	49.036	42.784	1	26,163	36.628	29.904
Pender	\$35 per meeting + \$140 election day +	\$35 per meeting + \$140 election day +	46,749	74,798	46,749	1 1	33,223	53,157	33,555
	\$75 canvass day	\$75 canvass day							
erquimans	\$35 per meeting	\$35 per meeting	27,724	41,986	32,897		n/a		
'erson	\$40 per meeting	\$40 per meeting	37.979	58.867	45,036	1 1	32.340	50.127	33.957
Pitt	\$1,200 + \$50 per meeting	\$1,200 + \$50 per meeting	58,021	91,703	62,273		n/a		
Polk	\$35 per meeting + \$135 election day	\$35 per meeting	30,925	50,674	44,789		24,231	39,705	26,094
Randolph	\$2,100	\$1,200	43,347	66,976	47,736	3	23,858	39,437	27,331
tichmond	\$2,304	\$1,608	34,974	50,913	40,074	+ 1	27,678	40,276	28,184
lobeson	\$3,900	\$2,100	44,348	54,990	47,895	3	24,541	30,431	28,795
lockingham	\$3,300	\$2,400	43,947	65,921	56,597	+ "	n/a	50,701	20,700
lowan	\$1,846	\$1,404	48,381	76,801	50,819	2	24,305	42,571	27,906
Rutherford	\$1,050 + \$50 per meeting + \$480 travel	\$1,050 + \$50 per meeting + \$480 travel	55,063	61,576	55,063	2	25,175	37,463	25,175
Sampson	φ1,000 · φ30 per meeting · φ400 traver	\$1,000 F \$50 per meeting F \$400 traver	33,003	01,370	33,003	- -	25,175	37,403	25,175
cotland	\$1,500 + \$25 per meeting	\$1,200 + \$25 per meeting	38,280	54,906	40,224	- 	24,420	34,500	25,656
tanly	\$30 per meeting (less than 4 hrs),	\$30 per meeting (less than 4 hrs),	33,351	53,026	46,956	2	25,803	38,704	30,460
olariiy	\$60 (more than 4 hrs)	\$60 (more than 4 hrs)	33,331	55,026	40,930		25,003	30,704	30,400
tokoo	\$100 election/canvas - \$35 other meeting	\$100 election/canvas - \$35 other meeting	38,515	62,716	41,707		24.056	39,172	29,063
tokes	\$50 canvass day + \$35 per meeting	\$125 election day + \$60 per seminar	35,532	59,520	45,216		24,056 28,728	47,328	34,776
urry wain	\$50 per meeting		30,707	45,252	38,844		20,663	30,451	23,538
		\$50 per meeting	48,339			1 1		43,816	35,464
ransylvania	\$26.52 per hour	\$22.11 per hour	48,339	72,508	60,000	3	29,211	43,816	35,464
yrrell	\$50 per meeting	\$50 per meeting	50.450	70.000	\$12.98/hr		n/a	50.404	00.500
nion	\$3,000	\$2,400	52,459	78,688	61,500	/	25,745	50,434	32,586
ance	\$3,000	\$1,700	33,852	54,168	42,780	1 1	24,876	39,804	29,640
Vake	\$25 per meeting	\$25 per meeting	64,750	110,250	108,069	12	28,900	49,000	36,102
Varren	\$25 per meeting	\$25 per meeting	33,597	53,913	45,000	1 1	22,739	36,487	30,000
Vashington	\$40 per meeting	\$40 per meeting	27,804	33,036	29,952		n/a		
Vatauga	\$4,200 + \$600 travel + \$3,600 meet. fee	\$2,400 + \$300 travel + \$2,400 meet. fee	38,135	59,109	56,696	2	28,023	43,535	28,959
Vayne	\$4,643	no data	47,456	74,015	49,858	2	26,425	41,214	27,795
Vilkes	\$2,400	\$1,200	31,131	59,763	41,481	2	18,154	34,837	28,544
Vilson	\$2,820	\$2,172	43,416	73,392	55,404	2	29,844	50,460	30,594
adkin	\$55 per meeting	\$55 per meeting	33,960	50,940	36,463		n/a		
ancey	\$35 per meeting	\$35 per meeting	30,135	45,656	34,198	1	23,614	35,302	23,614
. Car available									
. \$3,600 travel allowa	nce								
. जुड,७०० traver allowa									
. \$4,200 travel allowa									
. \$4,200 travel allowa . \$740 Travel	IICE								

	Clark to the Deard				Clark to the Deard		
	Clerk to the Board	N	A -4	0	Clerk to the Board		
ounty	Min.	Max.	Actual	County	Min.	Max.	Actual
lamance	\$32,037	\$51,261	\$42,000	Johnston	\$46,599	\$79,101	\$49,609
lexander	27,871	38,421	38,421	Jones	assistant to county manager	55.500	
lleghany	assistant to county manager	40.000	40.000	Lee	39,712	55,596	52,028
nson	33,193	48,999	48,668	Lenoir			vacant
she	assistant to county manager			Lincoln	44,656	69,651	49,189
very	31,448	43,854	32,077	McDowell	part-time		\$18.56/hr
eaufort	assistant to county manager			Macon	county manager/HR director		
ertie	33,217	49,034	40,560	Madison	contract attorney		
laden	assistant to county manager			Martin	31,098	49,711	36,951
runswick	44,915	71,863	66,784	Mecklenburg	55,361	93,404	75,565
uncombe			101,476	Mitchell	human resources director		
urke	36,016	55,824	36,026	Montgomery			
abarrus	45,520	70,272	50,678	Moore	35,000	54,950	40,000
aldwell	35,777	59,629	48,207	Nash	assistant county manager		
amden		i		New Hanover			72,324
arteret	51,401	82,242	62,426	Northampton	assistant to county manager		
aswell		,	·	Onslow	county manager		
atawba	46,087	71,513	50,267	Orange	66,477	106,271	84,898
natham	35,780	52,864	54,762	Pamlico	27,148	48,209	33,092
herokee	county attorney	,	- / -	Pasquotank	32,493	45,491	46,800
howan	30,285	54,384	31,801	Pender	county manager	10,101	1.0,000
ay	county manager	0 1,00 1		Perquimans	28,972	43,875	32,741
eveland	35,484	55,380	45,942	Person	41,157	63,793	45,806
olumbus	28,618	58,030	49,374	Pitt	45,897	72,539	48,098
raven	43,237	87,359	77,718	Polk	assistant to county manager	72,339	40,090
umberland	44,353	74,648	61,924	Randolph			
urrituck	49,169	68,199	60,287	Richmond	assistant to county manager		
					assistant to county manager	51,212	E4 040
are	41,074 40,775	65,718 61,163	57,644 49,650	Robeson	41,300 no data	31,212	51,212
avidson				Rockingham		57.400	45.400
avie	33,198	51,484	48,870	Rowan	36,016	57,182	45,163
uplin	county manager			Rutherford	39,372	58,593	49,853
urham			80,313	Sampson			
dgecombe	human resources director			Scotland	assistant to county manager		
orsyth	55,236	89,759	60,840	Stanly	29,530	44,295	30,518
anklin	33,061	47,230	45,397	Stokes	41,659	67,835	48,363
aston	45,920	71,189	77,560	Surry	31,320	51,864	45,216
ates	secretary to county manager			Swain	24,641	36,313	23,548
raham				Transylvania	32,718	49,067	34,121
raham	assistant to county manager			Tyrrell			30,693
reene	no data			Únion			74,000
uilford	55322	94,047	74,249	Vance	33,852	54,168	51,168
alifax	assistant to county manager	,	·	Wake			91,476
arnett	40,137	62,212	47,009	Warren	35,277	56,610	42,128
aywood	county manager	,- :-		Washington	33,408	48,348	39,672
enderson	32,078	49,686	45,006	Watauga	38,135	59,109	40,710
ertford	28,460	44,113	42,000	Wayne	39,042	60,892	60,892
oke	43,103	60,904	56,555	Wilkes	40,276	62,428	44,850
/de	10,100	00,004	00,000	Wilson	assistant county manager	02,720	177,000
edell	48,820	75,720	68,190	Yadkin	30,914	46,371	33,470
ckson	70,020	10,120	00,190		part-time	40,371	
CNSUII				Yancey	part-une		5,000
Alea es -!							
	o county manager tive assistant to county manager						
Alea administra					T. Control of the Con		



				0405 404			ADODESOL W/L MODDOTANA
reene uilford		\$145,000		\$135,124	normal	acdef	ABCDEFGHIKLMOPRSTVW ABCDEFGHILMNOTV
ullioru	donuty E positions	87,788			ļ		ABCDEFGHILMNOTV
alifax	deputy5 positions	96,441			 		ABCDEFGIJKLMOPQRSTVW
larnett		90,441	\$7,200	45.874	normal	acde	A
laywood			42,000	474,269	_	1.6.courthous acdef	ABCDEFGHIJKLMOSTVW
lenderson		110,000	42,000	474,209	higher	1,0,courtiloustacuei	ABCDEFGHIJKLMOTVW
icilacisori	assistant	84,008					ABODEI GITISIKEWOTVW
lertford	assistant	04,000	no data	\$175/hr		no dat	a ABCDEFHIMOPRSTVW
loke			4,000	64,954	normal	acdf	X
lyde			7,000	04,934	Homai	acui	^
edell			1,400	68,319	normal	abcde	X
ackson			1,400	00,515	Homai	abcue	^
ohnston	assistant	40,306	107,948 1	0	normal	acde	ABCDFGIJLMNOPQRSTUVW
ones	assistant	70,000	107,340	54,469	Homai	acue	X
ee		96,411		34,403			ABCDEFGHIJKPTVW
5 6	assistant	90,424		-			ABCDEFGHIJKPTVWX
		90,424					ABCDEFGHILMOSUVW
enoir incoln	no data			100.046	normal	andof	ABCDEFGHIJKLMOPTVW
IcDowell			16,287	109,946 154	normal	acdef	ABCDEFIJKLMOPTVW
lacon	no doto		10,201	154	lower	be	ABCDEFIJKLIVIOPSTUVVV
ladison	no data		12,000	40,685	higher	1 acdef	ABCDEFGHIJKLMUVW
ladison Martin			7,200	13,707		bcdef	
lecklenburg	no doto		7,200	13,707	normal	bcdei	X
litchell	no data			22,135	normal		ABCDEFHIKNT
lontgomery				22,133	normal		ABCDEFFIRM
loore		95,796			normal		ABCDEFGHJKLMOPRTVW
10016	asst.—2 positions	85,795			Homai		ABCDEFGHJKLMOPRTVW
ash	asst.—2 positions	05,795	18,000	\$60-\$150/hr.	normal	acde	ABCDEFGHIJLMQTVW
ew Hanover		138,911	10,000	φου-φ 150/111.	Homai	acue	X
ew nanovei	asst.—2 positions	100.043			ļ		^
orthampton	asst.—2 positions	100,043	6,000	10,751	normal		ABCDEFGHIKMOPRSTUVW
nslow		138,108	0,000	10,731	Illorrial	a	ABCDEFGHIKMOPKSTOVW
		115,000					
range	2 positions - \$74,085	115,000					X
amlico	2 positions - \$74,065		no data	no data	 	acde	ABCEGIKLMRV
asquotank		85.079	110 data	110 uata		acue	ABCDEFHIJKLMORUVW
ender		00,079	48,000	no data	normal	ac	ABCDEFGHIJKLMPTVW
erquimans			+0,000	18,988	normal	acdef	ABCDEFHIKLMOPRSTUVW
erson				\$150/hr.	normal	acuei	X
itt		128.744		Ψ130/111.	Homai		ABCDEFGHILMOSTVW
itt	1 assistant	84,426		-			ADODE! OF ILLWOOT VVV
olk	1 4331314111	U-1,720	18,000	16,605	normal	acde	ABCDEFIJKMNOSTUVW
andolph			15,417	5,757	lower	acue	VPCPEL INVANIACE LOAM
ichmond			6,000	22,699	normal	acdef	X
obeson		175,728	0,000	226,160	Homai	acdef	ABCDEFGHIKLMOPRSTUVW
ockingham		112,000		220,100	<u> </u>	acuei	X
	1 assistant	80,550			-		/^
lowan	1 doorstarit	00,000	15,996	111,683	normal	acdef	ABCDEFGHIJKLMOQTVW
lutherford			8,000	82,558	Homai	acdef	ABCDEFIJKLMSTVW
Sampson			0,000	52,000	1	acuei	ADODEL IOINEIVIO I V VV

Castland			no doto	no doto			_	ABCDEFHIJKLMOPSTUVW
Scotland Stanly		\$80,000	no data	no data	-		а	ABCDEFGIJLMOPQSTV
Starily	1 assistant	38,239			 	ļ	 	ABCDEFGHIJLMOPQSTV
Stokes	i assisiani	36,239	\$60,000		-		bcdef	ABCDEFGHIKLMOPSTVW
Surry			4,800	\$140,963	higher	1	acdef	ABCDEFGHIKLMOPSTUVW
Swain			4,000	53,400	normal	I	acuei	ABCDEFGIKLMO
Transylvania			6,000	19,594	normal		acdef	ABCDEFGIJKLMOSTVW
Tyrrell			0,000	35,742	normal		acdef	ABCDEFHIKLMPRTVW
Union			-	\$85_\$250/hr	normal		bcef	ABCDEFGIJKLMPRTVW
Official			-	Ψ00 Ψ200/111	Tiorina		DCCI	ABOBEI GIOREIWI ICT VVV
				 	 		 	+
Vance		_	6,000	51,015	normal		acdef	ABCDEFHIJLMOSTUVW
Wake		160,380	10,000	3.,5.0				ABCDFGHJKLMNOVW
	asst.—9 positions	82,173		+	 	 	+	
Warren		1- /	4,800	76,475	normal	†	ace	ACDEFGHIJKLMOPSTUVW
Washington		assistant city manager						ABCDEFIKLMOPQRTVW
Watauga				no data	normal		acdef	ABDEFHIKLMSTVW
Wayne		98,675			<u> </u>			X
Wilkes				208,391	normal		<u> </u>	X
Wilson			no data	no data			acdef	ABCDEFGIJKLMORUVW
Yadkin	n/a			72,821	normal			X
Yancey			12,000	47,941			С	ABCDEFKLMPTUVW
Codes for Departme	ents Served by County Atto	rney						
A. Board of Commis								
B. General Adminis	tration							
C. Tax Supervisor								
D. Tax Collector								
E. Sheriff								
F. Register of Deed	S							
G. Public Health								
H. Social Services								
Board of Election	IS							
J. Public Library								
K. Recreation					-		-	
L. Planning								
M. Inspections N. Mental Health							-	
O. Emergency Med	ical Carriaga				-		-	
P. Public Works	Tal Services							
Q. Airport Authority								
R. Water System					+		+	
S. Economic Develo	nnment			+	+	+	+	
T. Veterans' Service	opiniont			-	+		-	<u> </u>
U. Agricultural Exte	rsion				-		-	
V. Animal Control	1101011				1			+
W. Landfill				+	+	 	+	
X. All departments			-	+	+		+	
7. 7. Gopartinonto				+	+	 	+	
			-	+	+	 	+	
					<u> </u>	<u> </u>		

Codes for Reason if Higher 1. unusual titigation or complex business transaction 2. substantial increase in salary or retainer 3. revaluation year 4. unusual number of tax foreclosures 5. additional services requested by board of commissioners 6. payments to more than one attorney 7. also serves as county manager 8. qualified candidate Codes for Services Covered by Retainer a. attendance at all regular and special meetings of the board of commissioners b. attendance at commissioners' meeting only on request c. available for routine consultation with board of commissioners and county department heads d. drafting ordinances and resolutions for commissioners e. preparation of legal advertisements [5]						
1. unusual litigation or complex business transaction 2. substantial increase in salary or retainer 3. revaluation year 4. unusual number of tax foreclosures 5. additional services requested by board of commissioners 6. payments to more than one attorney 7. also serves as county manager 8. qualified candidate Codes for Services Covered by Retainer a. attendance at all regular and special meetings of the board of commissioners b. attendance at commissioners' meeting only on request c. available for routine consultation with board of commissioners and county department heads d. drafting ordinances and resolutions for commissioners e. preparation of routine legal documents (deeds, simple contracts, etc.)						
1. unusual litigation or complex business transaction 2. substantial increase in salary or retainer 3. revaluation year 4. unusual number of tax foreclosures 5. additional services requested by board of commissioners 6. payments to more than one attorney 7. also serves as county manager 8. qualified candidate Codes for Services Covered by Retainer a. attendance at all regular and special meetings of the board of commissioners b. attendance at commissioners' meeting only on request c. available for routine consultation with board of commissioners and county department heads d. drafting ordinances and resolutions for commissioners e. preparation of routine legal documents (deeds, simple contracts, etc.)						
1. unusual litigation or complex business transaction 2. substantial increase in salary or retainer 3. revaluation year 4. unusual number of tax foreclosures 5. additional services requested by board of commissioners 6. payments to more than one attorney 7. also serves as county manager 8. qualified candidate Codes for Services Covered by Retainer a. attendance at all regular and special meetings of the board of commissioners b. attendance at commissioners' meeting only on request c. available for routine consultation with board of commissioners and county department heads d. drafting ordinances and resolutions for commissioners e. preparation of routine legal documents (deeds, simple contracts, etc.)						
1. unusual litigation or complex business transaction 2. substantial increase in salary or retainer 3. revaluation year 4. unusual number of tax foreclosures 5. additional services requested by board of commissioners 6. payments to more than one attorney 7. also serves as county manager 8. qualified candidate Codes for Services Covered by Retainer a. attendance at all regular and special meetings of the board of commissioners b. attendance at commissioners' meeting only on request c. available for routine consultation with board of commissioners and county department heads d. drafting ordinances and resolutions for commissioners e. preparation of routine legal documents (deeds, simple contracts, etc.)						
1. unusual litigation or complex business transaction 2. substantial increase in salary or retainer 3. revaluation year 4. unusual number of tax foreclosures 5. additional services requested by board of commissioners 6. payments to more than one attorney 7. also serves as county manager 8. qualified candidate Codes for Services Covered by Retainer a. attendance at all regular and special meetings of the board of commissioners b. attendance at commissioners' meeting only on request c. available for routine consultation with board of commissioners and county department heads d. drafting ordinances and resolutions for commissioners e. preparation of routine legal documents (deeds, simple contracts, etc.)						
2. substantial increase in salary or retainer 3. revaluation year 4. unusual number of tax foreclosures 5. additional services requested by board of commissioners 6. payments to more than one attorney 7. also serves as county manager 8. qualified candidate Codes for Services Covered by Retainer a. attendance at all regular and special meetings of the board of commissioners b. attendance at commissioners' meeting only on request c. available for routine consultation with board of commissioners and county department heads d. drafting ordinances and resolutions for commissioners e. preparation of routine legal documents (deeds, simple contracts, etc.)						
3. revaluation year 4. unusual number of tax foreclosures 5. additional services requested by board of commissioners 6. payments to more than one attorney 7. also serves as county manager 8. qualified candidate Codes for Services Covered by Retainer a. attendance at all regular and special meetings of the board of commissioners b. attendance at commissioners' meeting only on request c. available for routine consultation with board of commissioners and county department heads d. drafting ordinances and resolutions for commissioners e. preparation of routine legal documents (deeds, simple contracts, etc.)		tion				
4. unusual number of tax foreclosures 5. additional services requested by board of commissioners 6. payments to more than one attorney 7. also serves as county manager 8. qualified candidate Codes for Services Covered by Retainer a. attendance at all regular and special meetings of the board of commissioners b. attendance at commissioners' meeting only on request c. available for routine consultation with board of commissioners and county department heads d. drafting ordinances and resolutions for commissioners e. preparation of routine legal documents (deeds, simple contracts, etc.)	substantial increase in salary or retainer					
5. additional services requested by board of commissioners 6. payments to more than one attorney 7. also serves as county manager 8. qualified candidate Codes for Services Covered by Retainer a. attendance at all regular and special meetings of the board of commissioners b. attendance at commissioners' meeting only on request c. available for routine consultation with board of commissioners and county department heads d. drafting ordinances and resolutions for commissioners e. preparation of routine legal documents (deeds, simple contracts, etc.)						
6. payments to more than one attorney 7. also serves as county manager 8. qualified candidate Codes for Services Covered by Retainer a. attendance at all regular and special meetings of the board of commissioners b. attendance at commissioners' meeting only on request c. available for routine consultation with board of commissioners and county department heads d. drafting ordinances and resolutions for commissioners e. preparation of routine legal documents (deeds, simple contracts, etc.)						
7. also serves as county manager 8. qualified candidate Codes for Services Covered by Retainer a. attendance at all regular and special meetings of the board of commissioners b. attendance at commissioners' meeting only on request c. available for routine consultation with board of commissioners and county department heads d. drafting ordinances and resolutions for commissioners e. preparation of routine legal documents (deeds, simple contracts, etc.)		missioners				
8. qualified candidate Codes for Services Covered by Retainer a. attendance at all regular and special meetings of the board of commissioners b. attendance at commissioners' meeting only on request c. available for routine consultation with board of commissioners and county department heads d. drafting ordinances and resolutions for commissioners e. preparation of routine legal documents (deeds, simple contracts, etc.)						
Codes for Services Covered by Retainer a. attendance at all regular and special meetings of the board of commissioners b. attendance at commissioners' meeting only on request c. available for routine consultation with board of commissioners and county department heads d. drafting ordinances and resolutions for commissioners e. preparation of routine legal documents (deeds, simple contracts, etc.)						
a. attendance at all regular and special meetings of the board of commissioners b. attendance at commissioners' meeting only on request c. available for routine consultation with board of commissioners and county department heads d. drafting ordinances and resolutions for commissioners e. preparation of routine legal documents (deeds, simple contracts, etc.)	qualified candidate					
a. attendance at all regular and special meetings of the board of commissioners b. attendance at commissioners' meeting only on request c. available for routine consultation with board of commissioners and county department heads d. drafting ordinances and resolutions for commissioners e. preparation of routine legal documents (deeds, simple contracts, etc.)				 	 	
a. attendance at all regular and special meetings of the board of commissioners b. attendance at commissioners' meeting only on request c. available for routine consultation with board of commissioners and county department heads d. drafting ordinances and resolutions for commissioners e. preparation of routine legal documents (deeds, simple contracts, etc.)						
b. attendance at commissioners' meeting only on request c. available for routine consultation with board of commissioners and county department heads d. drafting ordinances and resolutions for commissioners e. preparation of routine legal documents (deeds, simple contracts, etc.)	Codes for Services Covered by Retainer					
c. available for routine consultation with board of commissioners and county department heads d. drafting ordinances and resolutions for commissioners e. preparation of routine legal documents (deeds, simple contracts, etc.)	a. attendance at all regular and special meetings	of the board of commissioners				
d. drafting ordinances and resolutions for commissioners e. preparation of routine legal documents (deeds, simple contracts, etc.)	b. attendance at commissioners' meeting only on	request				
e. preparation of routine legal documents (deeds, simple contracts, etc.)			nent heads			
f. preparation of legal advertisements		, simple contracts, etc.)				
	f. preparation of legal advertisements					



Randolph	assistant county manager			\$37,690	\$54,907	\$42,349	1	\$43,347	\$66,976	\$47,736	4	\$28,600	\$43,347	\$33,098	1	\$34,341	\$52,603	\$43,347
Richmond	\$50,913	\$74,077	\$67,445	n/a			1	44,228	64,348	59,957	7	24,039	46,348	25,179		n/a		
Robeson	73,296	90,887	97,955	n/a				n/a			3	33,682	41,766	40,868	1	38,196	45,545	45,545
Rockingham	assistant county manager			33,783	50,675	41,634		n/a				n/a			1	29,557	44,336	29,557
Rowan	75,311	119,555	104,187	43,848	69,606	46,967	3	41,742	80,673	51,921	4	26,818	42,571	30,616	4	29,590	46,967	35,485
Rutherford			vacant	n/a			1	35,648	53,047	37,001		n/a			2	27,806	41,894	33,919
Sampson																		
Scotland	county manager			38,280	54,096	37,116	2	40,044	67,728	45,606	4	25,536	39,480	28,329	1	25,536	36,480	28,329
Stanly	60,641	90,961	63,668	n/a			1	38,677	58,017	40,619	3	26,989	40,484	31,460		n/a		
Stokes	45,057	73,368	56,644	32,923	53,610	43,070	1	24,056	39,172	27,378	1	24,056	39,172	27,378	1	26,020	42,369	30,815
Surry	55,596	94,872	88,440 ⁸	30,012	49,572	34,020		n/a			1	32,616	54,300	36,276	1	32,616	54,300	36,276
Swain	33,533	49,416	37,802	n/a				n/a			2	20,663	30,451	23,457	1	36,619	53,963	52,530
Transylvania	64,771	97,156	77,912	29,211	43,816	29,815		n/a			1	26,500	39,741	30,576	1	29,211	43,816	33,969
Tyrrell	county manager			n/a				n/a						20,709		n/a		
Union	93,246	139,870	vacant	50,174	75,260	50,174	3	36,413	63,033	43,307	15	29,409	57,620	37,545	1	35,165	52,747	40,000
Vance	57,408	91,860	74,244	n/a				n/a			1	24,876	39,804	26,124	1	31,008	49,608	44,760
Wake	79,400	135,100	102,802	64,750	110,250	99,307	9	37,000	63,000	48,533	26	25,500	43,100	35,938	1	32,750	55,750	38,542
Warren	54,724	87,816	77,079	n/a				n/a			3	23,876	38,314	26,519	1	26,324	42,241	36,860
Washington*	54,264	78,624	68,000	n/a				n/a			1	\$13.31/hr.	\$19.25/hr.	\$13.63/hr.		n/a		
Watauga	67,585	104,756	72,100	n/a				n/a			3	29,285	51,798	30,733	1	33,419	51,798	48,258
Wayne	81,165	126,590	91,831	45,196	70,490	47,484	2	43,044	67,133	44,671		n/a				n/a		
Wilkes	44,612	85,639	65,025	26,014	47,920	33,691		n/a			2	25,888	49,053	31,300	1	35,702	55,338	32,056
Wilson	57,480	97,200	79,620	n/a				n/a			1	28,488	48,132	34,500	1	41,436	70,008	43,898
Yadkin	56,835	85,253	58,502 5,8	n/a			1	37,285	55,928	41,166	1	25,643	38,465	32,167		n/a		
Yancey	31,645	47,368	42,000	n/a				n/a			1	19,427	27,043	21,450		part-time		21,138
1. Also assistar	nt county manager																	
2. Also serves a	as purchasing agent																	
3. Also serves a	as budget director																	
4. Also serves a	as purchasing director		1										1					
	as human resources director																	
6. Also facility r	nanager																	
7. Also serves a	as MIS director																	
8. Also serves a	as assistant county manager							1					1	1				
			1	†		1		1	1				1	1				1
* The salary dat	a for the Washington County Fir	nance Director	(minimum, ma	ximum, and actual) was co	orrected on Februa	ry 28, 2012.			1					1				
	/									-								

January 1, 2012		1		1 1			1	i	1 1		1		1
, .,		ources Direc	tor	Human Resources Anal	lyst				Human Resources	Tec	hnician		
County	Min.	Max.	Actual	Title	No	. Min.	Max.	Avg.	Title	No.	Min.	Max.	Avg.
Namance	\$54,332	\$86,932	\$73,500	analyst II	1	\$36,561	\$58,498	\$43,056	specialist	1	\$33,480	\$53,568	\$49,488
lexander	58,461	80,590	71,230		\top	n/a					n/a		
lleghany	finance direc	tor			†	n/a					n/a		
Anson	n/a	1			\top	n/a				1	n/a		
Ashe	n/a				+	n/a				 	n/a		
Avery	n/a			+	+	n/a				+	n/a		
Beaufort		inty manager		 	+	n/a			technician II	1	37,253	52,154	37,253
Bertie	n/a	T		 	+	n/a			HR officer	1	44,602	65,840	44,602
Bladen	42,184	53,434	vacant	admin. asst. II	1	30,915	39,160	39,849	Till College		n/a		
Brunswick	62,832	100,532	81,681	analyst	1	39,540	63,263	43,093	technician II	1	37,748	60,397	53,322
TUTIONION	02,002	100,332	01,001	analyst	+'	00,040	05,205		representative	1	32,373	51,797	36,118
luncombo	97,772	149,527	134,974	analyst II	1	42,396	64 919	54,085		1	35,557	54,371	46,189
Buncombe	91,112	149,527	134,974	analyst II	+	42,390	64,818	34,065	technician II	<u> </u>			
		00.000	04.500		4-	00.000			technician I	3	31,127	47,601	40,730
urke	58,669	90,939	64,500	specialist	1	32,666	50,633	32,668	technician	2	28,219	43,740	30,253
abarrus	74,148	114,456	114,456	analyst	2	43,337	66,916	61,744	technician	1	33,949	52,425	49,941
Caldwell	50,878	84,798	72,000			n/a			admin. asst.	2	26,290	43,817	29,782
amden										Ļ			
Carteret	59,302	94,883	75,351		1	n/a			assistant	1	30,691	49,106	32,988
Caswell													
atawba	71,512	110,952	88,170	mgmt analyst	1	46,087	71,513	48,740	specialist	3	34,402	53,352	38,620
				HR analyst	1	41,804	64,864	48,093					
Chatham	50,436	74,384	61,196	HR analyst	1	41,420	61,196	45,000			n/a		
				benefits manager	1	32,453	47,948	37,108					
herokee	41,952	69,342	55,648		1	n/a				· · · · · ·	n/a		
howan	36,814	66,107	57,106	<u> </u>	+	n/a				 	n/a		
Clay	n/a	100,100		 	+-	n/a			 		n/a		
Cleveland	56,694	88,494	65,238	analyst benefits/payroll	1	37,194	58,044	39,906	sr. technician	2	33,882	52,860	39,951
710 V OIGITIG	00,001	100,101	00,200	analyst soments/payron	+	07,101	00,011		part-time asst.	1	20,106	31,362	21,072
Columbus	42,236	85,896	63,057	 	+	n/a			admin asst	1	22,527	43,052	25,496
Craven	69,105	139,610	98,249	asst director	1	49,769	100,551	62,918	technician II	1	31,140	62,918	32,636
	50,808		83,051				78,081	68,093		2		59,490	39,680
Cumberland	50,606	85,510	03,031	analyst II	2	46,394			technician II		35,348	59,490	39,000
· · · · · · · · · · · · · · · · · · ·	54.440	75 404	50.744	analyst I	2	40,524	68,202	51,054		-	04.500	47.057	05.000
Currituck	54,143	75,161	59,744		┼	n/a			assistant	1	34,500	47,657	35,828
)are	63,175	101,080	66,667	 	 	n/a			specialist	3	29,385	47,017	43,686
avidson	57,322	85,983	80,798	analyst II	1	38,884	58,327	46,340	technician III	1	35,221	52,831	37,369
									technician II	1	31,973	48,044	32,627
									technician I	1	29,075	43,613	31,000
)avie	n/a					n/a					n/a		
Ouplin	n/a			HR supervisor	1	37,520	66,631	44,840	HR clerk	1	27,331	48,537	27,331
Ourham	76,502	131,706	vacant	sr. analyst	3	49,052	84,444	58,171	technician	3	33,043	56,885	36,272
				analyst	3	40,261	69,307	46,295					
dgecombe	45,637	79,081	50,704		T	n/a					n/a		
orsyth	87,349	141,942	105,185	senior consultant	6	46,404	75,407	51,122	technician	7	29,990	48,733	37,068
		1		consultant	1	38,404	62,407	44,803		T			
ranklin	45,595	65,136	55,278	 	+	n/a	1 / / / / / / / / / / / / / / / / / / /		technician I	1	28,806	41,155	29,526
Gaston	69,301	107,431	97,017	analyst I	1	34,901	54,111	49,738	technician	1	28,409	44,043	37,643
	100,001	1.0.,101			┼	1 .,,,,,,		1.0,1.00		1	28,409	44,043	37,643
Sates	n/a	+		+-+	+	n/a			DOTIONS SPECIALISE	+	n/a	11,040	01,040
iraham	II/G	+		 	+	11/4			+	+	11/4		
iranville	44,270	78,094	60,612	 	+-	n/a			+		n/a		
		7 0,094	00,012	++	+	n/a				 	n/a		
Greene	n/a	-		 	-	n/a	04.044	40.004		4	n/a	00.000	40.000
Guilford	n/a			analyst	2	47,789	81,241	46,001	specialist	4	35,661	60,623	42,030
				HRMS analyst	1	50,178	85,030	56,370	officer	4	43,346	73,688	46,651
				Pos Mgt/ER	3	55,322	94,047	66,714			ļ		
lalifax	51,182	83,085	58,676	sr. analyst	2	34,393	55,832	41,700			n/a		
				analyst	2	28,194	45,768	33,500					
larnett	63,779	98,857	67,751	development specialist	1	35,374	54,830	36,716	technician trainee	1	27,477	42,589	27,048
laywood	48,842	73,263	68,695	benefits spec. II	1	34,345	51,518	41,974			n/a		

January 1, 2012	1	1			- 1		1						
······································	Human Re	sources Direc	ctor	Human Resources Ana	lyst				Human Resources	s Tec	hnician		
County	Min.	Max.	Actual	Title	No	. Min.	Max.	Avg.	Title	No.	Min.	Max.	Avg.
lenderson	\$60,060	\$93,054	\$80,460	analyst	1	\$42,179	\$65,384	\$62,361	specialist	1	\$32,078	\$49,686	\$49,472
lertford	53,666	83,182	75,000			n/a					n/a		
loke	45,258	63,949	55,143	HR acct tech	1	22,858	32,298	23,430	technician	1	22,858	32,298	23,430
lyde													
redell	61,130	94,813	72,067	analyst	1	40,782	63,253	44,613	specialist	1	34,068	52,839	50,520
lackson													
Johnston	66,269	112,485	85,999	sr. analyst	1	50,888	86,376	72,031	technician	1	32,767	48,366	33,222
				analyst	0	48,696	82,659				1		
				generalist	1	44,590	75,692	61,205					
lones	assistant to	county manage	ger	1 1	\top	n/a					n/a		
-ee	62,265	87,170	69,563	analyst	1	39,712	55,596	40,167	assistant	1	31,715	44,401	31,715
_enoir	54,602	96,351	48,176	analyst	1	37,814	66,728	\$27.40/hr	technician III	1	31,468	55,529	39,299
	10.7,000	100,000	,	+ + + + + + + + + + + + + + + + + + + +	+	101,011		7=1110	technician II	1	28,707	50,657	38,608
incoln	61,402	93,673	66,153	analyst	1	37,472	57,166	40,731	1 100111101011111	- 	n/a		
		100,010	00,.00	specialist	1	33,947	51,789	35,677	 		+		
McDowell	47,100	69,231	44,814	admin asst IV	1	27,258	40,071	32,442	+		 		
Macon	39,758	39,640	55,698	daniii doot iv	+-	n/a	170,071	52,772	specialist	1	26,910	40,366	36,133
Madison	n/a	00,040	00,000	+	+-	n/a			opedialist	+'	n/a	70,000	00,100
Martin	n/a			payroll officer	1	26,094	41,715	26,746			n/a		
Mecklenburg	107,442	195,811	132,287	sr. consultant	<u> </u>	50,081	93,404	61,242	specialist	7	35,116	93,404	42,152
weckieriburg	107,442	190,011	132,201	consultant	9	50,081	93,404	61,242		2	31,019	56,848	36,376
Aitaball	40.507	CO 020	FF 242	Consultant	9		93,404	01,242	technician			30,040	30,370
Mitchell	42,587	60,839	55,342		-	n/a					n/a		
Montgomery									 ,				
Moore	57,634	90,485	71,050		1	39,009	61,244	55,920	technician II	1	30,565	47,987	35,192
					4_				technician I	1	26,403	41,453	34,150
Nash	68,225	109,160	88,650			n/a			specialist	1	33,915	54,264	41,017
									technician	1	29,848	47,757	36,683
New Hanover	92,747	142,293	99,350	sr. analyst	2	58,094	89,086	74,696	technician	2	32,053	49,192	38,278
				analyst	1	48,942	75,109	51,510			1		
Northampton	47,811	84,370	64,301			n/a			technician	1	26,623	46,981	26,622
Onslow	70,196	112,314	72,304			n/a			technician III	3	30,804	49,287	39,153
Orange	80,994	129,481	vacant	organization dev	1	57,323	91,637	58,477	technician III	1	34,984	55,925	44,643
				emp/classification/pay	2	44,781	71,588	57,126					
				benefits manager	1	51,931	83,020	67,478					
				analyst	1	40,570	64,856	47,473			1		
Pamlico	33,000	56,546	35,337		T	n/a					n/a		
Pasquotank	35,025	49,036	46,800			n/a			accounting clerk	1	22,365	31,311	24,923
Pender	54,117	86,588	64,000		1	n/a			technician	1	30,135	48,215	37,307
Perquimans	clerk to the				7	n/a					n/a		
Person	54,527	84,517	55,474	HR specialist	1	33,666	52,182	35,278			n/a		
Pitt	76,868	121,492	96,102	analyst I	1	41,789	66,048	51,327			n/a		
Polk	n/a				see	e payroll tech	nician				see payroll	technician	
Randolph	63,794	99,008	70,304	benefits coord.	1	39,437	60,736	50,149	technician	1	24,960	37,690	27,290
Richmond	53,345	77,628	67,445		\top	n/a				\top	n/a		
Robeson	58,059	71,994	65,026	benefits spec.	1	33,682	41,766	35,029	<u> </u>		n/a		
				recruiting spec	1	33,682	41,766	35,029	† †	+	1		
Rockingham	n/a			analyst	2	42,092	63,138	51,250	specialist II	1	32,326	46,489	32,326
Rowan	64,983	103,155	76,801	analyst II	1-	46,058	73,114	54,437	benefits spec.	1	37,835	60,064	38,970
	10.,000	1.55,100	. 0,001	1	╫	1.0,000			specialist I	1	29,590	46,967	34,293
Rutherford	61,576	91,632	72,370	executive assistant	1	33,919	51,107	38,887	technician	1	27,806	41,894	27,806
Sampson	01,070	01,002	7 2,010	CACCULIVE GOSISTAIN	+	55,515		100,007	T.COMMONIAN		127,000	71,007	
Scotland	n/a			manager	1	38,280	54,096	41,232	personnel tech.	1	25,535	36,084	27,504
Stanly	52,987	79,481	67,802		1	29,530	44,295	31,000	personner tech.	1		30,004	21,304
			07,002	coordinator	+'-		44,295	31,000			n/a		
Stokes	clerk to the		GE 200	+	+	n/a			toohnio:		n/a	40 F70	24 220
Surry	48,444	82,524	65,208			n/a			technician	1	30,012	49,572	31,320
Swain	33,533	49,416	41,945		4_	n/a	20.055	07.404	-	-	n/a		
Fransylvania	58,760	73,444	66,930	analyst	- [1]	24,024	36,055	27,164	1 1		n/a		

County Salaries in North Carolina 2012

lanuary 1, 2012					T								
	Human Res	sources Direc	tor	Human Resources Ana	lyst				Human Resourc	es Tec	hnician		
County	Min.	Max.	Actual	Title	No	. Min.	Max.	Avg.	Title	No	. Min.	Max.	Avg.
Jnion	\$68,434	\$102,650	\$94,164	classification & comp.	1	\$40,176	\$60,264	\$56,670	employ. coord.	1	\$33,622	\$50,434	\$40,900
					\top				benefits spec	1	35,165	52,747	46,441
/ance	52,572	81,120	60,012			n/a			finance/tech	1	28,392	45,420	32,016
Vake	87,750	149,250	122,700	consultant	8	39,200	66,750	53,687	technician	1	23,050	38,950	30,846
Varren	47,273	75,859	64,505		\top	n/a			technician	1	25,070	40,229	25,070
Vashington	n/a			HR manager	1	27,804	40,236	34,728			n/a		
Vatauga	n/a			HR coordinator	1	38,135	59,109	41,764			n/a		
Vayne	81,165	126,590	87,408		1	n/a			admin asst.	2	27,746	43,276	29,151
Vilkes	26,014	54,619	44,849			n/a					n/a		
Vilson	47,652	80,580	57,244			n/a					n/a		
Yadkin	finance dire	ctor				n/a					n/a		
Yancey	n/a				1	n/a					n/a		

	ING DIRECTOR, COUNTY PLAN	NNER, PLANNER,	AND SENIOR PL	ANNER										
January 1, 2012				ļ			<u> </u>				 			
Caunty	Planning Director Min.	May	Actual	County Plan		Actual	Planner	Min	May	A		or Planner	May	Actual
County Alamance	\$43,599	Max. \$69,758	\$55,252	Min. n/a	Max.	Actual	No.	Min. \$34,986	Max. \$55,979	Avg. \$37,000	No.	Min. n/a	Max.	Actual
Alexander	n/a	\$09,750	\$55,252	n/a			 	37,483	51,671	41,374	+	n/a		
Alleghany	n/a			32,060	48,089	32,060	+	n/a	31,071	41,374	+	n/a		
Anson	n/a		 	40,774	60,190	47,045	+	n/a			+	n/a		
Ashe	41,019	57,957	42,045	n/a	00,190	47,043	 	n/a			+	n/a		
Avery	46,551	64,914	56,075	n/a			+	n/a			+	n/a		
Beaufort	n/a	04,314	30,073	n/a			 	n/a			+-+-	n/a		
Bertie	50,608	74,706	52,939	n/a			 	n/a			+	n/a		
Bladen	44,688	56,605	51,635	n/a			+	n/a			+	n/a		
Brunswick	73,582	117,731	99,883	n/a			1	37,748	60,397	38,029	1	43,124	68,998	51,650
Buncombe	assistant county manager	1117,701	00,000	n/a			1 1	35,557	54,371	41,191	5	48,342	73,970	64,970
Burke	58,669	90,939	64,536	n/a			1	36,016	55,824	37,853	+ 1 -	n/a	1.0,0.0	0 1,01 0
Cabarrus	77,859	120,186	113,909	n/a			++	n/a			1 2	47,785	73,766	49,586
Caldwell	n/a	1.23,1.00	,	n/a			1 1	n/a			 	n/a	1 - 7	1.0,000
Camden							1				 			
Carteret	59,302	94,883	63,438	n/a			1 1	37,022	59,235	vacant	1	n/a		
Caswell					1		1 1	 			1			1
Catawba	68,103	105,675	99,822	n/a			2	39,817	61,781	45,638	1 1	46,087	71,513	52,297
Chatham	58,282	86,109	76,500	n/a	1		2	45,666	67,469	48,335		n/a		
Cherokee	n/a		T	n/a	1		1	n/a			 	n/a		
Chowan	33,390	59,962	vacant	n/a				n/a				n/a		
Clay	n/a			n/a				n/a			1	n/a		
Cleveland	54,090	84,426	84,426	n/a			1	37,194	58,044	41,814		n/a		
Columbus	n/a			38,311	77,867	48,960		n/a			\top	n/a		
Craven	69,105	139,610	130,166	n/a			1	37,568	75,895	40,315	1	41,258	83,355	43,237
Cumberland	66,713	112,278	96,017	n/a			9	35,348	62,313	39,094	3	38,734	65,189	50,232
Currituck	72,001	100,167	94,844	n/a			5	39,544	57,661	44,416	1	47,001	65,161	48,834
Dare	69,517	111,228	81,786	n/a				n/a				n/a		
Davidson	63,113	94,670	79,029	n/a			1	38,884	58,327	49,466		n/a		
Davie	51,504	79,868	59,487	n/a			1	33,198	51,484	34,894		n/a		
Duplin	n/a			53,589	95,163	55,753		n/a			T	n/a		
Durham	n/a			n/a				n/a				n/a		
Edgecombe	47,916	83,035	54,571	n/a			1	29,416	50,976	31,297	1	34,053	59,012	37,359
Forsyth	n/a			n/a				n/a				n/a		
Franklin	62,886	89,837	69,373	n/a			1	37,944	54,206	39,953	1	41,594	59,421	47,497
Gaston	69,301	107,431	95,285	n/a				n/a			1	52,672	81,653	72,422
Gates	49,333	63,896	49,832	n/a				n/a				n/a		
Graham														
Granville	42,166	74,379	59,627	n/a			2	31,470	45,655	43,950		n/a		
Greene	n/a			n/a				n/a				n/a		
Guilford	85,822	145,897	vacant	n/a			1 1	41,282	70,179	54,927	2	45,513	77,372	49,847
Halifax	51,182	83,085	61,665	31,140	50,550	31,923		n/a				n/a		
Harnett	72,365	112,166	86,838	n/a			2	40,137	62,212	44,097	1 1	45,539	70,585	57,366
Haywood	48,842	73,263	70,363	n/a			1	37,505	58,259	45,811	1	n/a		
Henderson	62,439	96,798	81,785	n/a			1 1	37,499	58,130	40,190	1	46,800	72,550	59,549
Hertford	n/a		ļ	n/a			 	n/a	00.616	40.010	+	n/a		
Hoke	n/a			n/a			1	45,258	63,949	46,340	\perp	n/a		
Hyde			04.000	1.,							+	40.050		
Iredell	63,942	99,175	81,238	n/a	_		1	35,635	55,270		\perp	42,658	66,136	98,807
Jackson	62.446	107.000	00.400	1-1-	4		+	20.072	F7.070	40.457	 	40.500	70 101	
Johnston	63,416	107,639	68,196	n/a			1 1	39,078	57,678	40,157	0	46,599	79,101	
Jones	n/a			n/a			-	n/a				n/a		
Lee	n/a		 	n/a			 	n/a			+	n/a		
Lenoir	n/a	02 672	74.004	n/a			1 12	n/a	E4 444	41 440	+	n/a		
Lincoln	61,402	93,673	74,904	n/a	E2 005	EO 140	2	35,666	54,411	41,412	+	n/a		
McDowell Magazi	n/a	GE 750	E9 E70	36,738	53,995	50,118	1	n/a			+	n/a		
Macon	43,834	65,752	58,579	31,152	46,727	32,087		n/a			+	n/a		
Madison Martin	n/2		44,645	n/a	-		1	n/a	-		++-	n/a n/a		
	n/a		 	n/a			 	n/a			+			
Mecklenburg Mitchell	n/a			n/a	-		+	n/a			+-+-	n/a		
Montgomon	n/a		 	n/a			 	n/a			+-+-	n/a		
Montgomery	62.542	00.761	vacant	10/0			1 6	20.000	61 244	46 404	+	n/c		
Moore	63,542	99,761	vacant	n/a			5	39,009	61,244	46,494	1 1	n/a	92 204	67.050
Nash	68,225 92,747	109,160 142,293	100,807 110,248	n/a n/a			1 2	40,735 48,942	65,176 75,109	43,541 49,370	+	51,496 n/a	82,394	67,859
New Hanover														

County Salaries in North Carolina 2012

January 1, 2012	NG DIRECTOR, COUNTY P	LAINNEN, FLAINNE	K, AND SENIOR	TLANNER			+				+			
January 1, 2012	Planning Director			County Pla	nnor		Planner				Sonior	Planner		
County	Min.	Max.	Actual	Min.	Max.	Actual	No.	Min.	Max.	Avg.	No.	Min.	Max.	Actual
Onslow	\$70,196	\$112,314	\$80,000	n/a	IVIAX.	Actual	2	\$37,478	\$59,965	\$44,937	NO.	n/a	IVIAX.	Actual
	80,994	129.481	108,396	n/a			1 2	44,781	71,588	57,942	1 2	\$57,323	\$91.637	\$62,100
Orange Pamlico	n/a	129,401	100,390	n/a			1 2	34,651	61,536		2	n/a	\$91,037	\$62,100
	41.356	57.898	49.630	n/a					01,530	vacant		n/a n/a		
Pasquotank							1 12 11	n/a	04.500	40.404	1 1,		07.044	40.400
Pender	62,648	100,236	62,648	n/a			3 11	38,460	61,536	42,494	1	42,402	67,844	46,163
	00.400	50.700	FF 470				1 1	34,885	55,815	34,885		- /-		
Perquimans	39,428	59,708	55,478	n/a			<u> </u>	n/a			 	n/a		
erson	50,316	77,990	61,727	n/a			 	n/a			ļ	n/a		
ritt	80,559	127,323	101,841	\$43,794	\$69,216	\$37,310	3 III	48,098	76,022	54,330		n/a		
							2 II	43,794	69,216	37,310				
							2	39,875	63,021	43,053				
olk	32,472	53,209	39,564	n/a				n/a				n/a		
Randolph	57,907	89,690	79,456	39,437	60,736	47,736		n/a				n/a		
Richmond	42,217	61,390	59,957	n/a				n/a				n/a		
Robeson	n/a			53,489	66,326	64,187		n/a				n/a		
Rockingham	57,228	85,842	65,000	n/a			1 1	35,267	52,901	36,352	1	36,809	55,214	38,372
Rowan	61,866	98,209	70,988	n/a			1	36,016	57,182	39,740	1	43,848	69,606	45,163
Rutherford	55,750	82,966	60,065	n/a			1	n/a			1	n/a		
Sampson														
cotland	n/a			n/a			1	n/a			1	n/a		
stanly	50,657	75,987	66,891	n/a				n/a			1	35,351	53,026	46,976
tokes	41,659	67,835	53,958	n/a			+	n/a			 	n/a		
urry	48,444	82,524	58,164	32,616	54,300	37,872	1	n/a			1	n/a		-
wain	n/a			n/a			+	n/a			+	n/a		-
ransylvania	n/a			n/a			1	n/a			+	n/a		-
vrrell	n/a			n/a				n/a				n/a		-
nion	74,739	112,108	103,196	n/a			+	n/a			1 2	50,174	75.260	59.874
ance	44,088	70,536	46,308	n/a			1	n/a			+	n/a	10,200	- 100,07
Vake	71,600	121,900	93,189	n/a			1 2	39,200	66.750	45.440	1-11	48,100	82,000	66,349
/arren	47,273	75,859	61,200	37,041	59,442	50,528	+ -	n/a	00,700	10,110	+	n/a	02,000	- 00,010
/ashington	n/a	10,000	01,200	n/a	55,442	30,320	+	n/a			++	n/a		
atauga	64,675	100,245	94,246	n/a			+	n/a			 	n/a		
	49,828	77,715	59,230	n/a			+	n/a			1 1	26,425	41,214	31,411
/ayne /ilkes		59,783					1 1		51,065	25 540	1 1'	n/a	41,214	31,411
	31,131		56,684	n/a			1 1	32,945		35,549				
/ilson	47,652	80,580	68,633	n/a			1 1	28,488	48,132	31,429	+	n/a		
adkin	49,404	74,106	49,638	n/a	00.100	05.000		n/a				n/a		
'ancey	n/a	1		19,531	29,188	25,000	1 1	n/a		1	1 1	n/a		



ncoln	\$61,402	\$93,673	\$66,153	11	\$45,656	\$69,651	\$50,426	4	\$35,666	\$54,411	\$39,866
lcDowell	n/a	φοσ,στο	\$30,100	1	31.644	46.516	33.258	<u> </u>	n/a	ΨΟ 1, 111	ψου,σου
lacon	43,834	65,752	63.860	 	39.758	59.640	44,990	2	29,688	44,503	30,558
adison	70,007	00,702	41.640		n/a	00,040	44,000	1	20,000	177,000	39.312
artin	n/a		11,010		n/a				n/a		00,012
1ecklenburg	112,800	195,811	157,270		n/a			15	31,924	56.848	45,556
1itchell	n/a	100,011	101,210		n/a				n/a	00,010	10,000
lontgomery	11/4				11/4				1174		
loore	57,634	90.485	90.188	2	43.008	67.522	52.992	2	39,009	61,244	45.580
lash	68,225	109.160	75.000	 -	n/a	07,022	02,002	2	46,886	75,018	51,619
lew Hanover	92.747	142.293	133.989	2	48.942	75,109	50.166	6	41.205	63.190	47.083
lorthampton	finance dire		100,000	1	37.462	66.105	37.462		n/a	00,100	17,000
nslow	70.196	112,314	95.090	5	45,598	72,957	58,247		n/a		
Prange	80.994	129.481	100.024	1	57.323	91.637	75.978	2	38,615	61,730	44.273
amlico	n/a	120,701	100,024		n/a	01,007	10,010		n/a	01,700	77,210
Pasquotank	40.090	56,126	49.773		n/a				n/a		
ender	54,117	86,588	57.165	1	38,460	61,536	38.460	1	31,641	50.626	31.641
Perguimans	n/a	00,000	07,100		n/a	01,000	00,400		n/a	00,020	01,041
Person	61.513	95,345	72,400	1	41,157	63,793	54,319	1	37,979	58,867	37,992
Pitt	- ,		information officer	1	66,782	105,550	82,504	2	41,789	66,048	47,623
Polk	39.470	64,676	44,657		n/a	100,000	02,001	1	25,442	41,690	29,505
Randolph	63.794	99.008	70.304	1	50,149	77,522	55,245	2	35,984	55,245	39,936
Richmond	53,345	77,628	67,445		n/a	17,022	00,210	-	n/a	00,210	00,000
Robeson	n/a	11,020	07,110	2	38,254	47,434	39,784		n/a		
Rockingham	62,623	93.935	80.000	2	45.948	68.922	50,000	2	36.809	55,214	45.199
Rowan	75,311	119,555	111.608	 	58,895	93,497	79,889	4	31,079	49,336	32,898
Rutherford	55.750	82.966	60.065	3	37.463	55.750	37.932	1	35.648	53.047	35,648
Sampson	00,700	02,000	100,000	—— 	07,100	- 00,700	07,002		00,010	00,011	00,010
Scotland	n/a			1	43,812	61,908	44,904		n/a		
Stanly	52,987	79.481	65.520	1	42,318	63,477	51,656		n/a		
Stokes	43,325	70,549	55,012		n/a	00,411	01,000	2	31,656	51,547	41,003
Surry	46.224	78.660	vacant	1	38.796	65.208	58.164	2	31.320	51.864	38.346
Swain	n/a	70,000	vacant	<u> </u>	36,619	53,963	52,530		n/a	31,004	30,540
ransylvania	55,952	83,928	67,470	1	43,846	65,769	54,333		36,067	54,100	37,000
vrrell	n/a	00,020	07,470		n/a	00,700	04,000		n/a	104,100	07,000
Inion	78,128	117,192	98.868	1	43,921	65,882	62,301	2	36,762	55,142	43,071
/ance	50.316	80,496	69.000	 '	n/a	00,002	02,001		n/a	00,142	70,071
Vake	97,000	165,000	143,374	20	43,500	74,000	55,928	24	37,000	63,000	48,627
Varren	45,024	72,248	vacant 1		n/a	174,000	00,020		n/a	00,000	10,021
Vashington	27,804	40,236	39,276		n/a	-			n/a		
Vatauga	56,673	87,843	72,258	1	45,478	70.490	45.478	3	33,419	67,454	47,912
/ayne	81,165	126,590	85.274	5	35.412	55,231	41,240	-	n/a	07,404	71,012
Vilkes	40,770	78,288	58,119	1	31,131	59,763	47,664		n/a		
Vilson	54,864	92,724	86,112	1	43,416	73,392	50,361	2	32,760	55,416	38,302
adkin	51,762	77,643	54,662		n/a	10,002	30,301	<u>-</u>	n/a	55,410	30,302
ancey	30.138	45,056	38,000		n/a				n/a		
апсеу	50,130	75,000	30,000		III/a				II/a		



noir	\$49,810	\$87,896	\$57,765	n/a			n/a			senior appraiser	1 \$34,495	\$60,870	\$51,208
coln	67,776	103,397	73,021	\$41,362	\$63,100	\$44,562	\$41,632	\$63,100	\$44,562	real property appraiser chief appraiser	2 30,055 1 35,666	53,036 54,411	34,865 61,439
2011	07,770	103,397	73,021	941,302	\$03,100	φ44,30Z	1941,032	\$03,100	944,302	real estate appraiser	2 33,947	51,789	35,688
Dowell	n/a			47,100	69,376	51,378	42,642	62,676	44,814	real property appraiser	1 28,650	42,112	33,258
con	61,677	92,516	80,340	n/a			34,345	51,517	53,770	appraiser	3 28,256	42,383	34,590
adison			50,000			52,536			35,441	deputy tax assessor	1		35,443 31,500
artin	n/a			42,297	67,619	50,864	35,486	56,730	42,230	real property appraiser	n/a		31,500
ecklenburg	n/a			83.200	133,266	119,795	83,200	133,266	107,397	real property appraiser IV	13 49,098	93.404	61,042
			1		1111,211	,		1.00,000	121,121	real property appraiser I	1 31,924	56,848	41,000
tchell	n/a			46,061	65,802	no data	36,374	56,249	45,422		n/a		
ontgomery											ļ		
oore ash	58,100 65,100	91,217 104,160	86,084 86,516	n/a			n/a n/a			real property appraiser	3 33,697 2 37,089	52,905 59,342	39,181 46,556
ew Hanover	89,024	136,552	99,929	n/a n/a			66,643	102,128	67,979	real property appraiser appraiser zone 2	1 36,296	55,640	55,099
w i iailovei	09,024	130,332	99,929	liva .			00,043	102,120	07,979	appraiser zone 1	7 34,861	53,477	38,545
orthampton	52,173	93,018	65,831	n/a			n/a			chief tax appraiser	1 30,820	54,385	43,548
										tax appraiser	1 29,352	51,796	33,210
nslow	70,196	112,314	80,518	n/a			n/a			tax appraiser	6 32,037	51,269	41,097
range	80,994	129,481	95,000	57,323	91,637	66,099	tax administrator			appraiser II	4 44,781	71,588	58,539
amlico	44,227	78,542	48,829	n/a			n/a			appraiser I	2 38,615 1 27,148	61,730 48,209	39,196 vacant
amiico asquotank	44,227	67,827	56,002	n/a n/a			n/a n/a			appraiser appraiser	1 27,148	38,401	32,134
ender	n/a	01,021	30,002	54,117	86,588	vacant	51,540	82,464	58,143	tax appraiser	1 33,223	53,157	37,000
erquimans			1	44,994	68,139	53,388	n/a	, ,			n/a	1	1,220
erson	59,090	91,590	73,644	n/a			35,046	54,321	35,046	property revaluation manager	1 46,430	71,967	53,300
										senior appraiser	1 27,538	42,684	32,168
tt	76,868	121,492	86,464	n/a	74 200		n/a	52.200	27.050		n/a		45,827
olk andolph	n/a 57,907	89,690	72,114	43,516 tax administr	71,306	55,704	32,472	53,209	37,658	appraiser II	1 35,800 1 47,736	58,662 73,819	57,907
andolph	37,907	09,090	12,114	lax auministi	alui		tax administrator			real property appraiser III real property appraiser I	1 35,894	55,245	39,437
chmond	42,217	61,390	47,431	n/a			27,678	40,276	40,246	appraiser	3 29,008	42,217	30,442
obeson	87,008	107,890	87,008	n/a			n/a	12,2.2		division manager	2 44,348	54,990	51,443
										appraiser	7 35,268	43,655	39,431
ockingham	65,366	98,049	78,720	n/a			n/a			chief appraiser	1 42,092	63,138	42,092
	74.007	440.047	400.054							appraiser I	1 32,326	48,489	32,326
owan	71,697	113,817	106,254	n/a			n/a			real & personal property mgr appraiser I	1 50,819 3 34,293	80,673 54,437	60,663 37,545
utherford	61,576	91,632	vacant	tax administr	ator		45,701	68,861	48,031	real estate manager	1 50,476	75,116	53,048
	,	- 1,552					10,100		,	revaluation appraiser I	3 32,276	48,630	33,501
ampson													
cotland	n/a			50,136	70,848	56,152	36,600	51,708	39,408	appraiser	1 27,948	39,480	29,364
tanly	55,424	83,138	74,256	n/a			n/a			real property appraiser supvr.	1 42,318	63,477	54,054
rakaa	45,057	73,368	55,764	2/2			2/2			real property appraiser	3 30,921	46,333 42,369	39,527 30,210
okes	45,057	73,308	35,764	n/a			n/a			real estate appraiser tech. real estate appraiser I	2 26,020 1 30,439	42,369	36,050
ırry	48,444	82,524	65,208	n/a			35,532	59,520	40,476	revaluation project manager	1 40,476	68,340	55,596
	,		155,555						,	real estate appraiser II	2 31,320	51,864	35,154
wain	33,533	49,416	40,001	n/a			n/a			appraiser	1 25,750	37,946	27,646
ansylvania	64,771	97,156	82,151	n/a			n/a			asst. tax assessor	1 46,030	69,056	56,545
										property appraiser II	2 29,211	43,816	29,816
rrell	71,518	107,277	40,620 100,441	n/a 57,334	86,000	70,890	n/a 54,855	82,284	61,310		n/a 3 40,176	60,264	43,815
nion	71,518	107,277	100,441	57,334	86,000	70,890	54,855	82,284	01,310	senior appraiser real estate appraiser tech.	0 33,622	50,434	vacant
ince	54,936	87,900	71,004	n/a			n/a			real estate appraiser tech.	n/a	30,434	Vacant
ake	87,750	149,250	113,300	n/a			n/a			senior appraiser	3 43,500	74,000	58,009
										appraiser	10 37,000	63,000	48,799
arren	52,118	83,634	66,241	n/a			n/a			real property appraiser	1 27,639	44,354	vacant
ashington	39,924	59,268	48,612	n/a			22,224	32,160	23,340		n/a	- FO 100	45.00=
atauga	64,675	100,245	99,572	n/a		_	n/a			appraiser II	1 38,135	59,109	45,987
ayne	57,683	89,965	81,504	n/a			44,094	68,771	47,484	chief appraiser	1 47,456	74,015	55,034
۵٫.۱۰	01,000	00,000	31,004	1114			77,007	00,771	77,707	appraiser	1 33,726	52,601	37,227
ilkes	42,658	81,879	63,707	n/a			n/a			real property appraiser	4 30,401	47,122	36,921
/ilson	54,864	92,724	71,602	n/a			n/a			real property appraiser supvr.	1 34,356	58,092	36,094
										tax appraiser	1 36,000	60,840	40,692
adkin	51,762	77,643	61,637	n/a			n/a	40.00=	00.000		n/a		00.70
ancey	33,227	49,674	39,403	n/a			27,336	40,867	32,398	appraiser	1 26,034	38,921	29,765



Mecklenburg	see GIS Analyst and G	SIS Tec	hnician					n/a			1	10	\$27,606	\$56.848	\$30.755	Tax Cu	stomer Servic	e Represent	ative
Mitchell	land records mgr	11	\$32,363	\$46,233	\$37,463	1	1	\$27,664	\$39,521	\$28,921	1	1	27,664	39,521	no data		n/a		T
Montgomery		1																	
Moore		1	n/a			1	1	29,110	45.702	35.036	1 4	4	26.403	41,453	31.837	1	\$27,723	\$43.526	\$33.349
Nash	tax mapping supv.	1	44.739	71.582	59.566	1	1	32,501	52,202	34.949	1 - 1	7	24,125	38,600	28,525		n/a		
	GIS mapping tech	2	31,146	49,834	39.645	++		1			++					 			
New Hanover	senior tax mapper	1	34,861	53,477	46,491			n/a					n/a				n/a		
	tax mapper	2	32.053	49.192	38.917	++		ļ	_		+		- 						+
Northampton		1	n/a	- / -				n/a			1 1		n/a				n/a		
Onslow	property mapper	3	30.804	49.287	36.027	1	2	30,804	49.287	36.027	1	3	23.409	37.454	30.893	5	30,804	49,287	35.727
Orange	GIS mapper II	1	34.984	55.925	39.617	1	1	44,781	71.588	vacant		2	30.165	48.225	32.167	3	30,165	48.225	30.569
	GIS mapper I	2	31,693	50.665	34.299	+-+		1,	1.1,000		+			,		 - - - - - - - - - 			
Pamlico	- Стория	f	n/a	,	1 .,	1 1:	2	23,284	41,347	32.847		2	23,284	41,347	25,540		n/a		
Pasquotank		+	n/a		+	+		n/a	1,	32,0	1 1		19,833	36,328	27,285	+	n/a		+
Pender	tax mapper	2	27,333	43.733	30.662	1	1	28,700	45.919	30.732			26,031	41.650	26.096	+ + -	n/a	-	+
Perguimans	mapper	1	30,276	45,850	35,383	1	·	n/a				<u>.</u> 5	28,138	42,613	33,716	++	n/a		
Person	land records tech	1	29,842	46.255	33,187	1 1.	1	33,666	52,182	34.171	1-1	1	25,411	39,387	26.682	2	27,538	42.684	32.409
Pitt	lana recordo tecin	+	n/a	10,200	00,107	+	.	41,789	66.048	52.246	+:	3	26,148	41,328	27,656	+	n/a	12,001	02,400
Polk		 	n/a	+		+-+	<u> </u>	n/a	00,040	02,210		2	23.078	45.963	26.485	2	23.078	45.963	29.165
Randolph	GIS spec/mapper	2	32.802	50.149	40.903	+	2	35,984	55,245	41.391	1 1		23,858	39,437	27,231	1 1	32,802	50,149	36,858
Richmond	Ою эресипаррен	12	n/a	30,143	70,303	1 1	1	22,956	33,381	31.106	1 6		20.890	30,405	24.581	3	19.945	29.008	20.725
Robeson	division manager	1	44.348	54.990	49.669	 ,		33,682	41,766	37,724			24,541	32,319	29.186	1 2	23,017	28.542	23,017
TODESOIT	mapper	13	30,035	37,987	36,762	 		00,002	71,700	51,124	+	<u> </u>	24,041	02,010	23,100	+	20,017	20,042	20,017
Rockingham	land record tech	13	27.101	40.652	29,431	 	1	42,092	63,138	42.092	+-+		n/a			+	n/a		
Rowan	senior mapper	1	31.074	49.336	38.210	1 1	1	34,293	54,437	40.528	1 1	a	22.039	38.580	26.655	+-+	n/a		+
Rutherford	see GIS analyst	+	01,074	+3,330	30,210	 	 	41.378	62.346	42.418			n/a	30,300	20,000	3	23.955	36.094	26.988
Sampson	See Old analyst	+				++	<u>'</u>	41,070	02,040	72,710	+		11/4			+ P	20,000	30,034	20,300
Scotland	mapper	1	27.948	39.480	30.096	 	1	33,456	47.268	35.148	1	1	23.940	32,988	23,928	1	24,420	34,500	26.952
Stanly	Шарреі	+	n/a	39,400	30,090	 .	1	28,231	42.346	35,939	+	<u>:</u>	23,583	35,374	30.225	+	24.668	30.834	27.457
Stokes		┼	n/a			1 1	1	26,020	42,369	29.319	+		n/a	33,377	30,223	1	23,131	37.665	25.806
Surry	land records mgr.	1	34.020	56.892	41.352	┼┤.	1	28,728	47,328	33.300	1 - 1	Q	23.544	37,872	25,887	+	n/a	37,003	23,000
Swain	land records riigi.	+	n/a	30,092	41,332	┼┼	1	25,750	37.946	27.646		1	20.663	30,451	22.186	2	24,641	36.313	23,548
Transylvania	mapper	1	26,500	39,741	33,287	 	'	26,500	39,741	34,320		1	22,893	34,339	26,993	+ 	n/a	30,313	23,340
Tyrrell	Парреі	+'	n/a	33,741	33,207	+-+	<u> </u>	n/a	33,741	34,320			22,093	34,333	31,325	see tax	customer ser	vice represe	ntativo
Union	GIS senior specialist	12	40.176	60.264	43.953	 	2	32,162	48.244	34.300		<u>-</u> 3	25,745	42,171	28,045	1 300 (4)	28,113	42,171	29.547
Vance	GIO SELIIOI SPECIALIST	1	n/a	00,204	43,933	+		n/a	40,244	34,300		3	22,788	36,456	23,904	1 2	26,113	41.592	30.192
Wake	manning ounur	12	48,100	82,000	53,629	 	3	43,500	74,000	58,009		38	28,900	49,000	34,819	38	28,900	49,000	34,819
vvake	mapping supvr.	12	28,900	49,000	42,720	+	<u>ی</u>	43,500	14,000	30,009	+	30	20,900	49,000	34,019	1 30	20,900	49,000	34,019
Warren	mapping technician	+'	n/a	79,000	72,720	++		n/a			- ,	2	22.739	36.487	22.739	tay our	tomer service	representat	ive
Washington		+	n/a	-	+	++		n/a	-		+ - 1	<u>-</u>	n/a	30,407	22,133	lax cus	n/a	representat	140
Watauga		+	n/a		+	+	1	34,923	54,131	35,185	+		n/a			+	29,285	45,392	38,559
	conior manner	1	33,726	52.601	36.319	 	1	30,590	47,710	33,766		4	22.827	35.602	22.827	+		40,382	30,338
Wayne	senior mapper	11	25,781	40.209	27,763	+	<u> </u>	130,590	47,710	33,700		+	22,021	35,602	22,021	+	n/a		+
Wilkes	mapper	1	28,054	43,484	30,012		1	28,054	43,484	31.783	+		n/o	_	+	3	23,889	37.028	25.778
Wilson	GIS map specialist	+	n/a	43,404	30,012	+	<u> </u>	n/a	43,404	31,703		7	n/a 25.932	43.872	28.058	 - - 	n/a	37,020	20,110
		1			1	 	4		20.465	_	- -	1		43,012	20,000			-	1
Yadkin		+	n/a			+		25,643	38,465			4	n/a	25 202	22.612	+	n/a 22,489	22 624	40.726
Yancey	1	1	n/a	1	1			n/a	1		1 1	1	23,613	35,302	23,613	2	22,409	33,621	40,736



/lcDowell		n/a					n/a			1	\$27,258	\$40,071	\$27,600
Macon	1	\$36.063	\$54.095	vacant		1	\$32,710	\$49.065	\$35.376	1 1	25.629	38.445	36.139
Madison		n/a	Ψ0-1,000	Vacant	+	1	Ψ02,710	Ψ+0,000	44.391		n/a	00,440	00,100
Martin		n/a					n/a		77,001	++	n/a		
Mecklenburg	1	73,183	133,266	\$103.026	+	5	52,155	93,404	62,209	15	39,124	56,848	40,131
Mitchell		n/a	100,200	ψ100,020	+		n/a	00,101	02,200	+ 1.0	n/a	00,010	10,101
Montgomery					+					++	11/4		
Moore	1	57,634	90,485	82,985	+	3	40,959	64,306	45,785	++	n/a		
Nash	1	49.137	78.619	55.539			n/a	04,000	10,700	++	n/a		
New Hanover		n/a	70,010	00,000	+		n/a			+	n/a		
Northampton	1	30,820	54,385	46.897	-		n/a			2	24,148	42,612	30,168
Onslow	- 	49,319	78,910	73,465	+		n/a			3	30,804	49,287	41,427
Orange	1	57,323	91,637	79,332	-	2	44,781	71,588	62,012	2	40,570	64,854	49,724
Pamlico	1	27.148	48.209	42.810	+		n/a	7 1,000	02,012	+ 1/1	22,826	40,145	24,823
Pasquotank	1	40.090	56.126	51.522			n/a			+ 1 1	26.163	36.628	29.155
Pender	1	44,522	71,236	48,517	+		n/a			+++'	n/a	00,020	20,100
Perquimans		n/a	7 1,200	10,017			n/a			+	n/a		
Person		n/a			-	1	44,601	69,132	52,126	+ 1	31,066	48,152	42,664
Pitt	1	60,807	96,102	80,559	+	1	50,408	79,669	62,276	+-+:	n/a	70,102	72,007
Polk		n/a	00,102	00,000	-		n/a	70,000	02,270	1	30,925	50.674	34,989
Randolph	1	45,490	70.304	52,603	+	1	41,371	63,794	45,490	+	32,802	50,149	35,984
Richmond		n/a		02,000			n/a	00,704	10,100	+	27,678	40,276	31,857
Robeson	1	44,348	54,990	51,443			n/a			1 1	35,206	43,655	42,247
Rockingham	1	43,947	65,921	48.733	+		n/a			2	33,783	50,675	40,013
Rowan	1	43,848	69,606	51,821	+	1	39,740	63,091	41,742		n/a	00,070	70,010
Rutherford	1	47,378	61.576	42,418		1	50,476	51.107	37,001	+	n/a		
Sampson	'	47,070	01,070	72,710		'	00,470	01,107	07,001	+ + -	11/4		
Scotland		n/a			+		n/a			+	n/a		
Stanly	1	44,264	66,397	46.468	-		n/a			1 1	32,310	48.465	33,910
Stokes		see tax adr		70,700	-	1	28.143	45.826	33.662	+ + '	n/a	70,700	33,310
Surry	1	35.532	59.520	43.188		1	32.616	54.300	37.872	1	30.012	49.572	vacant
Swain	1	32.088	49.416	47.361	+	1	n/a	34,300	37,072	1 1	26.909	39.655	34.739
Fransylvania	 	n/a		77,001			n/a			++:	n/a		04,700
Tyrrell		n/a		-	+		n/a			1	also asst. ta	ax collector	5,628
Jnion	2	43,921	65,882	53,360	+	2	40,176	60,264	46,045	+ 1,	36,762	55,142	vacant
Vance	1	36,972	59,148	38,820	+		n/a	00,204	10,043	+	n/a	33,142	Vacant
Nake	1	79,400	135.100	111.656		6	52,900	90.100	67.772	7	28.900	49.000	42.720
Varren	see IT dire		100,100	111,000	-	-	n/a	50,100	51,112	+	n/a	10,000	12,120
Washington	3CC II UIIE	n/a			+		n/a			+	n/a		
Vatauga		n/a	-		-		n/a			1 1	31,979	49,568	40,211
Wayne	1	43,044	67,133	52,444	+-		n/a			+ + -	n/a	70,000	70,211
Wilkes	<u> </u>	38.690	59.970	43,374			n/a			1	28.054	52,215	30.272
Wilson		34.356	58.092	36.000	+	1	31.260	52.872	35.000	+	n/a	JZ,Z 10	00,212
Yadkin		37,285	55,928	42,080		<u>'</u>	n/a	JZ,01Z	33,000	+	n/a		
Yancey		n/a	33,320	72,000	-		n/a			1	27.336	40.867	30.855
rancey		11/a				ļ	III/a			 ' 	21,330	40,007	30,000



ee	\$58,589	\$82,024	\$69,658	1	\$74,534	\$104,348	\$76,000	1	\$74,534	\$104,348	\$86,981	11
enoir	n/a	<u> </u>	<u> </u>		54,602	96,351	79,081	1	54,602	96,351	71,642	1
ncoln	61,402	93,673	73,060	1	67,776	103,397	74,858	1	67,776	103,397	86,892	1
cDowell	47,100	69,281	50,118	1	See Ruthe	rford			57,456	84,463	68,376	1
acon	n/a				64,762	97,144	89,981	1	64,762	97,144	94,480	1
ladison	 	 	38,000	1	54,069	78,185	54,069	1	54,069	78,185	66,000	1
lartin	regional syste	em	<u> </u>		see Washi				57,608	92,096	71,943	1
lecklenburg	112,800	195,811	170,974	1	112,800	195,811	170,971	1	112,800	195,811	150,000	1
litchell	n/a				n/a				53,886	76,980	70,388	1
lontgomery										1	-	
loore	n/a				70,054	109,985	103,019	1	70,054	109,985	83,048	1
ash	n/a				74,392	119,891	110,536	1	74,392	119,891	83,883	1
ew Hanover	89,024	136,552	98,037	1	96,512	148,034	129,830	1	96,512	148,034	117,855	1
orthampton	see Hertford	1			64,072	113,063	82,019	1	52,713	93,018	76,344	1
nslow	67,496	107,994	93,745	1	75,924	121,479	112,057	1	75,924	121,479	92,227	1
range	73,377	117,303	78,000	1	80,994	129,481	vacant	1	80,994	129,481	111,367	1
amlico	n/a	T	1	†	58,511	86,588	70,000	1	51,197	90,917	68,220	1
asquotank	53,223	79,010	65,527	2	95,638	152,712	148,987	4	60,347	84,486	72,422	1
ender	56,823	90,917	63,784	1	65,780	105,248	83,000	1	65,780	105,248	85,325	1
erquimans	see Washingt		<u> </u>		n/a	1			53,657	81,258	59,157	1
erson	50,316	77,990	52,832	1	61,513	95,345	69,480	1	61,513	95,345	vacant	1
itt	n/a	1			117,220	185,267	183,071	1	84,426	133,435	97,174	1
olk	41,442	67,908	53,049	1	see Ruther				50,375	82,545	71,179	1
andolph	57,907	89,690	65,333	1	63,794	99,008	89,690	1	63,794	99,008	85,467	1
lichmond	n/a				6,348	93,776	94,820	1	58,610	85,253	74,077	1
obeson	n/a				80,913	100,333	97,098	1	77,867	96,555	96,555	1
ockingham	57,228	85,842	59,272	1	68,251	102,377	93,150	1	68,251	102,377	102,369	1
lowan	64,983	103,155	73,847	1	75,311	119,555	103,155	1	75,311	119,555	90,773	1
utherford	57,155	82,966	57,155	1	n/a				71,475	101,208	71,475	1
Sampson												
cotland	45,828	64,752	53,148	1	65,676	92,796	67,320	1	65,676	92,796	67,320	1
tanly	52,987	79,481	53,000	1	n/a				66,349	99,524	89,842	1
tokes	n/a				48,735	79,357	58,877	1	48,735	79,357	61,268	1
urry	n/a				76,836	132,792	84,444	1	70,044	120,468	97,044	1
wain	n/a				54,419	80,196	73,499	1	49,833	73,437	vacant	1
ransylvania	58,760	88,129	69,185	1	64,771	97,156	76,922	1	n/a			
yrrelĺ	see Washingt		-		see Washi		-				49,380	1
nion	62,434	102,650	75,301	1	85,370	128,056	94,300	1	74,739	112,108	vacant	1
ance	46,068	73,716	64,008	1		1	199,402	2	60,000	95,988	88,116	1
/ake	79,400	135,100	103,272	1	106,600	165,000	163,618	1	106,600	165,000	163,618	1
/arren	47,273	75,859	60,000	1	60,333	96,816	66,000	1	60,333	96,816	66,300	1
/ashington	44,016	53,496	62,904	4	75,939	153,220	101,410	3	60,192	84,924	82,908	1
/atauga	n/a	T	1	 	n/a	1	<u> </u>		70,627	109,470	91,677	1
/ayne	63,595	99,187	76,214	1	77,300	120,562	87,456	1	63,595	99,187	87,666	1
	n/a	T	 	 			85,827	1	· · · · · · · · · · · · · · · · · ·	<u> </u>	75,750	1
riikes	47,652	80,580	73,500	1	69,324	117,240	92,978	1	69,324	117,240	119,190	1
		+		1	n/a	1	- 		n/a		1	
Vilkes Vilson 'adkin	n/a	1										
Vilson adkin	n/a n/a				n/a				151.546	77.060	64.054	11
/ilson adkin ancey	n/a				n/a 83.988	132.816	105.000	3	51,546 n/a	77,060	64,054	1
'ilson adkin					n/a 83,988 75,939	132,816 153,220	105,000 101,410	3 3	51,546 n/a n/a	77,060	64,054	1

January 1, 2012						l ilanam	Dranah Mana			1:6	Assistant			
	Librar		Min	May	Actual		Branch Mana		Astual		Assistant	Min	Max	A
ounty lamance	No.	Level	Min. \$34,986	Max. \$55,979	Actual \$34,992	No.	Min. \$30,660	Max. \$49,053	\$35,820	No. 4	Level	Min. \$22,530	Max. \$36,045	Avg. \$23,344
exander			27,871	38,421	28,569	1	27,871	38,421	27,874	4	+	24,032	33,129	26,693
lleghany		-	n/a	30,421	20,309	+'	n/a	30,421	21,014	 	+	n/a	33,129	20,093
nson	1		27,021	39,888	27,024	+	n/a	+		3	+	24,887	36,738	24,889
she			n/a	39,000	21,024		n/a	-		- 3	-	n/a	30,730	24,009
very			n/a				n/a	-				n/a		
eaufort			n/a			-	n/a			 	-	n/a		
ertie			n/a			-	n/a				-	n/a		
laden	2		24,656	34,402	30,779	1	32,167	40,746	40,746	6		22,644	28,057	25,228
runswick	2		n/a	34,402	30,779	5	39,540	63,263	44,373	11		25,206	40,329	28,850
uncombe			n/a			13	34,041	51,988	44,373	9	-	23,899	36,610	27,360
			34,301	E2 166	26 700	113			40,102	1	-			
urke	2			53,166	36,788		37,815	58,616	00.045	6		22,109	34,270	23,254
abarrus	5		41,290	63,723	48,107	2	50,186	77,477	66,615	13		29,337	45,302	35,152
aldwell	3		34,236	57,061	36,772		n/a			6		24,074	40,124	27,764
amden						+	1-7-			 	ļ			
arteret			n/a				n/a			 	ļ	n/a		
aswell	— <u> </u>		07.045	50.004	00.000	1	104 400		25.004	ļļ ₆	ļ		20.410	00.544
atawba	5		37,915	58,834	38,802	3	34,402	53,352	35,664	9	ļ	23,266	36,116	26,541
hatham	2		39,447	58,282	42,000	2	30,909	45,666	33,685	8		25,427	37,568	27,200
herokee			n/a				n/a					n/a		
howan			n/a				n/a					n/a		
ay			n/a			<u> </u>	n/a			ļ		n/a		
leveland	2		30,858	48,132	33,882	<u> 1</u>	25,590	39,906	29,424	4		25,590	39,906	29,424
olumbus			n/a			5	24,762	49,727	32,308	2		19,562	38,988	19,794
raven			n/a				n/a					n/a		
umberland	13		37,025	62,313	39,563	8	40,524	74,646	46,248	42		21,433	36,071	22,409
urrituck			n/a			3	30,929	42,656	33,608	6		25,571	35,190	27,417
are	3		32,336	62,647	40,070	3	28,013	47,017	38,176	7		24,270	38,833	27,133
avidson	1	level III	40,775	61,163	50,928	3	31,973	48,044	39,304	7		21,629	32,443	27,036
	3	level II	38,884	58,327	42,978									
	1	level I	35,221	52,831	42,978									
avie	2		36,601	56,761	39,861		n/a			2		24,771	38,417	31,546
uplin	ĺ		n/a				n/a			9		18,394	44,840	25,250
urham	27		36,472	62,791	41,504	3	46,687	80,374	64,775	12		24,567	42,298	29,262
dgecombe			n/a				n/a					n/a		
orsyth	23		34,206	55,584	36,923	1	42,543	69,133	61,963	38		25,538	41,500	28,938
ranklin	2		36,242	51,773	37,686	1	33,061	47,230	36,753	4		28,806	45,110	32,284
aston	5		34,901	54,111	42,058	8	32,587	50,520	40,325	7		23,126	35,853	30,313
ates			n/a				n/a					n/a		
raham														
ranville	1		31,470	55,514	39,162		n/a			1		24,644	43,473	26,423
reene			n/a				n/a					n/a		
uilford			n/a				n/a					n/a		
alifax			n/a			3	29,630	48,099	25,570	1		18,975	30,755	21,991
arnett	3		36,896	57,189	41,817	6	29,892	46,333		2		23,218	35,988	27,961
aywood	3		37,505	61,437	45,087	1	32,866	57,259	34,998	9	asst/tech	20,066	39,197	27,587
enderson	6		36,075	55,907	41,080	9	26,364	40,833	32,942	14		22,523	34,925	25,597
ertford			n/a			7			27,000	1				36,000
oke			n/a			1	26,462	37,389	29,939	5	1	24,001	33,913	25,124
yde						1	 	1			1	1		<u> </u>
edell			37,274	57,812	47,121	1	44,620	69,207	56,408	 	1	28,459	44,140	38,772
ackson		+	- 			1	†	+		 	1	1		,··- <u>-</u>
hnston	2		35,783	52,815	36,011	+	n/a	+		5		22,051	32,548	22,051
nes	- -	+	n/a	52,510		1	n/a	+		+ -	1	n/a	02,510	,
ee	1	-	41,538	58,153	41,538	-	n/a	+	-	2	1	25,329	35,460	26,798
noir		-	n/a	00,100	71,000	+	n/a	+		 	+	n/a	00,400	20,730

January 1, 2012						<u> </u>	<u> </u>			1	<u></u>			
	Libraria					4	ry Branch Ma				Assistant			
County	No.	Level	Min.	Max.	Actual	No.	Min.	Max.	Actual	No.	Level	Min.	Max.	Avg.
Lincoln			n/a			3	\$30,755	\$43,918	\$31,945	8		\$24,025	\$36,652	\$25,524
McDowell	1		\$31,644	\$46,516	vacant	1	47,100	69,231	50,118	1 1		28,650	42,112	32,850
Macon			n/a				n/a					n/a		
Madison			n/a			2			26,940	2				18,283
Martin			n/a				n/a					n/a		
Mecklenburg	58		4,116	93,404	\$51,471	17	50,081	93,404	70,252	67		24,630	56,848	30,431
/litchell			n/a				n/a					n/a		
Montgomery														
/loore			n/a			1	32,093	50,386	37,483	10		22,808	35,809	27,411
lash			n/a				n/a					n/a		
lew Hanover	7		48,942	75,109	54,426	2	58,094	89,086	64,546	12		29,224	44,866	33,440
lorthampton			n/a				n/a					n/a		
Onslow	4		42,158	67,453	56,869	3	38,978	62,364	45,248	15		20,810	33,297	26,647
Drange	6		38,615	61,730	41,514	2	44,781	71,588	46,622	8		28,712	45,900	32,621
Pamlico	1		n/a				n/a					n/a		
asquotank	1		n/a				n/a			9	†	21,099	31,311	24,425
Pender	1		n/a			1	44,522	71,236	46.748	1	1	27,333	43,733	28,426
erquimans			n/a			+	n/a			 	†	n/a		
Person	2		35,046	54,321	38.089	1	35.046	54,321	41,616	1 1		27,538	42,684	28,932
Pitt	- 		n/a		10,000	+	n/a		,	1	1	n/a		
Polk	0		26.716	43.777		4	24.231	39.705	27.200	5		19.936	32.667	24.003
Randolph	6		34,341	52,603	39.063	2	39,437	60,736	43,347	++	†	part-time		\$9,47/hr
Richmond	+		n/a			2	27.678	40,276	31,857	7	+	21,869	31.857	21,869
Robeson	+		n/a			+	n/a			 	<u> </u>	n/a		
Rockingham	2		36,809	55,214	44.802	3	38,522	57,783	46,577	17	+	21,703	37,224	25,150
Rowan	3		37,835	60,064	38,840	1	36,016	44,715	43,848	6	+	22,039	34,969	23,958
Rutherford	1		32,276	48,630	32,276	1	30,711	57,182	37,982	1 1	 	23,955	36,094	23,955
Sampson	+		02,270	10,000	02,270	+		01,102	- 01,002	++:	+			20,000
Scotland	+	-	n/a				n/a			3	 	21,336	32,988	22,552
Stanly	3	-	36,977	55,467	46,664	4	30,921	46,333	34,112	11	-	22,546	33,819	29,153
Stokes	-	-	n/a	33,407	40,004		n/a	40,333	34,112	+		n/a	33,619	29,133
Burry			n/a			+	n/a			+	+	n/a		
Swain	+	+	n/a			+	n/a			+	 	n/a		
	3	+	34,361	51,524	39,663		n/a			4	+	26,500	39,741	27,705
ransylvania	ا ا	-	n/a	31,324	39,003		n/a			+	+	n/a	39,741	21,105
yrrell Jnion	7	-	36,762	57,620	41,375	6	30.759	52.747	37.286	27	+	24.617	50.434	31.962
/ance	2	-	30,762	51,840	36,696	- 0	n/a	32,141	31,200	6	-	20,868	41,592	27,020
vance Vake	58		35,500	60,500	45,117	32	17/a 43,500	74,000	59,240	49		20,868	38.950	33,195
	98			00,500	40,117	32		74,000	39,240	3				
Varren			n/a	44.504	20.500		n/a			3		23,876	38,314	25,620
Vashington	1		36,685	44,591	38,520		n/a				-	n/a		
Vatauga	-		n/a	FF 604	00.007		n/a	FF 001	20.007	 	ļ	n/a	100.050	
Vayne	3		35,412	55,231	36,297	2	35,412	55,321	36,297	8		25,167	39,252	27,201
Vilkes		-	n/a		1.000	<u> </u>	n/a	11.050		1	-	n/a	J	
Vilson	3		43,416	73,392	52,929	5	24,768	41,856	27,572	1		32,760	55,416	35,065
/adkin			n/a				n/a					n/a		
/ancey	1		n/a				n/a					n/a		




Greene	ATI 100	2100.001	\$48,766			n/a	000.055	0.40.40.4	2	deputy	\$19,951	\$27,768	\$24,801
Guilford	\$74,136	\$126,031	103,117	2	assistant	\$37,444	\$63,655	\$42,121	18	deputy	32,345	54,987	39,195
Halifax	51,182	83,085	76,165	1	assistant	25,527	41,438	34,823	3	deputy II	23,112	37,518	28,945
				ļ		1.0.10=	20.010	10.10=	1 1	deputy I	20,925	33,969	23,112
Harnett	53,893	83,534	73,395	1	Sr. Asst.	40,137	62,212	40,137	2	senior deputy	27,477	42,589	32,348
				3	assistant	31,177	48,324	38,073	2	deputy	26,344	40,833	30,296
Haywood	42,799	64,200	61,324			n/a			3	deputy	23,931	35,896	27,785
Henderson			64,170			n/a			2	deputy II	25,350	39,273	33,501
11. (6)	00.400	50.440	50.404	ļļ		1.,			2	deputy I	24,356	37,791	26,111
Hertford	38,139	59,116	52,434			n/a			2	deputy	21,237	32,918	21,662
Hoke	37,234	52,611	52,611			n/a			1 1	deputy II	27,785	39,259	31,436
									1	deputy I	26,462	37,389	27,122
Hyde				- 						 			
Iredell	48,820	75,720	57,268	1 1	assistant II	31,137	48,294	48,294	1 1	deputy II	26,011	40,343	31,282
laakaan				1	assistant I	28,459	44,140	40,149	4	deputy I	23,773	36,873	32,227
Jackson	E0 000	06.276	75 100	-	assistant	24.256	46 205	26 704	+- -	donutr	20.745	40.004	20.044
Johnston	50,888	86,376	75,102	2	assistant	31,356	46,285	36,781	3	deputy	28,715	42,384	28,944
Jones	41,424	52,281	41,424	 		n/a	40.444	00.474		deputy	23,993	29,883	23,993
Lee	40.000	70 500	63,642	1	assistant	33,174	46,444	33,174	2	deputy	27,712	38,798	30,264
Lenoir	43,399	76,583	56,944	1	assistant	25,010	44,134	28,297	3	deputy I	21,791	38,452	24,321
Lincoln	61,402	93,673	66,153	1	assistant	33,947	51,789	45,739	1 1	deputy III	30,755	46,918	41,437
M.D	40.040	00.070	44.044	ļļ		1.,			2	deputy I	26,520	40,458	30,912
McDowell	42,642	62,676	44,814	ļļ		n/a			2	deputy II	22,344	32,442	22,626
			=======================================						1 1	deputy I	20,222	29,737	20,232
Macon	36,063	54,095	53,134	1 1	assistant	25,629	38,445	26,398	2	deputy	21,085	31,627	21,717
Madison	10.100	04.700	43,313	1	assistant	00.070	00.400	30,177	1 1	deputy	04.000	04.050	26,848
Martin	40,490	64,728	57,209	2	assistant	23,870	38,162	27,080	1	deputy	21,863	34,953	21,883
Mecklenburg	78,973	133,266	88,844			n/a	00.540	07.000		1	n/a	00.540	00.054
Mitchell	42,581	60,839	53,367	1	assistant	25,578	36,540	27,926	1	deputy	25,578	36,540	30,651
Montgomery	50.400	00 707	04.070	 	-1-1-1	05.000	55.554	44.040			00.440	45 700	00.404
Moore	59,100	92,787	84,079	1 1	chief asst.	35,383	55,551	41,946	3	deputy III	29,110	45,702	36,491
NIb	E4 400	00.004		1 1	assistant	32,093	50,386	40,283	4	deputy II	26,403	41,453	33,088
Nash	51,496	82,394	vacant	1	assistant	29,848	47,757	35,301	3	deputy I	25,174	40,278	29,173
New Hanover	48,942	75,109	56,474	2	assistant	41,205	63,190	45,284	1 1	deputy-zone 2	29,806	45,718	33,127
NI - utla - usus taus	-1-								11	deputy-zone 1	29,224	44,866	35,110
Northampton	n/a	07.450	40.450	 		n/a	47.000	20.500	3	deputy	21904	38,650	24,605
Onslow	42,158	67,453	42,158	1 1	sr. asst.	29,620	47,392	30,580	2	deputy	26,332	42,131	26,332
0.000	2/2			3	assistant I	27,385	43,816 61,730	34,275 39,323	110	donut II	20.465	48,225	20 522
Orange	n/a			2	assistant	38,615			10	deputy II	30,165		32,533
Dandiaa	22.000	50.540	40.000	1 1	leadworker	31,693	50,665	vacant	1 1	deputy I	28,712	45,900	vacant
Pamlico	33,000	56,546	42,689	1 1	assistant	23,284	41,347	27,962		 	n/a	00.000	00.700
Pasquotank	46,420	64,988	52,729	1 1	assistant II	27,429	38,401	31,066	3	deputy II	23,631	33,083	26,783
D	10.710	74 700	40.740	1	assistant I	27,429	34,856	37,350		 		44.050	
Pender	46,749	74,798	46,749	1	assistant II	30,135	48,215	30,135	1	deputy II	26,031	41,650	part-time
D	20.405	F4 077	50.000	2	assistant I	28,700	45,919	28,987	 		04.000	20.040	04.000
Perquimans	36,105	54,677	50,803	1 1	assistant	23,249	35,210	30,415	1 1	deputy	21,290	32,243	24,060
Person	46,430	71,967	53,508	1	assistant	28,667	44,434	35,719	2	deputy	26,453	41,002	31,471
Pitt			58,368	1	assistant II	38,048	60,136	40,837	2	deputy IV	31,540	49,855	35,979
			1,000	ļ					2	deputy II	26,148	41,328	27,749
Polk	34,096	55,870	49,381	44		n/a			1 1	deputy II	24,231	39,705	30,261
			70.444		.,	101001	17.700	17.700	1	deputy	part-time	20.107	\$13.39/hr
Randolph	57,907	89,690	72,114	1	assistant	31,304	47,736	47,736	6	deputy II	26,104	39,437	29,775
<u></u>	10.5		10.55						0	deputy I	23,858	35,984	
Richmond	48,567	70,683	48,567	1		n/a	07.55=		3	deputy	21,869	31,857	28,121
Robeson	56,536	70,105	67,643	2	assistant II	30,636	37,987	36,717	1	deputy III	25,541	30,431	26,504

											204 406	200 056	004 700
	050.404		000 500				0.10.000	000.010	3	deputy I	\$21,493	\$26,652	\$21,780
Rockingham	\$52,401	\$78,602	\$66,566	1 1	assistant II	\$30,926	\$46,389	\$32,219	1 1	deputy II	25,929	38,894	30,582
					assistant I	29,557	44,336	29,557	3	deputy I	22,703	34,055	22,703
Rowan	56,071	89,009	56,071	2	assistant	29,590	46,967	34,809	6	deputy	24,305	38,580	27,855
Rutherford	50,476	76,055	63,914			n/a			1 1	deputy II	25,175	37,932	28,860
									2	deputy I	25,175	37,932	25,175
Sampson													
Scotland	43,812	61,908	50,808	1 1	assistant	25,536	36,084	27,504	2	deputy	21,336	36,084	21,840
Stanly	46,300	69,449	48,614	1 1	assistant	28,231	42,346	28,566	3	deputy	22,546	33,819	22,546
Stokes	45,057	73,368	53,361	1 1	assistant	25,019	40,739	28,822	1 1	deputy	23,131	37,665	25,566
Surry	no data			1	assistant II	28,728	47,328	41,352	4	deputy II	23,544	37,872	30,018
				1	assistant I	26,508	43,188	vacant	2	deputy I	21,612	34,776	25,740
Swain	no data			1 1	assistant	22,565	33,254	23,753	1	deputy	19,775	29,141	21,683
Fransylvania	50,752	76,128	58,511	1	assistant	32,214	48,301	32,975	3	deputy	25,233	37,849	26,923
Tyrrell			40,322	1	assistant			26,919			n/a		
Jnion	50,174	75,260	71,750	3	assistant III	35,165	52,747	41,577	3	deputy III	28,113	42,171	31,006
				1	assistant I	29,409	44,144	34,855	1	deputy I	24,617	36,926	vacant
/ance	42,192	67,500	42,192	1	assistant	27,168	43,464	28,320	2	deputy	22,788	36,456	25,530
Vake			112,992	1	assistant	48,100	82,000	77,287	26	deputy	25,500	43,100	32,590
Varren	42,878	68,808	47,562	1	assistant	23,876	38,314	vacant	2	deputy	21,657	34,752	21,657
Vashington	36,216	52,368	47,472	1	assistant	23,148	33,504	26,856			n/a		
Vatauga	49,663	76,977	63,319			n/a			3	deputy III	31,979	49,568	38,371
Vayne			57,400	2	assistant	26,426	41,214	36,438	4	deputy II	25,167	39,252	33,011
									2	deputy I	21,740	33,407	21,740
Vilkes	43,646	67,651	60,789	1	assistant	25,888	40,126	30,412	3	deputy	22,044	34,168	24,527
Vilson	47,652	80,580	74,142	1	assistant II	37,716	63,792	47,040	2	deputy IV	25,932	43,872	30,070
									1	deputy III	23,604	39,936	26,046
⁄adkin	42,915	64,373	58,796			n/a			2	deputy	28,159	42,239	36,517
/ancev	42,407	63,398	59,241	1	assistant	24,794	37,067	28,042	1	deputy	21,418	32,020	25,664

January 1, 2012	1				1			1 1	1	li .		1	
		Recreation Di	rector	Recre	ation Program	Supervisor		Senior Cer	nter Superviso	or	Nutrition F	Program Supe	rvisor
County	Min.	Max.	Avg.	No.	Min.	Max.	Avg.	Min.	Max.	Avg.	Min.	Max.	Avg.
lamance	\$49,754	\$79,606	\$66,494		n/a		J	n/a		-	\$38,206	\$61,131	\$58,000
lexander	35,675	49,180	37,482	2	\$25,250	\$34,807	\$25,881	\$29,282	\$40,366	\$34,807	17,009	23,447	17,871
lleghany	33,663	50,494	33,663		n/a			n/a			n/a		
nson	44,270	65,351	50,853	2	31,855	47,024	31,856	39,130	57,764	44,368	30,571	45,128	30,574
she	41,019	57,957	41,088	3	26,721	44,793	28,381	n/a	07,704	77,000	n/a	10,120	00,014
very	36,790	51,304	38,652	1 1	29,075	40,546	38,615	38,262	53,357	51,991	17,234	24,033	20,677
eaufort	n/a	01,004	00,002	 	n/a	140,040	00,010	n/a	00,007	01,001	n/a	24,000	20,011
ertie	39,310	56,029	39,310	1	26,911	39,726	26,911	37,690	55,637	39,358	20,904	30,859	22,945
laden	43,434	55,019	vacant	2	27,159	34,402	28,065	32,167	40,745	32,168	37,175	49,378	49,378
	55,665		74,364	5	37,748	60,397	45,218		40,745	32,100		49,376	49,376
runswick		89,066	74,304	5		00,397	45,210	n/a			n/a		
uncombe	n/a	74.040	50.400	 	n/a	50.000	04.040	n/a	07.057	40.004	n/a	04.005	
urke	48,266	74,812	52,160	1 1	32,666	50,633	34,340	43,778	67,857	48,931	20,055	31,085	040.44//-
abarrus	58,101	89,676	79,387	 	39,325	60,693	39,325	 		\$12.78/hr			\$12.11/hr
aldwell	n/a			 	n/a	-		n/a			n/a		
amden	44.055	74 /51	50.057	 	00.001	10.100	00.001	 			00.000	00.007	00.500
arteret	44,657	71,451	50,657	1	30,691	49,106	30,691	n/a			23,998	38,397	32,500
aswell				 							10.55		
atawba	n/a			ļ	n/a			25,646	39,817	26,686	43,894	68,103	53,602
hatham	41,420	61,196	51,935	2	30,909	45,666	35,238	47,948	70,842	58,300	n/a		
Cherokee	34,340	55,315	44,827		n/a			31,811	50,541	33,325	22,187	33,659	26,515
Chowan	51,796	93,018	vacant	1	27,470	49,330	40,584	³ 36,814	66,107	40,584	n/a		
lay			41,174		n/a					31,203			17,797
leveland	n/a				n/a			n/a			n/a		
Columbus	34,757	70,591	40,905		n/a			n/a			n/a		
raven	49,769	100,551	69,105	2	35,849	72,419	39,413	37,568	75,895	vacant	20,417	41,258	24,648
Cumberland	n/a				n/a			n/a			n/a		
urrituck	45,214	62,660	52,712	2	29,142	40,154	32,000	39,858	55,160	44,730	n/a		
are	60,226	96,358	90,589	3	39,155	68,938	50,294	45,198	72,316	61,888	n/a		
avidson	49,521	74,282	65,099	1	36,994	55,490	42,607	33,566	50,348	36,298	27,656	41,484	30,954
avie	n/a				n/a			38,431	59,599	47,474	21,398	33,187	25,920
Ouplin	36,064	64,042	37,520		n/a			43,690	78,067	54,660	34,662	61,555	35,355
urham	n/a				n/a			n/a			n/a		
dgecombe	n/a				n/a			n/a			n/a		
orsyth	79,698	129,510	102,398	3	27,299	44,361	33,182	n/a			43,715	71,037	61,859
ranklin	43,549	62,213	45,754	 	n/a	+,	30,.32	49,982	71,403	51,232	n/a	1 .,557	
Saston	52,672	81,653	73,738	2	34,901	54,111	38,174	42,876	66,466	48,235	n/a		
ates	n/a	01,000	10,100	† -	n/a	101,111	30,117	n/a	00, 100	10,200	n/a		
Graham	11/10			 	11/4	-		I III d			11/4	-	
Granville	n/a			1	n/a	+		38,246	67,466	62,720	n/a		
Greene	30,727	42,849	39,701	-	n/a			32,265	45,003	33,748	n/a		-
Guilford	n/a	42,049	39,701		n/a			n/a	45,005	33,740	n/a		-
lalifax	n/a	90,000	49.442	 	n/a	-		n/a			n/a	E0 403	40.600
larnett	51,671	80,090	48,442		n/a	40.000	27.000	n/a			32,518	50,403	40,699
laywood	37,505	56,259	46,070	1 1	28,539	42,808	37,000	n/a			n/a	00.000	FC 007
lenderson	47,444	73,574	67,037	4	32,078	49,686	39,829	n/a	40.005	44.700	40,560	62,888	56,927
ertford	n/a		20.004	 	n/a			31,377	48,635	44,799	n/a		
oke	57,762	81,617	62,204	1 1	35,461	50,106	35,461	35,461	50,106	38,188	7,785	9,732	8,271
lyde				ļļ.				1			ļ		
edell	55,872	86,657	74,243	1	35,635	55,270	38,595	n/a			n/a		
ackson								1					
ohnston	n/a				n/a			n/a			n/a		
ones	n/a				n/a			n/a			n/a		
ee	56,908	79,672	63,474	4	36,296	50,815	36,297	n/a			n/a		

County Salaries in North Carolina 2012

January 1, 2012				1 1									-
	Parks and	Recreation Di	rector	Recre	eation Progra	m Supervisor		Senior Cer	nter Superviso	or	Nutrition F	Program Supe	rvisor
County	Min.	Max.	Avg.	No.	Min.	Max.	Avg.	Min.	Max.	Avg.	Min.	Max.	Avg.
Lenoir	n/a				n/a			n/a			n/a		
Lincoln	\$61,402	\$93,673	\$66,153		n/a			\$39,369	\$60,060	\$42,415	\$39,369	\$60,060	\$43,482
McDowell	42,642	62,676	35,832	1	\$23,484	\$34,518	\$24,990	40,566	59,638	41,592	31,644	46,516	32,040
Macon	36,063	54,095	45,515		n/a			n/a			n/a		
Madison			34,555		n/a					43,658	n/a		
Martin	n/a				n/a			33,957	54,287	36,568	n/a		
Mecklenburg	112,800	195,811	146,730	15	43,233	93,404	51,623	n/a			46,960	93,404	66,846
Mitchell	36,404	52,005	42,559		n/a			37,860	54,086	47,249	n/a		
Montgomery													
Moore	45,158	70,899	56,395		n/a			n/a			27,723	43,526	32,380
Nash	42,690	68.304	47,001	3	31.146	49.834	33.292	33.915	54.264	35.611	29.848	47.757	32.383



										,		
Iredell	1	\$39,068	\$52,589	\$40,972		\$29,767	\$46,170	\$30,365		n/a		
Jackson												
Johnston		n/a				n/a				n/a		
Jones		n/a				n/a				n/a		
Lee	1	33,174	46,444	40,064		n/a			1	\$34,700	\$48,580	\$39,551
Lenoir		n/a				n/a			2	27,416	48,378	39,033
Lincoln	1	35,666	54,411	37,020	3	24,025	36,652	24,630	1	30,755	46,918	31,528
McDowell		n/a				n/a			1	25,938	38,139	29,010
Macon		n/a				n/a				n/a		
Madison		n/a				n/a			2			40,898
Martin		n/a				n/a			1	32,507	51,968	47,079
Mecklenburg	11	34,313	93,404	41,662	32	23,083	47,720	30,809		n/a		
Mitchell		n/a				n/a				n/a		
Montgomery												
Moore		n/a			1	15,438	24,237	18,030	2	37,152	58,329	45,842
Nash		n/a			1	25,174	40,278	25,174	3	33,915	54,264	43,781
New Hanover	5	41,205	63,190	46,477		n/a				n/a		
Northampton		n/a				n/a			1	33,979	59,959	34,829
Onslow	1	33,318	53,309	33,318	14	23,409	37,454	27,269	1	37,478	59,965	41,695
Orange	1	38,615	61,730	47,483	3	31,693	50,665	33,786	3	34,984	55,925	39,708
Pamlico	1	23,749	42,174	28,362		n/a			2	23,749	42,174	28,362
Pasquotank		n/a			†	n/a			† †	n/a		
Pender		n/a				n/a				n/a		
Perquimans		n/a			1	17,853	27,035	19,683	1	24,295	36,792	26,148
Person	1	42,844	66,408	vacant	1	28,667	44,434	30,361		n/a		
Pitt		n/a	- 00,100		 	n/a	1.,,		2	34,644	63,021	41,450
Polk	1	30,925	50,674	39,587	2	25,442	41,690	27,064	2	25,442	41,690	32,731
Randolph		n/a	00,011		-	n/a	11,000	27,001	+ 	27,290	41,371	29,910
Richmond		n/a			 	n/a			 	26,400	38,420	28,326
Robeson	1	33,682	41,766	40,419		n/a			1 1	32,159	39,877	32,159
Rockingham		n/a	11,700	10,110		n/a			1 1	32,326	48,489	33,296
Rowan	1	34,293	54,437	50,819	4	23,144	40,528	27,590	1 1	02,020	10,100	36,000
Rutherford	1	39,372	59,323	52,393	 	n/a	+0,320	21,000	 	30,711	46,274	30,711
Sampson		33,372	03,020	52,535	+	11/4			++'	30,711	70,277	30,711
Scotland	1	36,600	51,708	40,404		n/a			1	36,600	51,708	37,512
Stanly		n/a	31,700	40,404		n/a				n/a	31,700	37,312
Stokes		n/a			1	18,281	29,768	20,194		n/a		
	- 4	part-time		29,424		n/a	29,700	20,194	1	28,728	47,328	31,320
Surry				29,424					1 1			26,532
Swain		n/a				n/a	20.704	22.526	1 1	24,641	36,313	
Transylvania		n/a			1	21,801	32,701	32,526	1	43,846	65,769	48,219
Tyrrell		n/a	E0 747	40 FF0	1 12	n/a	46 400	24.070		n/a		
Union	1	35,165	52,747	43,550	3	29,409	46,138	31,970		n/a		
Vance		n/a	FF 750	44.000	 	n/a	20.050	20.775	 	n/a	70.000	04.445
Wake	9	32,750	55,750	41,836	/	23,050	38,950	30,775	3	42,300	72,200	61,145
Warren		n/a			1	23,876	38,314	23,876	1	30,474	48,902	31,390
Washington		n/a				n/a			1	25,956	37,536	28,620
Watauga		n/a				n/a			1	31,979	49,568	36,058
Wayne		n/a				n/a			3	29,134	45,439	39,397

Wilkes	n/a	3	\$29,204	\$45,266	\$25,769	1	\$38,690	\$59,970	\$46,410
Wilson	n/a	+	n/a	ψ10,200	Ψ20,7 00	1	31,260	52,872	41,175
Yadkin	n/a	2	26,861	40,292	34,470	1	40,954	61,431	40,811
Yancey	n/a		n/a				n/a		

January 1, 2012		1	, r unt One.	Sheriff, Chief Deputy and Deputies	, una B	1	i conona i osi			1	-	-	-	+	 	+
anuary 1, 2012	Sheriff	ļ		Chief Deputy and Deputies	+	+	-	-	Detention/Correctional Position	ons				Policy Data	ļ	-
ounty	Min.	Max.	Actual	Title	No.	Min.	Max.	Avg.	Title	No.	Min.	Max.	Avg.		Court Time	Cars
amance			\$89,763	chief	1	\$51,992	\$83,189	\$73,150	detention admin.	1	\$47,611	\$76,180	\$63,346	40	paid	yes
		+	1	major	2	47,611	76,180	58,093		5	39,926	63,879	42,325		F =	1
	_	1	1	captain	2	43,599	69,758	57,987		48	33,480	53,568	34,654	-	 	
				lieutenant	10	39,926	63,879	48,508		17	32,037	51,261	32,821			1
				sergeant	22	36,561	58,498	43,515		20	30,660	49,053	31,648			
		<u> </u>		corporal	19	34,986	55,979	40,884			<u> </u>			<u> </u>	 	
		†	1	deputy III	42	33,480	53,568	37,552						+	 	†
		1	1	deputy II	111	32,037	51,261	34,314		 				-	·	†
		†	1	deputy I	10	30,660	49,053	33,124						+	†	1
exander	55,644	76,706	69,492	4 chief	1	39,380	54,286	46,811	detention admin.	1	29,282	40,366	38,421	42	comp time	yes
	100,011	1. 5,1. 55	100,100	captain	1	33,958	46,812	44,557	detention officer	7	24,032	33,128	26,728	+	,	1
				detective/investigator	4	32,321	44,555	37,328			, , , , , , , , , , , , , , , , , , , ,					
	_	 	1	DARE officer	1	29,282	40,366	33,958						+	 	1
				sergeant	4	29,282	40,366	33,161	1	1						+
		<u> </u>	1	deputy	111	29,282	40,366	30,273	·	 				+	 	
lleghany	47,366	71,050	48,313	5 chief	1	32,060	48,090	42,548	detention admin.	1	30,533	45,799	33,379	no data	paid	yes
iogilariy	117,000	1.1,000	10,010	lieutenant	1	30,533	45,799	31,144	detention officer	8	22,784	34,176	23,582	- Ino data	Puiu	1,00
				sergeant	1	27,694	41,541	28,248	1	_	22,70	0.,	20,002			
		1		detective/investigator	1	27,694	41,541	28,248		+	+		-	-	1	1
		 	 	deputy	5	25,120	37,679	25,357		+	+	-		+	 	+
nson	55,665	83,649	73,674	major	2	48,067	70,956	48,068	detention admin.	2	31,855	47,024	33,748	42	paid	yes
	100,000	100,040	. 0,0,7	captain	13	46,130	68,096	46,130		5	28,156	41,563	28,159	+**	Pulu	1,00
		 	 	lieutenant	2	39,130	57,764	39,133	detention officer	10	27,201	39,888	27,809	+	 	+
		 	 	patrol shift supvr.	4	33,193	48,999	34,394	1	1.0	,	00,000	27,000	+	 	+
		l	-	detective/investigator	1	31,855	47,024	35,072		1	+	-		-		1
		 	 	investigator	15	29,338	43,309	33,748		+	+	+	-+	+	 	+
		 	 	deputy	13	28,156	41,563	30,650		+	+					+
she	65,838	93,027	78,261	major	113	50,916	71,943	68,478	detention admin.	1	39,297	55,527	43,377	48	paid	yes
5110	00,000	100,021	70,201	captain	1	44,736	63,210	61,668	detention shift supvr.	1	31,701	44,793	38,625	170	paid	yes
				lieutenant	1 2	39,297	63,210	50,002	iailer	17	29,106	41,124	29,452		ļ	
		-	-	sergeant	6	34,551	48,816	39,220	Janei	17	29,100	41,124	25,452	-	ļ	-
		-	-	detective/investigator	3	31,701	50,967	36,103						-	-	-
			ļ	deputy	10-	31,701	44,793	32,370								
1001	52,364	73,022	55,652	chief	1	38,262	53,357	46,091	detention admin.	1	36,790	51,304	44,318	48	paid	yes
very	32,304	73,022	33,032	lieutenant	+	35,375	49,331	40,585	detention shift supvr.	1	30,238	42,167	33,039	140	paid	yes
						32,706	45,608	35,189	detention officer	- -	26,882	37,488	27,941			
	_			sergeant detective/investigator	12	31,448	43,854	37,543	determon onicer	ļ′	20,002	31,400	27,941	-	-	
				deputy	13	27,957	38,985	30,422					_			
			ļ	deputy	113	21,931	30,903	30,422								
eaufort	73,437	102,812	92,124	chief		59,520	83,328	75,424	detention admin.	1	45,603	63,844	49,000	42	paid	yes
cauloit	73,437	102,012	32,124	major		49,778	69,689	63,733	detention officer	18	30,294	42,412	44,703	42	paid	yes
		 		captain	12	45,603	63,844	56,723	deterition officer	10	30,234	42,412	44,703		 	
		ļ	ļ	lieutenant	3	44,211	61,895	45,540		 					 	
		-	-	sergeant	5	37,253	52,154	39,011			_			-		-
	_			DARE officer	1	33,078	46,309	44,703						-	ļ	-
			ļ	corporal	6	33,078	46,309	35,668								+
		 	ļ							 					 	
		 	ļ	detective/investigator	10	33,078	46,309	38,048		+	+			-	 	+
ortio	EE CEA	01 274	63,296	deputy	20	31,686	44,360	33,656 42,251	n/o	+	+			- 42	loomo timo	1,000
ertie	55,054	81,271	03,280	division commander	12	41,000 36,136	60,523 53,343		n/a	 	+			42	comp time	yes
		-		corporal	1/2			36,136		1					-	-
		ļ		school resource officer	7	34,644	51,142	34,644 32,085		 	+				ļ	
adon		ļ	70.400	deputy 5 chief	- 1/	31,847	47,012		detention admir	4	20 660	E0 255	45 204	- 42	lagid	1,00
aden		+	70,499	5 chief		42,166	53,416	54,344	detention admin.	1	39,669	50,255	45,394	42	paid	yes
		ļ	ļ	captain	17	38,409	48,664	44,399	jailer III	1	29,658	37,565	34,267		ļ	
		ļ		lieutenant	3	35,912	45,504	42,962	jailer II	3	25,902	32,803	29,157	+	 	
	_	-	-	sergeant	1/	34,652	43,913	38,128	jailer I	/	24,635	31,209	25,906		-	-
		ļ	-	corporal	6	33,415	42,326	36,619		1	-			-	ļ	1
		ļ		investigator	100	34,652	44,686	38,021		ļ					ļ	·
aiali	60.000	1111 000	00.004	deputy	20	29,658	37,565	30,702	detection oder!-	1	40.400	77.500	60.050	140		
unswick	69,999	111,998	92,604	° chief	11	55,665	89,066	88,132	detention admin.	17	48,499	77,598	69,256	40	paid	yes
		ļ		captain	4	48,499	77,598	66,340	detention lieutenant	17	43,124	68,998	57,476		ļ	4
		ļ		lieutenant	5	43,124	68,998	59,197	jailer II	/	30,581	49,928	34,224		ļ	
				patrol shift supvr.	7	37,748	60,397	44,171	jailer I	55	28,790	46,064	30,412			1
				sergeant	10	37,448	60,397	45,363								
				detective/investigator	20	37,748	60,397	43,632								
				deputy	59	32,373	51,797	35,929								
				DARE officer	2	32,373	51,797	35,460								
uncombe			111,577	5 chief	1	60,272	92,149	92,149	detention admin.	1	60,272	92,149	92,149	40	paid	yes
				major	3	60,272	92,149	92,149	detention shift supvr.	15	37,150	56,794	41,041			
				investigations commander	1	50,557	72,271	69,098	detention officer	110	32,526	49,774	37,775			
				captain	5	50,557	72,271	66,781								
		 	1	patrol commander	1	50,557	72,271	69,098		T					1	·

anuary 1, 2012																
	Sheriff			Chief Deputy and Deputies					Detention/Correctional Position					Policy Data		
unty	Min.	Max.	Actual	Title	No.	Min.	Max.	Avg.	Title	No.	Min.	Max.	Avg.	Avg Hrs/Wk	Court Time	Cars
		ļ		lieutenant	21 30	\$44,262	\$67,702	\$52,887							ļ	
		ļ	·	sergeant detective/investigator	21	37,150 37,150	56,794 56,794	42,587 42,065				_			ļ	+
		ļ		detective/investigator deputy	71	32,526	49,774	39,366								+
rke	\$61,602	\$95,484	\$66,804	major	1	48,266	74,812	53,771	detention admin.	1	\$41,694	\$64,624	\$43,826	43	paid	yes
	70.,000	1	1,000	investigations commander	3	43,778	67,857	45,136	detention shift supvr.	1	37,815	58,616	40,105	1.5		1,
		†	1	lieutenant	8	37,815	58,616	39,775	transport officer	1	28,218	43,740	29,661	†		1
		1		sergeant	10	34,301	53,166	36,038		14	26,874	41,656	27,516			1
				detective/investigator	12	32,667	50,634	34,341								
				deputy	35	29,830	45,927	32,333								1
barrus	77,859	120,186	100,319	chief	1	64,050	98,873	61,594	detention officer	101	32,339	49,941	32,457	42	paid	yes
				captain	4	50,187	77,477	70,231								
				lieutenant	12	45,520	70,272	58,694								
				sergeant	34	41,290	63,723	47,590								
		ļ	-	detective/investigator	18	41,290	63,723	44,804						_	ļ	
				deputy	109	33,949	52,425 52,425	38,957								-
ldwell	58,061	96,769	71,985	DARE officer chief	1	33,949 46,591	77,652	38,957 54,482	detention admin.	1	42,665	71,108	47,406	42	paid	1,00
iuweii	30,001	90,709	7 1,965	patrol commander	1	42,665	71,108	49,658		4	28,790	47,849	30,526	42	paiu	yes
		 	+	captain	1	42,665	71,108	47,969		23	26,290	43,817	28,428	+	 	+
			+	investigations commander	1	42,665	71,108	47,406	determent officer		20,230	70,017	20,720	+	 	+
		†	 	patrol shift supvr.	4	35,777	59,629	40,051						+	 	+
		 	+	lieutenant	4	35,777	59,629	37,751						1	 	+
		†	1	detective/investigator	8	30,001	50,002	34,500						1		+
				DARE officer	2	28,790	47,849	38,085								
				deputy	20	27,473	45,789	30,924								
mden																T
rteret	68,152	109,043	76,242	chief	1	56,471	90,354	57,560	detention admin.	1	38,798	62,077	45,827	40	comp time	yes
				captain	3	42,612	68,180	46,878	L	4	30,691	49,106	31,193			
				detective/investigator	7	37,022	59,235	42,803	asst. admin.	1	29,276	46,841	33,708			
				lieutenant	5	35,326	56,521	38,877		4	27,808	44,493	28,169			
				sergeant	1/	32,164	51,463	34,239	detention officer	21	25,153	40,245	25,899		ļ	-
		ļ		deputy DARE officer	19	29,276 32164	46,841 51463	32,068 33346							ļ	+
swell				DARE OILICEI		32104	01403	33340						-		+
itawba	71,512	110,952	100,000	major	1	56,024	86,932	70,000	detention officer	35	29,707	46,088	29,979	42	paid	ves
lawba	71,512	110,332	100,000	captain	3	48,399	75,093	53,587	determion officer		23,707	40,000	25,575		Paid	ycs
				lieutenant	12	43,894	68,103	48,764					_			1
		1	1	sergeant	14	39,817	61,781	42,108						 	1	+
			†	detective/investigator	7	39,817	61,781	41,532								+
		†	1	corporal	8	36,115	56,024	37,933						†	†	+
				investigator	7	39,817	61,781	41,532								1
				deputy	77	34,402	53,352	37,108								
atham	67,469	99,682	90,000	major	1	50,436	74,384	63,645	detention admin.	1	39,447	58,282	47,983	44	paid	yes
		<u> </u>		investigations commander	1	43,491	64,256	55,722		4	29,436	43,491	30,878			
		ļ		patrol commander	1	43,491	64,256	55,373	detention officer	13	26,699	39,447	27,568			
				captain	4	43,491	64,256	54,378								
				lieutenant	8	39,447	58,282	43,512								-
		 		sergeant	14	35,780	52,864	39,186	ļ					+	ļ	
		-		detective/investigator patrol shift supvr.	13	35,780 34,076	52,864 50,436	37,427 37,698			+	-	-	+	-	-
		 		DARE officer	5	34,076	50,436	35,827			-	-		+		+
		 	+	corporal	7	30,909	45,666	31,947	 					+	 	+
		 	+	deputy	26	29,436	43,491	30,862			-+			+	 	+
erokee		†	61,000	chief	1	38,669	63,271	49,289	detention admin.	1	37,200	60,512	48,856	40	both	yes
		†	3.,550	lieutenant	2	35,776	57,883	39,424		-	28,408	44,360	29,826	+	1	1,55
				sergeant	3	33,039	52,903	41,819		18	26,426	40,926	27,524			1
				corporal	2	30,587	48,317	30,813								
				detective/investigator	7	29,454	46,292	37,886						1		1
				deputy	9	29,454	46,292	30,039								\perp
owan			83,002	chief	1	35,059	62,958	59,962	detention admin.	1	33,390	59,962	vacant	40	paid	yes
				lieutenant	1	31,801	57,106	49,330	detention captain	1	30,285	54,384	35,059			
				sergeant	1	31,801	57,106	46,981		3	24,916	54,384	31,443			
				DARE officer	3	30,285	57,106	33,417	jailer	5	24,916	44,743	26,461			
				deputy	9	30,285	57,106	33,267								
у			37,500	sergeant	1			37,362	actorition during	1			23,672	42.5	no data	yes
			1	patrol commander	1			42,975	detention officer	13			25,108			
		ļ	ļ	detective/investigator	2	_		33,291						 		
		ļ	1	DARE officer	2	-		28,893						_	_	
	1	1		deputy	8	51,612	80,574	27,404 71,646	detention admin.		42,792	66,798	62,244	42	comp time	yes
veland	62,244	97,182	88,494	major												

anuary 1, 2012			1	Sheriff, Chief Deputy and Deputie	<u> </u>	1	1			-			_	+		+
,	Sheriff			Chief Deputy and Deputies		+			Detention/Correctional Posi	tions				Policy Data		-
ounty	Min.	Max.	Actual	Title	No.	Min.	Max.	Avg.	Title	No.	Min.	Max.	Avg.	Avg Hrs/Wk	Court Time	Cars
				patrol commander	1	\$42,792	\$66,798	\$58,044	detention officer	22	\$28,092	\$42,842	\$31,584			
				patrol shift supvr.	3	35,484	55,380	41,814	1							
				sergeant	6	32,310	50,442	38,994								
				investigator	7	30,858	48,132	36,342								-
			l	DARE officer	45	29,424 29,424	45,924 45,942	32,310 33,882					_	-		-
		ļ	l	deputy	45	29,424	45,942	33,002		-				+	ļ	-
olumbus	\$54.042	\$109,814	\$69,550	5 chief	1	42,236	85,896	54,182	chief jailer	1	33,106	67,215	42,800	no data	no data	no data
Jiumbus	Ψ54,542	Ψ103,014	ψ03,330	captain	3	36,487	74,139	45,015	sergeant	4	27,264	55,257	27,726	Tio data	no data	TIO Gata
				lieutenant	4	33,406	67,215	37,886	corporal	4	24,726	49,727	26,576	·		+
				patrol shift supvr.	5	30,041	60,941	37,144	detention officer	28	21,490	42,930	24,050			
				DARE officer	1	30,041	60,941	36,842								
				sergeant	6											
				detective/investigator	9	28,618	58,030	30,700								
				investigator	2	30,041	60,941	34,578								
			01.010	deputy	31	27,264	55,259	29,346			ooo	445 303				-
aven	_		91,242	5 chief	1	47,491	95,944	54,409	detention admin.	1	57,289	115,737	60,039	no data	comp time	yes
			ļ	captain lieutenant	S	45,313 37,568	91,553 79,541	62,951 47,967	detention shift supvr.	5 4	32,636 29,716	65,941 60,039	34,607 31,227	-	 	-
		 	 	sergeant	11	34,203	72,419	41,045	jailer I	32	27,055	54,663	27,924	+	 	+
		 	 	investigator	7	34,203	69,105	38,091	julioi i	- 52	21,000	37,003	21,324	+	-	+
		 		zone deputy	4	32,636	65,941	34,167						†	†	+
		†	t	DARE officer	2	34,203	69,105	35,886		+				1	 	+
				deputy	29	31,140	62,918	33,809								1
umberland			158,316	² chief	1	73,777	124,167	79,968	detention admin.	1	63,800	105,720	75,847	42-45	paid	yes
				major	3	63,800	107,375	75,139	detention officer II	26	34,800	57,420	40,499			
				captain	5	58,001	97,616	74,908	detention officer I	78	31,637	52,201	33,266			
				lieutenant	21	48,510	84,044	62,464	1							
				sergeant	50	42,446	73,538	54,528								-
				detective/investigator	50	39,677	65,467	45,380								
				patrol shift supvr.	189	35,152 48,510	58,001 80,042	30,365 63,415					_	-		-
		 	 	patrol commander	1	63,800	105,270	68,329						+	 	
			 	investigations commander	1 -	63,800	105,270	78,372						-		+
urrituck			79,710	5 chief	1	49,169	68,199	64,289	detention admin.	1	43,430	60,162	53,573	42	paid	ves
			1.0,1.10	captain	1	49,169	68,199	63,848	detention shift supvr.	1	36,286	50,158	43,540	+	Pulu	700
				lieutenant	1	45,214	62,660	55,866	detention sergeant	5	32,716	45,159	36,009			1
				sergeant	10	41,644	57,661	47,261	intake officer	4	29,142	40,154	31,463			
				detective/investigator	3	39,858	55,160	44,729	detention officer	18	27,357	37,656	28,397			
				deputy	45	34,500	52,658	41,126								
are	65,201	107,582	88,391	chief	1	54,673	90,211	72,443	detention admin.	1	43,873	72,391	64,901	40	paid	yes
				major	1	43,873	72,391	69,829	detention shift supvr.	4	32,239	53,196	38,264			
				lieutenant	6	41,984	69,274	43,032	transportation/class officer	6	32,939	53,196	42,984			
				captain	19 30	33,690 30,853	55,590 50,906	43,032 37,446	shift leader detention officer	29	36,792 29,523	60,705	43,229 34,098	-		-
			l	deputy	130	30,653	50,906	37,440	detention officer	29	29,523	48,713	34,096			
vidson	79,889	120,908	83,991	5 chief		54,604	81,905	67,429	detention shift supvr.	4	38,884	58,327	38,884	45	no	yes
37103011	7 9,009	120,900	05,551	major	1/2	52,004	78,005	61,921	detention officer II	19	31,973	48,044	33,694	143	110	yes
		 	 	captain	5	47,158	70,736	53,497	detention officer I	11	30,493	45,739	30,493	+	†	+
		†		lieutenant	13	40,775	61,163	46,606	25.0	+:	55,.55	10,.00	30,400	+	 	+
				sergeant	16	36,994	55,490	41,685								1
		1		detective/investigator	11	35,221	52,831	38,583		1				1		1
		T		corporal	19	33,566	50,349	38,628						1		1
				deputy II	38	31,973	48,044	37,031								
				deputy I	36	30,493	45,739	34,919								
vie	56,783	88,054	73,870	5 chief	1	49,051	76,065	51,504	detention admin.	1	44,490	68,993	51,889	40	paid	yes
				captain	3	44,490	68,993	49,881	asst.detention admin.	1	38,431	59,599	42,270			
			ļl	lieutenant	1/	38,431	59,599	41,919	detention sergeant	3	33,198	51,484	35,650			
		 		detective/investigator	12	33,198	51,484	36,977	detention officer II	4	31,617	49,032	34,232	+	 	
		 	ļ	sergeant DARE officer	9	33,198 31,617	51,484 49,032	34,673 34,704	detention officer I	15	28,677	44,473	32,434	+	 	-
		 	 	corporal	17	31,617	49,032	31,885						+	 	+
		 		deputy	12	28,677	44,473	30,978						+	 	-
ıplin	58,005	103,008	79,707	5 captain	3	43,960	78,067	50,498	detention admin.	1	32,023	56,868	37,520	42	paid	yes
··	00,000	.00,000	. 5,. 51	lieutenant	8	39,037	69,320	40,726	detention shift supvr.	4	27,331	48,537	28,347	+ 	1-0.0	1,55
		 		sergeant	8	34662	61555	35462	jailer I	8	24,268	43,099	24,450	+		+
				detective/investigator	5	33,316	59,166	34,412	<u> </u>					1		+
		t	t	deputy	25	28,436	54,660	29,974						1		1
		1														
ırham			127,279	5 chief	1	62,791	108,096	95,640	detention admin.	1	59,763	102,888	82,876	42	paid	yes
ırham			127,279		1 2				detention admin. detention shift supvr. detention staff sergeant	1 6 10	59,763 44,439 40,261	102,888 76,502 69,307	82,876 61,430 53,100	42	paid	yes

Sheef		IFF'S OFFICE	POSITIONS	S. Part One:	Sheriff, Chief Deputy and Deputies	, and De	etention/Corre	ectional Positi	ons								1
Company Mart Mart	January 1, 2012																
			<u> </u>	ļ		<u> </u>	<u> </u>	<u> </u>									<u> </u>
	County	Min.	Max.	Actual					Avg.						Avg Hrs/Wk	Court Time	Cars
Security 19 19 19 19 19 19 19 1			ļ	ļ												ļ	
Procedure 10, 10, 10, 10, 10, 10, 10, 10, 10, 10,			ļ	ļ						detention officer I	121	29,333	51,534	34,067		ļ	-
Separative Sep				-							ļ						1
	- da a a a a a a a	CEE 200	£06.0E0	606 050		5				detention admin	4	20 447	E0 4E0	20 447	40	naid	
	agecombe	\$55,306	\$60,259	\$60,259		11					1				40	paid	yes
			ļ	ļ		16					-			37,732		 	
Compared 1, 10 Compared																	ļ
South Sout			 	ļ		7										 	
Seption Sept						120				- deterition onicer	43	27,005	42,212	27,233			
	orevth	00 182	161 170	110 105		120				detention admin	1	67 780	110 1/13	93 512	13	haid	VOC
Bellevarier 12 81-722 80-048 80-734 deservice corporate 2 80-858 75-802 85-846	Orsytti	99,102	101,170	110,100		5					5				43	paid	yes
			 	 												 	
Confort Conf			 	 												 	
			 	 											+	 	
Frankrich			 	 						determent officer	+:	02,100	02,700	00,012		 	
	ranklin	65 841	94.060	60 133		1113				detention admin	1	37 044	54 206	45 673	42	naid	Ves
	Tankiii	05,041	34,000	03,133		2					4				72	paid	ycs
			 	 		5									+	 	
Section Sect			 	†		13					-		1.,.00	1.0,070	+	+	
Section 98.307 107.491 102.190 7 chief 1 84.706 100.317 87.586 determin officer 87 30.427 47.188 33.032 no data no			†	 							+				-	 	
majec maje	Gaston	69.307	107,431	102,190		11				detention officer	67	30.427	47,168	33,032	no data	no data	no data
Investigations commander			1 , , , , , , ,	1,.00		2					Ť	, · - -			1	+	1
			t	1							 			-	1	1	t
Sergeant Sergeant										1					1		
partic shift support 21 42,276 66,466 57,776			1	†							1				1	1	†
			1	1		21		66,466	57,776		T						1
Series 4,897 58,271 60,061 10,041 13,180 37,379 57,489 46,661 10,041 10			†	 				1							·		1
Siraham 5						50		57,459	46,651								
	Gates	44,987	58,271	60,061	5 chief	1				n/a					42	paid	ves
Same					deputy	10		38,622	31,996							ľ	ľ
	Graham																
	Granville	56,489	99,644	83,741	chief	1	42,166	74,379	55,588	detention admin.	1	36,430	64,263	54,276	no data	paid	yes
					lieutenant	3	38,246	67,466	55,006	detention shift supvr.	1	31,470	55,514	44,114		1	
Copporal Geputy 13 29 31 470 55.514 40.374					sergeant	9	33,036	58,274	45,848	detention officer	14	25,890	45,668	28,600			
Septent Sept					detective/investigator	7	33,036	58,274	44,914								1
Serence					corporal	9	31,470	55,514									
Captain 1 32,265 45,003 33,748 salier 16 21,970 37,106 21,704					deputy	13											1
Isilatenant 1 30,727 42,849 30,727 30,570	Greene			54,000	5 major	1		47,215	40,528	detention admin.	1	32,265	47,215	32,265	40	no data	yes
Sergeant 1 29,280 40,827 33,510			1	1	captain	1		45,003	33,748	jailer	18	21,970	37,106	21,704			1
Sulford 104,317 177,339 136,493 chief 1 81,735 138,950 101,609 detention admin. 4 64,042 108,871 85,549 no data no					lieutenant	1											
Sulford 104,317 177,339 136,493 chief 1 81,735 138,950 101,609 detention admin. 4 64,042 108,871 85,549 no data no dat					sergeant	1											
Sulford 104,317 177,339 136,493 Chief 1 81,735 139,950 101,609 detention admin. 4 64,042 108,871 85,549 no data no					detective/investigator												
major						13											
Captain 9 64,042 108,871 81,775 detention corporal 1 6 45,513 77,372 53,286	Guilford	104,317	177,339	136,493		1									no data	no data	no data
						2											
Sergeant Sergeant						9											
Investigations commander 6 52,687 89,568 64,678 66,837 55,334						7											
DARE Officer 3 39.316 66.837 55.334			ļ	ļ												ļ	ļ
patrol commander 9 64,042 108,871 81,775						6				detention officer I	237	33,963	57,737	44,772			
Patrol shift supr. 25 52,887 89,588 66,142			ļ	ļ		3										-	ļ
detective/investigator 20 39,316 66,837 52,074				ļ													ļ
Corporal Fig. Corporal Fig. Corporal Fig. Fi				ļ													
Indifax																	ļ
Halifax 56,529 91,766 88,409 5 chief 1 53,789 87,317 62,436 detention admin. 1 39,922 64,807 53,789 55 comp or pay yes major 2 51,182 83,085 56,529 detention shift supvr. 1 28,194 45,768 31,923			 	ļ												+	
major 2 51,182 83,085 56,529 detention shift supvr. 1 28,194 45,768 31,923	lalifav	FC 500	04.700	100.400		1112				detection admi	4	00.000	04.007	F0 700		1	l
	тантах	50,529	91,766	08,409		17					1				105	comp or pay	yes
Sergeant 4 32,726 53,125 37,055 jailer 15 25,527 41,438 26,496				ļ		2											
Investigator 4 32,726 53,125 35,650			 	ļ		1/		100,00Z							+		
patrol shift supvr. 8 29,630 48,099 32,322			 	 						Jailei	10	25,521	41,438	20,490		 	+
deputy						<u> </u>											
Harnett 72,365 112,166 87,420 9 major 3 56,210 87,126 66,204 detention admin. 1 47,498 73,622 59,993 42.75 paid yes lieutenant 6 47,498 73,622 54,906 detention officer 37 28,659 44,421 30,334 9 detention officer 37 28,659 44,421 30,334 9 detention officer 38,000 detention shift super. 4 33,916 52,570 39,222 9 detention shift super. 4 32,916 9 detention shift super. 5 33,916 52,570 37,962 9 detention shift super. 5 33,916 52,570 37,962 9 detention shift super. 5 32,000 40,964 33,338 42.5 paid yes 67,437 52,086 detention officer 22 25,008 37,512 26,580 9 detention shift super. 5 32,000 37,512 26,580 9 detention officer 22 25,000 37,512 26,580 9 detention shift super. 5 32,000 40,964 33,338 42.5 paid yes			 	 					28 620				_		-	+	
Segment General Gene	Jarnett	72 265	112 166	97 420						detention admin	1	47 400	73 622	50 002	12.75	naid	VOC
Sergeant 10 41,863 64,888 48,269 detention shift super. 4 33,916 52,570 39,222	iailiell	12,300	112,100	01,420							37				+2.70	paiu	yes
detective/investigator 19 38,482 59,647 42,944													44,421 52.570				
corporal 7 38,482 59,647 43,832			 							uetention shin supvr.	4	33,976	52,570	39,222		+	
deputy 59 33,916 52,570 37,962			 	ļ		119					+					 	+
Haywood 55,739 83,607 71,400 ⁵ chief 1 40,959 67,437 52,086 detention sergeant 3 27,309 40,964 33,338 42.5 paid yes captain 1 37,505 56,259 46,322 detention officer 22 25,008 37,512 26,580			ļ			1/					 					 	
captain 1 37,505 56,259 46,322 detention officer 22 25,008 37,512 26,580	laversad	EE 700	02.607	74 400		159				detention constt	2	27 200	40.004	22 222	40.5	n nid	L
	naywood	55,739	83,607	1,400		17									42.5	paid	yes
			ļ	ļ		11					22					ļ	ļ

anuary 1, 2012				Sheriff, Chief Deputy and Deputies												
	Sheriff			Chief Deputy and Deputies					Detention/Correctional Position	ns				Policy Data		
ounty	Min.	Max.	Actual	Title	No.	Min.	Max.	Avg.	Title	No.	Min.	Max.	Avg.	Avg Hrs/Wk	Court Time	Cars
		ļ		sergeant	5	\$28,539	\$42,808	\$34,767								
				detective/investigator	9	32,866	49,299	35,244								
				deputy	25	28,539	42,808	31,870								4
			£07.000	DARE officer	1	28,538	42,808	38,133	detention admin	4	644.000	CCO 740	#60 000	40	a a i d	
enderson		ļ	\$87,000	5 chief	11	56,971 48,672	88,275 75,442	65,478 72,702	detention admin. shift sergeant	4	\$44,990 38,480	\$69,742 59,634	\$62,000 47,772	42	paid	yes
		 		major captain		44,990	69,742	65,000		6	32,864	50,981	38,339	+	 	+
				investigations commander	1	44,990	69,742	62,000		24	31,616	49,026	32,057	+	+	+
		 	 	patrol commander	+	44,990	69,742	62,000		2	30,389	47,133	30,389	+	 	+
			·	lieutenant	4	41,621	64,501	58,406	determent officer i		00,000	47,100	00,000	+	 	+
				sergeant	12	38,480	59,634	51,660						+	1	+
				patrol shift supvr.	4	38,480	59,634	54,439								
				corporal	14	34,216	52,998	43,974								
				deputy II		31,616	49,026									
ertford	\$68,492	\$106,163	86,000	chief	1	38,139	59,116	48,115	detention admin	1	31377	48635	33789	37.5	paid	yes
				major	1	36,323	56,301	44,655	detention lieutenant	1	27,105	42,012	28,762			
		·		captain	1	34,593	53,620	40,793	 	19	22,299	34,564	33,789	1	†	
			·	lieutenant	2	32,946	51,066	39,670	uotonion omoo.			0 1,00 1	100,700	·	 	+
		 		sergeant	4	29,883	46,319	35,933						+	 	+
		1		detective/investigator	2	29,883	46,319	35,440						1	†	1
		1		deputy	10	27,105	42,012	30,600						1	1	1
oke	70,211	99,206	83,459	5 chief	1	57,762	81,617	63,759	detention admin.	1	45,258	63,949	49,952	43	paid	yes
				major	1	52,392	74,029	57,831	jail lieutenant	1	34,234	52,611	40,076			
				captain	3	39,076	55,241	41,098	1 p 3	4	29,174	41,222	29,903			
		ļ		lieutenant	3	35,461	50,106	37,854		2	27,785	39,259	28,479		ļ	1
				detective/investigator	8	35,461	50,106	37,256	jailer	38	26,462	37,389	27,123			-
		ļ		sergeant	8	32,164	45,447	35,503							ļ	
				corporal	31	30,633	43,283 41,222	31,398						-	-	-
udo		-		deputy	131	29,174	41,222	31,417						-		+
yde edell	66,884	103,737	101,688	5 chief	1	55,872	86,657	59,292	detention admin.	1	44,620	69,207	63,264	no data	no data	no data
euen euen	00,004	103,737	101,000	major	1	48,820	75,720	62,025		6	35,635	55,270	39,768	110 uata	110 data	110 uata
		 	 	captain	2	44,620	69,207	53,663		9	32,570	50,516	35,785	+	+	+
				lieutenant	14	40,782	63,253	50,036		20	31,137	48,294	34,575	+		+
		ļ		detective/investigator	22	35,635	55,270	37,853		27	32,569	48,299	34,576	+	†	+
				sergeant	31	35,635	55,270	39,768	J		,	10,200	10.1,0.0			1
				corporal	9	32,570	50,516	35,986								
				patrol shift supvr.	13	40,782	63,253	50,055								1
		 	†	investigator	22	35,635	55,270	39,761						+	 	+
				DARE officer	0	31,137	48,294	00,701				-		+	 	
				deputy	68	31,137	48,294	34,576						-	ļ	+
ackson		†	†		1	+								·	†	1
hnston	69,250	117,546	104,477	5 chief	0	55,571	94,325		detention admin.	1	48,696	82,659	59,406	40	paid	yes
				captain	4	46,599	79,101	61,662		5	34,240	50,545	38,486		Ť	Ť
				lieutenant	10	40,834	69,316	49,044	detention sergeant	4	31,356	46,285	34,728			
				detective/investigator	21	37,394	55,193	41,649	detention officer	38	28,715	42,384	29,101			
				sergeant	6	35,783	52,815	40,591								
		1		deputy	64	34,240	50,545	37,565						1	ļ	4
nes	49,817	63,349	49,817	major	2	32,807	41,424	32,807	detention admin.	1	29,883	37,630	29,883	48	paid	yes
		-	-	detective/investigator	2	29,883	37,630	29,883			+	_		+	-	+
		-		deputy DARE officer	8	28,486	35,930	28,486					-	-	-	1
ee		 	86,128	DARE oπicer 5 chief	11	28,486 56,908	35,930 79,672	28,486 60,625	detention admin.	1	45,447	63,626	45,447	48	paid	yes
		 	00,120	captain	13	47,539	66,554	52,074		4	33,174	46,444	34,554	170	Paiu	- yes
		 	 	major	1	47,539	66,554	52,074	detention shift supvi.	1	34700	48444	34554	+	+	+
		 	 	lieutenant	13	41,538	58,153	43,145		20	31,715	44,401	32,458	+	 	+
			†	sergeant	19	39,712	55,596	39,837	¥			,	1,.00	+	1	
				patrol shift supvr.	3	41,538	58,153	41,538								1
		1		deputy	17	34,700	48,580	34,878						1	1	1
noir		1	94,000	major	2	37,814	66,728	63,532	detention admin.	1			53,617	40	paid	yes
				captain	1	36,117	63,733	61,032		3	28,707	50,657	34,471			I
				patrol shift supvr.	6	32,947	58,138	46,203		20	26,185	46,207	29,244			
				lieutenant	10	32,947	58,138	43,889	jailer I	8	26,185	46,207	29,244			
				investigations commander	3	32,947	58,138	41,574								
				sergeant	7	30,055	53,036	37,857								
		1		deputy	28	27,416	48,378	32,117			1,,,,,,			1	I	
ncoln	74,812	114,131	78,624	5 major	1	61,402	93,673	64,530	detention admin.	1	41,362	63,100	46,833	43	piad	yes
	1	1	1	lieutenant	5	41,362	63,100	49,719		1	39,369	60,060	40,359	1	ļ	
		+														
				1st sergeant sergeant	14	39,369 35,666	60,060 54,411	42,175 37,095	11	<u>4</u> 5	35,666 29,273	54,411 44,658	36,114 32,744		ļ	4

January 1, 2012		1			1	1		1							1	1
	Sheriff			Chief Deputy and Deputies					Detention/Correctional Position					Policy Data		
ounty	Min.	Max.	Actual	Title	No.	Min.	Max.	Avg.	Title	No.	Min.	Max.	Avg.	Avg Hrs/Wk	Court Time	Cars
		 		sr. deputy	11 51	\$32,312	\$49,294 46,918	\$35,736 34,048							ļ	
		-	+	deputy DARE officer	1 1	30,755 32,312	49,294	38,449						-		+
cDowell	\$54,672	\$80,348	\$59,640	5 chief	1	47,100	69,231	56,748	detention admin.	1	\$34,950	\$51,376	\$37,200	48	paid	yes
IODOWCII	Q04,072	ψου,υτο	ψου,υτο	detective/investigator	8	36,738	53,995	38,610	jailer III	1	33,252	48,282	33,252	10	Paid	1,00
				captain	2	38,610	56,747	44,814		5	27,258	40,071	29,010			+
		1	1	lieutenant	5	34,950	51,376	39,090	jailer trainee	10	25,938	38,139	27,258	1		1
				investigations commander	1	36,738	53,995	39,576								
				DARE officer	1	34,950	51,376	35,388								
				deputy	19	36,738	53,995	39,576								
acon	61,677	92,516	80,340	5 chief	1	36,063	54,095	48,294	detention admin.	1	32710	49065	45468	42	paid	yes
				lieutenant	2	32,710	49,065	44,896		2	26,910	40,366	35,447			
				sergeant	10	28,256	42,383	40,030	detention officer	14	24,409	36,612	30,494		ļ	-
			-	investigator	6	26,910	40,366	37,813							ļ	
			+	corporal	19	26,910 26,910	40,366 40,366	35,214 31,869								+
adison		-	60,400	deputy 5 chief	119	26,910	40,366	52,000	detention shift supvr.	1			37,502	42	paid	yes
auisori	_	1	00,400	captain	1	-	-	48,950		4	_		28,517	142	paid	lycs
		†	1	detective/investigator	3			39,250	detention officer I	1	-		22,048		.	+
		 	1	sergeant	3		+	37,067	2	·				+	 	+
		†	1	deputy	8	t		32,020			1			1		1
artin	52,723	84,284	64,237	5 chief	1	38,763	61,965	47,229	n/a		1	1		42.75	paid	yes
				lieutenant	2	354,869	56,730	39,170								1
				detective/investigator	8	32,507	51,968	33,884								
				DARE officer	1	28,478	45,526	30,667								
				sergeant	4	31,098	49,711	35,732								
			1	corporal	4	32,507	51,968	33,884								
		 	1,	deputy	13	28,478	45,526	30,070							ļ	
ecklenburg	112,800	195,811	157,611	5 chief	1	94,800	195,811	118,325		25	57,380	93,404	81,676	43	no data	yes
		ļ		major	5 17	61,600 57,380	133,266 93,404	93,244 81,537		63	47,853 32,800	93,404 56,848	60,376 40,277	-		-
	_			captain	25	47,853	93,404	62,927	detention officer	640	32,600	30,646	40,277	-	ļ	+
		+	+	sergeant deputy	212	32,800	56,848	43,827	-				-+			+
litchell	49,820	71,172	57,987	chief	1	40,949	58,499	52,792	n/a					no data	no data	no data
illorion	13,020	17 1,172	37,507	investigations commander	1/2	35,004	50,006	40,389	11/4				-+	TIO Gata	TIO Gata	TIO date
		 	+	detective/investigator	2	32,363	46,233	36,383								+
		1	1	deputy	8	28,771	41,102	34,248						- 	†	+
ontgomery						1										
oore	70,000	109,900	113,477	5 chief	1	57,634	90,485	80,866	detention admin.	1	47,416	74,443	6,000	40	paid	yes
				major	1	47,416	74,443	69,212	detention shift supvr.	5	32,093	50,386	36,534			1
				captain	6	47,416	74,443	64,503	detention officer	19	29,110	45,702	32,861			T
				lieutenant	4	43,008	67,522	52,757								
				sergeant	13	37,152	58,329	44,567	1							
				detective/investigator	14	37,152	58,329	44,282								
		1	10.1.500	deputy	34	33,697	52,905	40,316							l	-
ash	68,225	109,160	91,590	5 chief	1	59,273	94,837	63,357	detention admin.	1	51,496	82,394	55,376	no data	no data	yes
		+	+	captain	15	53,968 51,496	86,349 82,394	60,743		2	42,690 37,089	68,304 59,342	50,250 41,126	+	 	+
		-	+	lieutenant sergeant	7	42,690	68,304	55,779 50,330		5	37,089	49,834	36,163	-	 	+
		+	+	detective/investigator	3	37,089	59,342	50,065		5 41	28,604	45,766	32,218	+	 	+
		+	1	corporal	7	37,089	59,342	44,036	GOLOTIGOTI OTTICET	-T I	20,004	73,700	JZ,Z10			+
		 	-	investigator	111	37,089	59,342	42,395						+	 	+
		+	1	deputy	40	33,915	54,264	37,708						+	†	+
ew Hanover		†	112,200	chief	1	78,770	120,869	101,455	detention sergeant	3	41,205	63,190	41,892	42	no	no
			1	major	2	68,890	105,643	84,902		4	34,861	53,477	37,240		1	1
				captain	6	58,240	89,378	73,965		61	32,053	49,192	33,352			1
				lieutenant	19	49,026	75,234	61,021								
				sergeant	40	45,448	69,722	52,765	1							
			1	detective/investigator	44	41,205	63,190	44,751							ļ	
			1	corporal	24	37,710	57,762	43,878							ļ	
		00.0:-		deputy	158	35,131	53,872	37,645		ļ					ļ	
orthampton	52,713	93,018	74,482	5 chief	11	39,335	69,411	45,617	detention admin.	1	39,375	69,411	49,124	40	no	yes
		1	-	major	2	35,678	62,958	38,973		3	27,955	49,329	32,793	-	-	+
		+	-	detective/investigator DARE officer	1	32,661	57,105 62,958	34,630	detention officer	15	24,148	42,612	26,765			+
		+	+		11	35,678	62,958	41,376 41,376	<u> </u>		+	-		-	 	+
		+	+	investigator	14	35,678 30,820	54,385	30,791	ļ ļ					+	 	+
nslow	70,196	112,314	97,472	deputy 5 chief	14	64,900	103,841	65,419	detention admin.	1	55,477	88,763	56,763	42	paid	yes
IIJIUW	10,190	112,314	31,412	major	4	55,477	88,763	65,019		5	42,158	67,453	44,008	+14	Ipaiu	-yes
		+	-	captain	7	45,598	72,957	54,505		6	38,978	62,364	41,106	-		+
		+	1	lieutenant	5	42,158	67,453	51,052		11	34,851	55,441	36,533	1	 	+
				patrol shift supvr.	- -	40,537	64,859	48,621		83	27,385	43,816	29,044			+

lanuary 1, 2012		1	1		1	1						l .			1	
	Sheriff			Chief Deputy and Deputies	1				Detention/Correctional Position	ons				Policy Data		1
ounty	Min.	Max.	Actual	Title	No.	Min.	Max.	Avg.	Title	No.	Min.	Max.	Avg.		Court Time	Cars
				sergeant	14	\$38,978	\$62,364	\$44,230	1							
				detective/investigator	15	38,978	62,364	40,145								
				deputy	67	32,037	51,259	35,742								
ange	\$80,994	\$129,481	\$121,139	major	1	63,272	101,150	69,740	detention officer	27	\$31,693	\$50,665	\$32,612	40	paid	yes
		ļ		captain	3	51,931	83,020	48,191								
		ļ		lieutenant	8	47,048	75,211	54,439						-		-
			ļ	sergeant	11	42,622	68,138	47,313								
		ļ	ļi	detective/investigator	8	42,622	68,138	52,555								
			 	DARE officer	- 2	36,754 36,754	55,925 58,756	42,041 42,041							ļ	+
				deputy deputy	60	34,984	58,756	38,052				-		-		+
amlico	44,227	78,542	67,575	captain	2	31,428	55,814	44,563	detention admin.	1	27,148	48,209	44,682	no data	no data	yes
arriico	77,221	70,542	07,575	investigator	1	25,856	45,916	43,431	asst. jail administrator	1	23,546	41,347	32,500	Tio data	110 data	lycs .
		 	 	detective/investigator	2	24,710	43,879	33,603		4	23,546	41,347	27,091	+	 	+
		 	 	DARE officer	1	24,710	43,879	37,205		16	23,546	40,145	24,913	+	+	+
		 	 	deputy	7	23,749	42,174	27,408	determent emeet					+	+	+
Pasquotank	57,815	79,168	72,246	chief	1	41,356	57,898	52,131	n/a					40	no	yes
	.,	1.0,	1 -,	lieutenant	2	37,558	52,581	47,540						1.		7
				sergeant	6	35,025	49,036	44,475	1						1	
		1		investigator	7	35,025	49,036	44,347						1		1
				deputy	23	31,227	45,491	36,838								1
Pender	69,069	110,510	70,450	major	1	54,117	86,588	55,199	detention admin.	1	49,086	78,538	51,540	40	comp time	yes
				captain	3	49,086	78,538	50,068	detention sergeant	1	40,383	64,613	40,383			
				patrol commander	1	49,086	78,538	50,068	detention shift supvr.	2	36,629	58,606	36,812			
				investigations commander	1	49,086	78,538	50,068	detention shift leader	4	31,641	50,626	31,720			
				lieutenant	7	42,402	67,844	43,070	detention deputy II	1	33,223	53,157	36,812			
			1	detective sergeant	4	40,383	64,613	40,383	detention officer	8	28,700	45,919	28,736	1	1	
				sergeant	7	36,629	58,606	36,893								
				detective/investigator	3	38,460	61,536	38,716								
				DARE officer	1	30,135	48,215	30,135								
				deputy II	4	33,223	53,157	34,821								
				deputy I	21	30,135	48,215	30,247								
Perquimans	44,994	68,139	57,425	detective/investigator	1	33,062	50,069	37,363	n/a					43	no	yes
				sergeant	2	31,638	47,913	34,051						1	1	1
			1	deputy	8	28,972	43,875	30,267						+	<u> </u>	+
Person	64,035	99,254	75,335	chief	1	52,379	81,187	57,544	detention admin.	1	42,844	66,408	vacant	42	paid	yes
				captain	3	46,430	71,967	52,904		4	31,066	48,152	35,903			1
				lieutenant	2	37,979	58,867	46,490	detention lieutenant	1	36,483	56,549	44,982			
				sergeant	8	36,483	56,549	45,114	senior detention officer	3	28,667	44,434	32,556			
				detective/investigator	8	35,046	54,321	40,953	detention officer	24	27,538	42,684	33,088			
				deputy	14	32,340	50,127	36,047								1
Pitt				chief	1	58,021	91,703		actorition aarmin	1	63,723	100,716	75,121	40	both	yes
				captain	1	55,363	87,502	68,396	detention officer advanced		38,408	60,136	46,794			
				lieutenant	8	50,408	79,669	55,495		13	36,305	57,380	41,055			
				advanced sergeant	7	43,794	69,216	51,184	detention officer basic	93	34,644	54,752	37,067		L	
			L	intermediate sergeant	2	41,739	66,048	48,151								1
		ļ	ļ	basic sergeant	11	39,875	63,021	42,797						4	ļ	
		ļ	 	deputy advanced	15	38,048	60,136	46,793							ļ	+
		ļ	 	deputy intermediate	5	36,305	57,380	44,465							ļ	-
		-	1	DARE officer	17	34,644	54,752	50,408			+			-	-	-
Polk	13 516	71 306	59,987	deputy basic chief	37	34,644	54,752	39,073 46917	senior detention officer	2	25,442	41,690	34,731	36-48	comp time	1400
olk	43,516	71,306	108,867	captain	11	34,096	55,870	44,684		2	25,442	41,690	26,730	30-40	comp time	yes
		 	 	lieutenant	+	30,925	50,674	42,581	detention sergeant detention officer II		23,078	37,816	20,730	+	+	+
		+	 	sergeant	+	29,454	48,264	33,324	detention officer I	4	23,078	37,816	24,860	+	+	+
			 	patrol shift supvr.	14	29,454	48,264	32,775	determion onicer i	-	23,070	37,010	24,000	+	 	+
		 	 	detective/investigator	3	29,454	48,264	31,983			+			+	 	+
				deputy	111	28,050	45,963	22,900			+					+
andolph	\$70.013	\$108,597	\$93.808	chief	1	57,595	89,336	70,113	detention admin.	1	54,912	85,093	40,466	42.5	comp time	yes
r		1,001	1.22,200	major	2	54,912	85,093	60,466	detention captain	1	45,427	70,013	49,962	+	1	+ 50
		1	† <u>†</u>	investigations commander	1	49,962	77,189	49,962		4	39,416	60,466	44,127	1	1	+
		1	†****** †	patrol commander	1	49,962	77,189	54,912		4	34,195	52,395	37,814	1	1	+
		İ	1	captain	4	49,962	77,189	55,583		5	32,656	49,962	36,371	1	1	1
			1	patrol shift supvr.	4	45,427	70,013	54,534		39	29,723	45,427	33,208			
		İ		investigator	9	45,427	70,013	46,532								1
		1	1	lieutenant	4	43,347	66,664	46,554			1		1	1	1	1
		1		DARE officer	1	35,838	54,912	40,373						T	1	1
		1	1	sergeant	14	35,838	54,912	39,502						T	1	1
				detective/investigator	14	34,195	52,395	38,162						1		
		1	1	corporal	19	34,195	52,395	37,338						1	1	
	_	1		deputy	81	31,158	47,632	34,525		T						+

	FF'S OFFICE	POSITIONS	3. Part One:	Sheriff, Chief Deputy and Deputies	s, and D	etention/Corr	ectional Positi	ons								
January 1, 2012																
	Sheriff			Chief Deputy and Deputies					Detention/Correctional Position					Policy Data		1
County	Min.	Max.	Actual	Title	No.	Min.	Max.	Avg.	Title	No.	Min.	Max.	Avg.			Cars
Richmond	\$77,628	\$113,366	\$76,960	5 chief	1	\$40,276	\$58,610	\$50,913	detention administrator	1	\$33,381	\$48,567	\$42,217	45	paid	yes
				captain	3	36,668	53,345	41,249	detention officer II	21	22,956	33,381	27,351		ļ	1
				lieutenant	6	33,381	48,567	36,116								
				sergeant	6	30,405	44,228	35,168								
				deputy	30	29,008	42,217	32,366		1,				1	L.,.	
Robeson	80,914	100,332	100,332	5 major	3	50,442	62,571	60,027	detention admin.	1		I	vacant	40	paid	yes
				lieutenant	12	39,777	49,322	47,466	detention shift supvr.	7	33,682	41,766	40,226			
				sergeant	16	35,206	43,655	40,135	jailer II	8	30,636	41,766	35,996			<u> </u>
		L		detective/investigator	22	35,206	43,655	39,368	jailer I	55	29,111	36,098	29,915	4	ļ	4
				deputy	58	30,636	41,766	33,252						1	ļ	
Rockingham	68,251	102,377	88,009	5 major	1	52,401	78,602	60,000	jailer II	38	30,926	46,389	32,394	40	paid	yes
				captain	3	48,032	72,048	52,638	jailer I	2	29,557	44,336	36,174			
				lieutenant	6	42,092	63,138	44,198								
				sergeant	6	38,522	57,783	41,650							ļ	
		ļ	ļ	investigator	13	33,783	50,675	38,052							ļ	
				deputy	46	no data				<u> </u>						
_		l			1,									-L	l	
Rowan	71,697	113,817	89,899	chief	1	58,895	93,497	86,417	detention admin.	1	46,058	73,114	65,627	36-48	paid	yes
				captain	2	46,058	73,114	62,523	detention shift supvr.	5	36,016	57,182	44,456	-	ļ	
				lieutenant	9	39,740	63,091	52,647	master detention officer	5	31,079	49,336	32,908		ļ	1
				sergeant	10	36,016	57,182	44,718	detention officer	39	29,590	46,967	31,615		ļ	
		ļ	ļ	detective/investigator	16	32,645	51,821	38,703							ļ	1
		1,		deputy	40	29,590	46,967	32,411		ļ		1	1	J	ļ	1
Rutherford	68,011	102,476	77,008	5 chief	1	55,750	84,003	60,075	detention admin.	1	39,372	59,323	48,031	42	comp time	yes
				captain	2	45,701	68,861	50,476	detention shift supvr.	4	33,919	51,107	35,207	4	ļ	ļ
				lieutenant	3	39,372	59,323	49,648	detention sergeant		33,919	51,107	no data			1
				patrol shift supvr.	4	35,648	53,712	41,419	detention corporal		30,711	46,274	no data			
				sergeant	8	35,648	53,712	40,975	detention officer		27,806	41,894	no data			
				detective/investigator	9	33,919	51,107	39,787							l	
				corporal	16	32,276	48,630	36,145								
				deputy	22	29,221	44,030	31,878								
Sampson																
Scotland	54,664	77,520	70,224	5 chief	1	45,828	64,752	54,480	detention admin.	1	38,280	54,096	49,008	42	paid	yes
				captain	3	38,280	54,096	43,688	asst. jail administrator	1	31,980	45,192	33,600			
				detective/investigator	6	33,456	47,268	35,886	detention sergeant	4	26,712	37,752	28,620			1
				lieutenant	5	31,980	45,192	35,380	detention officer II	7	25,536	36,084	26,019			1
				patrol shift supvr.	4	31,980	45,192	33,192	detention officer I	10	24,420	34,500	25,025			
				deputy	15	26,712	37,752	27,886								
Stanly	60,641	75,802	66,417	5 chief	1	48,429	72,645	51,557	detention admin.	1	42,318	63,477	44,450	42	paid	yes
				captain	4	42,318	63,477	46,314	detention shift supvr.	4	30,921	46,333	34,714			
				lieutenant	4	38,677	58,017	41,412	sr. detention officer	4	28,231	42,346	37,588	1		
				sergeant	7	33,796	50,695	38,602	detention officer	24	26,989	40,484	28,330			
				detective/investigator	4	33,796	50,695	38,602								
				DARE officer	1	29,530	44,295	34,260								
				deputy	26	29,530	44,295	33,102								
Stokes	52,711	85,832	\$67,598	5 chief	1	41,659	67,835	51,339	jail captain	1	38,515	52,716	40,078	no data	no data	no data
	T	T	T	lieutenant	4	35,610	57,985	39,106	detention shift supvr.	4	27,060	44,063	29,104	T	 	1
	1	1		sergeant	4	28,143	45,826	34,822	jailer	12	26,020	42,369	27,223	1		†
	1			corporal	4	27,060	44,063	29,167		1	1			1	1	1
			†	detective/investigator	6	28,143	45,826	34,756		†			+	1		†
				deputy	11	26,020	42,369	27,640								
	1	1	1	DARE officer	1	35,610	57,985	37,425		1			+	+	1	1
			t	Deputy II/SRO	5	26,020	42,369	28,048				1		1	T	†
Surry	58,164	99,312	76,836	5 chief	11	44,172	75,120	58,164	detention admin.	1	37,104	62,280	48,444	no data	paid	yes
· · · · · ·	1,	† : -	1-,	lieutenant	6	35,532	59,520	43,804	detention sergeant	4	32,616	54,300	37,788	+	† 	T
	+	†	 	sergeant	6	32,616	54,300	39,788	detention officer II	11	26,508	43,188	29,387	+	l	
	1		t	sr. deputy	4	31,320	51,864	38,781	detention officer I	14	25,500	41,352	27,218	1		t
	1			detective/investigator	8	32,616	54,300	37,875	220,000,000,000	 		,552		-		+
	+	!	†	deputy II	8	22,524	36,276	37,911		 		†		+	 	+
	+	 	 	deputy I	16	28,728	47,328	32,927		+	+	+	+	+	 	+
	+	 	 	DARE officer	11	28,728	47,328	31,320		+	-	+		+	 	+
	+	 	 	deputy	6	27,600	45,216	30,142		+	+	+		+	 	+
Swain	49,833	73,437	70,000	5 chief	1	30,707	45,252	39,780	detention admin.	1	28,119	41,438	29,658	43	paid	yes
Owani	70,000	, 0,701	7.0,000	lieutenant	4	28,119	41,438	32,712	detention shift supvr.	4	23,580	34,749	25,318	-50	Paid	1,00
	+	 	 	sergeant	6	26,909	39,655	31,290	detention officer	13	21,594	31,822	22,730	+	-	+
	+	 	 	deputy	9	25,750	37,946	29,236	acterition onicei	+15	21,004	01,022	22,730	+	 	+
Transylvania	64,771	97,157	70,977	5 chief	1	50,752	76,128	60,825	detention admin.	1	46,030	69,056	57,100	42	paid	VAS
i i u i o y i v al lla		91,101	10,811	captain	+	46,030	69,056	57,100	detention shift supvr.	4	\$16.52/hr.	\$24.77/hr.	\$16.85/hr		Paiu	yes
	+	 	 	investigations commander	+	\$19.12/hr.	\$26.68/hr.	\$26.5/hr.	detention sergeant		\$16.52/III. \$16.52/hr.	\$24.77/hr.	\$16.85/hr		 	
	+	 	 	patrol shift supvr.	1					4				+	+	+
	1	l	 	lieutenant	4	\$19.12/hr. \$19.12/hr.	\$26.01/hr. \$28.68/hr.	\$20.97/hr. \$20.39/hr.	detention corporal detention officer	14	\$14.98/hr. \$14.27/hr.	\$22.47/hr. \$21.4/hr.	\$15.1/hr. \$14.97/hr	-		1
		i														

January 1, 2012	2	1	1		1			1 1						1	1	1
	Sheriff			Chief Deputy and Deputies					Detention/Correctional Position	ons				Policy Data		
ounty	Min.	Max.	Actual	Title	No.	Min.	Max.	Avg.	Title	No.	Min.	Max.	Avg.	Avg Hrs/Wk	Court Time	Cars
				investigator	2	\$17.34/hr.	\$26.01/hr.	\$20.97/hr.							ļ	
				sergeant	5	\$17.34/hr.	\$26.01/hr.	\$20.91/hr.								
				DARE officer	6	\$14.98/hr.	\$22.47/hr.	\$18.85/hr.								4
i mall	_	1	040 047	deputy	10	\$14.98/hr.	\$22.47/hr.	\$16.11/hr.	datastias admis	4			000 400	- Lucasiana	a a mana di mana	
yrrell			\$46,817	5 chief	11	-		32,503	detention admin. detention officer/dispatch.	2			\$26,496 24,330	varies	comp time	yes
				sergeant	1			30,766	detention onicer/dispatch.	3			24,330		ļ	
Inian	670 100	6117 100	100 664	deputy	- 1/	GE 450	00 100		detention admin	4	640.000	EC2 022	47004	-142	a aid	-
Jnion	\$72,128	\$117,192	103,661	5 chief		65,459	98,188	72,387	detention admin.	1	\$42,023	\$63,033	47231	42	paid	yes
				captain	4	50,174	75,260	62,694	detention officer master	4	35,165	52,747	38,958			+
		ļ		lieutenant	23	45,905 42,023	68,857 63,033	56,916 48,617		21	33,622 32,162	50,434 48,244	35,978 33,093		!	-
		-	-	sergeant corporal	6	38,416	57,620	42,143	determon onicer i	21	32,102	40,244	33,093	_		+
		 	+	detective/investigator	- Q	35,165	52,747	39,800							ļ	
		 	+	investigator	6	35,165	52,747	41,655							 	+
		 	+	deputy	128	32,162	52,747	35,560							 	+
/ance	57,408	91,860	90,420	5 major	1120	44,088	70,536	55,608	detention admin.	1	40,368	64,596	45,396	48	paid	ves
unoc	07,700	01,000	00,420	captain	1	42,192	67,500	58,572	detention operations supvr.	1	35,376	56,604	49,664	1.0	paid	1,00
				lieutenant	5	36,972	59,148	49,164		3	32,400	51,840	36,240			1
		<u> </u>	1	sergeant	7	32,400	57,840	40,395	detention shift supvr.	7	28,392	45,420	29,631	+	 	+
		1	1	detective/investigator	7	31,008	49,608	34,795		24	24,876	39,804	26,155	1		+
		1	1	deputy	23	28,392	45,420	31,320			,					+
Vake		†	144,932	5 chief	1	79,400	135,100	112,681	detention admin.	1	64,750	110,250	95,759	56	paid	yes
		†	† 	major	5	71,600	121,900	91,992		21	42,300	72,200	48,714	1	† · · · · · · · · · · · · · · · · · · ·	1
		1	1	captain	7	58,500	99,500	78,596		37	37,000	63,000	41,187		1	1
				lieutenant	12	48,000	82,000	67,732		176	28,900	49,000	34,200			
		1	1	sergeant	37	42,300	72,200	55,213	detention officer	116	28,900	49,000	30,635	1	İ	1
				detective/investigator	20	37,000	63,000	47,346							1	T
		T		deputy	41	32,750	55,750	36,389								1
Varren	54,724	87,816	73,559	5 captain	1	38,893	62,412	43,057	detention admin.	1	35,277	56,610	38,610	43.5	paid	yes
				lieutenant	2	35,277	56,610	35,310	detention shift supvr.	5	29,022	46,572	30,026			
				sergeant	7	31,997	51,346	32,591	detention officer	9	25,070	40,229	25,070			
				investigator	4	31,997	51,346	31,997								
				deputy	15	29,022	46,572	29,022								
				patrol shift supvr.	7	31,997	51,346	32,591								
				patrol commander	2	35,277	56,610	35,310								
Vashington	50,172	72,612	60,888	5 chief	1	38,040	55,080	43,056	detention admin.	1	30,612	44,280	31,368	40	paid	yes
				captain	1	35,244	51,063	39,864		3	24,060	34,860	26,568			
				lieutenant	1	35,244	51,036	37,968	certified detention officer	11	24,060	34,860	24,696			
				sergeant	2	33,408	48,348	35,076								
				corporal	2	32,436	46,992	34,118								4
				detective/investigator	3	34,332	49,680	35,172								
		1	I	deputy	6	37,804	40,236	27,804		ļ					ļ	
Vatauga	67,585	104,756	80,292	5 captain	4	45,476	70,490	49,223	detention admin.	1	39,852	61,770	48,291	42	paid	yes
				lieutenant	5	39,852	61,770	41,414	asst. chief jailer	1	34,923	54,131	40,494			-
				sergeant	6	36,495	56,568	38,558		16	31,979	49,568	33,434		ļ	-
				detective/investigator	1/	34,925	54,131	36,656	jailer I	6	30,602	47,433	30,602	+	 	+
Mayna			02.250	deputy 5 major	21	31,979	51,798	32,325	dotantian admi-	1	12 044	67 100	40 700	10	hoid	1,00
Vayne		 	92,250	5 major	1	43,044 37,183	67,133 57,992	49,916	detention admin. detention shift supvr.	2	43,044	67,133	48,700	40	paid	yes
		 	 	captain	1			47,597 43,145		2	30,590	47,710	33,967	+	 	+
		1	1	lieutenant sergeant	15	35,412 33,726	55,231 52,601	41,091		12 37	26,425 25,167	41,214 39,252	29,186 27,780		-	+
		+	 	corporal	8	29,134	45,439	36,383	acterition oniter i	31	23,107	33,232	21,100		!	+
		 	+	patrol shift supvr.	4	32,210	50,096	37,250							 	+
		+	+	detective/investigator	- 4	32,210	50,096	35,454						+	 	+
		+	+	deputy	23	27,746	43,275	32,981						+	 	+
Vilkes	60,193	93,299	79,627	5 chief	1	47,298	73,312	57,269	detention supervisor	1	32,945	51,065	36,597	43	paid	yes
v(CO	100,190	33,233	10,021	major	2	43,646	67,651	51,473	detention shift supvr.	7	28,054	43,484	30,506	+**	Paid	yes
		+	+	captain	2	41,927	64,987	47,471		17	25,888	40,126	27,550	+	 	+
		 	+	lieutenant	5	35,702	55,338	40,009		··-	_0,000	10,.20		+	 	+
		 	+	sergeant	7	31,647	49,053	36,032			+	+	-+	+	 	+-
		+	+	detective/investigator	15	31,647	49,053	34,100						+	 	+
		 	 	deputy	32	28,054	43,484	29,952			+			+		+-
/ilson		+	144,517	6 major	1	49,956	84,456	70,176	detention admin.	1	37,716	63,792	52,635	no data	no data	yes
		1	.44,517	captain	3	37,716	63,792	53,701		17	29,844	50,460	31,775	. io data	data	703
		 	+	lieutenant	7	36,000	60,840	43,524		32	28,488	48,132	29,052	+	 	+-
		 	+	sergeant	7	34,356	58,092	40,245	Storidori Omool I	-	20,700	70,102	20,002	-	 	+
		+	+	detective/investigator	10	32,760	55,416	36,783			-		-+	+	 	+
		+	+	deputy	30	29,844	50,460	32,966			+			+	 	+
		t	 	investigator	11	32,760	55,416	36,264						+	 	+
'adkin	56,835	85,253	+	5 major	1	42,915	64,373	52,397	detention admin.	1	32,411	48,617	39,560	42.5	comp time	yes
uuniii	50,000	55,255	+	captain	1	39,073	58,610	47,709	detention officer		28,159	42,239	29,652	72.0	Comp une	ycs
			+	lieutenant		35,577	53,366	vacant	Gotorium omool		20,100	72,200	120,002			+

County Salaries in North Carolina 2012

lanuary 1, 2012																
	Sheriff			Chief Deputy and Deputies					Detention/Correctional	Positions				Policy Data		
County	Min.	Max.	Actual	Title	No.	Min.	Max.	Avg.	Title	No.	Min.	Max.	Avg.	Avg Hrs/Wk	Court Time	Cars
				sergeant	5	\$32,411	\$48,617	\$35,903	1							1
				detective/investigator	4	30,914	46,371	32,719								1
				deputy	17	29,483	44,225	30,595								
'ancey	\$51,545	\$77,060	\$61,360	lieutenant	3	30,138	45,056	38,948	detention admin.	1	\$26,034	\$38,921	\$34,744	42	paid	yes
•				detective/investigator	2	28,703	42,910	36,582	detention officer	13	23,613	35,302	31,642			
				deputy	7	26,034	38,921	33,658								
	ļ	ļ												ļ		+
Position function	s as patrol ι	ınit supervisi	_L or		+	+								 	+	+
Also \$5,100 trave						T									1	1
. Also \$5,700 trave																1
Also \$9,000 trave	el allowance															
. Assigned car																1

January 1, 201	Telecommunications		+			Telecommunicat	tions				
County	Title	No.	Min.	Max.	Avg.	County	Title	No.	Min.	Max.	Avg.
lamance	telecommunicator supvr.	1	\$34,986	\$55,979	\$57,956	Jackson	1133	- 1.0.	1	1110000	7119.
	shift supvr.	4	32,037	51,261	40,883	Johnston	sr. telecommunicator	7	\$30,007	\$44,292	\$34,862
	telecommunicatorEMD	17	29,338	46,941	30,745		telecommunicator	3	28,715	42,384	30,282
lexander	telecommunicator supvr.	1	37,483	51,671	38,421	Jones	n/a			1=,000	
	shift supvr.	2	27,871	38,421	29,285	Lee	telecommunicator	4	30,320	42,448	30,809
	telecommunicator	5	24,032	33,128	25,504	Lenoir	telecommunications supvr.	1	31,468	55,529	35,972
lleghany	telecommunicator	3	23,923	35,885	23,923		shift supvr.	3	27,416	48,378	29,525
nson	telecommunicator supvr.	1	34,587	51,057	36,459		telecommunicator	16	23,888	42,154	28,079
she	chief telecommunicator	1	36,072	50,967	36,972	Lincoln	telecommunications supvr.	1	41362	63100	48011
	assistant chief	1	33,114	46,788	35,658		shift supvr.	1	33,947	51,789	39,405
	telecommunicator	6	30,384	42,930	31,890		sr. telecommunicator	4	29,273	44,658	35,563
very	telecommunicator supvr.	1	36,790	51,304	39,168		telecommunicator	13	26,520	40,458	30,181
	shift supvr.	1	29,075	40,546	29,496	McDowell	telecommunicator II	1	27,258	40,071	31,644
	dispatcherEMD trainers	3	26,882	37,488	29,109		telecommunicator I	1	25,938	38,139	27,600
	dispatcherEMD	5	28,848	36,045	26,158		telecommunicator trainee	2	23,484	34,518	23,484
eaufort	telecommunicator supvr.	1	35,861	50,205	40,730		telecommunicatorEMD	3	27,258	40,071	27,948
	telecommunicator	10	27,511	38,515	30,183	Macon	n/a		1 ,200	1.0,07.1	,0.10
ertie	telecommunicator supvr.	1	31,847	47,012	31,847	Madison	telecommunicator III	1	+	-	27,893
	telecommunicator II	- 	25,801	38,088	27,950	IVIGGISOTI	telecommunicator II	2	+	-	24,118
	telecommunicator I	3	25,801	38,088	24,573		telecommunicator I	3	-	-	23,351
laden	telecommunicator supvr.	1	27,159	37,656	32,957	Martin	telecommunicator supvr.	1	28,275	43,594	43,504
	telecommunicator II		27,139	34,398	30,162	Iviaruii	telecommunicator III		26,094	41,715	32,586
	telecommunicatorEMD	9	24,635	31,209	25,991		telecommunicator II	4	24,962	39,904	28,243
rupowiok	n/a		24,033	31,209	23,331		telecommunicator I	3	22,837	36,507	22,837
runswick uncombe			40,570	62,018	44,844	Mecklenburg	telecommunicator	8	27,606	56,848	36,075
uncombe	telecommunicator supvr.		31,127	47,601	35,871			0	27,000	30,040	30,073
	telecommunicator II	5				Mitchell	n/a				
	telecommunicator I	13	28,523	43,631	32,211	Montgomery					
urke	telecommunicator	<u> </u>	25,596	39,674	28,066	Moore	telecommunicator supvr.	1	29,120	45,718	44,103
abarrus	deputy sheriff	/	33,949	52,425	43,594		telecommunicator	5	26,395	41,433	33,391
	telecommunicatorEMD	8	32,339	49,941	34,870	Nash	n/a				
aldwell	telecommunicator supvr.		31,351	52,252	44,010	New Hanover	telecommunications supvr.	1	54,558	83,678	58,376
	shift supvr.	3	25,158	41,930	29,980		shift supvr.	4	41,205	63,190	43,384
	telecommunicatorEMD	10	24,074	40,124	27,285		telecommunicatorzone 2	4	29,806	45,718	38,265
amden							telecommunicatorzone 1	44	29,224	45,718	38,265
arteret	telecommunicator supvr.	4	32,164	51,463	32,864	Northampton	telecommunications supvr.	1	26,623	46,981	32,439
	telecomm. asst. supvr.	3	29,276	46,841	29,276		telecommunicator	3	24,148	42,612	26,010
	telecommunicatorEMD	13	25,153	40,245	26,066	Onslow	telecommunications supvr.	1	60,004	96,007	64,264
	telecommunicator	1	25,153	40,245	25,153		shift supvr.	4	30,804	49,287	38,001
	training/QA supv.	1	33,708	53,933	35,666		telecommunicatorEMD	18	24,345	38,952	27,570
aswell						Orange	telecommunications supvr.	1	44,781	71,588	68,602
atawba	telecommunicator supvr.	1	50,815	78,845	55,908		shift supvr.	4	38,615	61,730	57,139
	shift supvr.	3	34,402	53,352	40,852		asst. supervisor	6	34,984	55,925	45,682
	telecommunicatorEMD	24	29,707	46,088	31,816		telecommunicatorEMD	15	33,297	53,228	34,130
hatham	telecommunicator supvr.	1	35,780	52,864	42,128	Pamlico	system coordinator	1	23,546	41,347	29,046
	shift supvr.	4	30,909	45,666	35,555		telecommunicator	4	23,546	40,145	25,207
	telecommunicator	12	28,035	41,420	30,144	Pasquotank	telecommunications supvr.	1	38,824	54,353	47,325
herokee	telecommunicator supvr.	1	28,408	44,360	40,876		shift supvr.	2	27,429	38,401	35,428
	telecommunicatorEMD	7	26,426	40,926	30,027		telecommunicator II	2	30,566	35,043	33,375
howan	telecommunicator supvr.	1	33,390	59,962	vacant		telecommunicator I	11	26,163	38,401	29,316
	shift supvr.	5	24,916	44,743	29,969	Pender	telecommunications supvr.	1	40,383	64,613	40,383
	dispatcher	4	23,729	44,743	24,337		shift supvr.	2	31,641	50,626	31,641
lay	telecommunicator supvr.	1	T		38,009		asst. 911 director	1	33,223	53,157	33,555
	telecommunicatorEMD	8	1		25,552		telecommunicatorEMD	14	28,700	45,919	29,018
leveland	shift supvr.	4	33,882	52,860	38,088	Perquimans	chief telecommunicator	1	27,724	41,988	38,082
_	telecommunicator	12	28,092	43,482	31,584	- 4	telecommunicator	8	23,249	35,210	31,410
olumbus	telecommunicator supvr.	1	25,974	52,620	36,130	Person	telecommunications supvr.	ŭ	31,066	48,152	vacant
	shift supvr.	2	24,762	49,727	30,603		shift supvr.	1	31,066	48,152	vacant
	telecommunicator IV	2	24,762	49,727	35,527	Pitt	telecommunications supvr.	1	55,363	87,502	64,492
	telecommunicator III	3	21,490	32,940	22,211	1 111	shift supvr.	5	36,305	57,380	43,706

	Telecommunications		 			Telecommunica	tions				
County	Title	No.	Min.	Max.	Avg.	County	Title	No.	Min.	Max.	Avg.
Journey	telecommunicator I	3	\$20,502	\$40,910	\$20,502	County	telecommunicator advanced	3	\$34,644	\$54,752	\$42,969
	telecommunicatorEMD	4	24,762	49,727	36,670		telecommunicator advanced	2	33,055	49,855	38,158
raven	communications supv.	1	35,849	72,419	41,258		telecommunicator intermediate	3	31,540	49,855	33,321
	telecommunicator II	2	29,716	60,039	34,258	Polk	telecommunications supvr.	1	32,472	53,209	37,658
	telecommunicator I	7	27,055	54,663	28,890	1 OIK	telecommunications supvi:	1	25,442	41,690	34,196
umberland	n/a		27,000	34,003	20,030		telecommunicator II	1	23,078	37,816	31,974
urrituck	telecommunicator supvr.	1	39,858	55,160	45,543		telecommunicator I	6	23,078	37,816	25,564
unituck	shift supvr.	2	32,716	45,159	35,330	Randolph	n/a	- 0	23,070	37,010	23,304
	telecommunicatorEMD	10	30,929	42,656	32,113	Richmond	telecommunicator	6	22,956	33,381	28,337
are	shift supvr.	5	33,690	55,590	42,475	Robeson	telecommunications supvr.	1	38,253	47,434	45,904
ui C	telecommunicator II	5	30,853	50,906	36,024	Robeson	shift supvr.	4	32,159	39,877	38,591
	telecommunicator I	14	28,254	46,618	31,370		telecommunicator	11	29,111	36,098	31,016
	telecommunicatorEMD	1	40,176	66,292	49,687	Rockingham	telecommunications supvr.	11	42,092	63,138	50,576
avidson	telecommunicator supvr.	1	47,158	70,736	50,194	Rockingham	lead telecommunicator	4	no data	03,130	30,370
aviusori		4	27,656	41,484	31,746	Powon		1	56,071	89,009	62,477
avie	telecommunicator I telecommunicator supvr.	- 4	34,858	54,058	56,264	Rowan	telecommunications supvr. shift supvr.	4	32,645	51,821	38,314
avic		1	30,111	46,697	38,408		•	16	26,818	42,571	28,621
	shift supvr.		27,311	42,355	36,517	Duthorford	telecommunicator	10	39,372	59,323	48,031
	sr. telecommunicator telecommunicatorEMD	6	26,010	40,338		Rutherford	telecommunicator director		35,648	53,712	37,932
unlin		ال	20,010	40,330	32,331		shift supvr.	4	29,222	44,030	30,333
uplin	n/a		22.042	FC 00F	50.050		senior telecommunicator				
urham	telecommunicator II	1	33,043	56,885	50,058	<u> </u>	telecommunicatorEMD	12	26,457	39,865	27,467
a	telecommunicator I	8	29,933	51,534	34,537	Sampson	1.1		04.400	04.500	00.050
dgecombe	telecommunicator director	1	32,431	56,201	36,035	Scotland	telecommunicator	4	24,420	34,500	26,656
	telecomm. asst. director	1	29,416	50,976	32,685	Stanly	telecommunications supvr.	1	44,264	66,397	54,990
	telecommunicator	4	24,201	41,938	25,151		telecommunicator III	- 1	30,921	46,333	42,857
orsyth	telecommunicator supvr.	1	47,614	77,373	58,676		telecommunicator II	5	28,231	42,346	32,683
	shift supvr.	8	32,223	52,362	42,514		telecommunicator I	8	25,803	38,704	29,258
	telecommunicator	43	29,293	47,602	29,567	Stokes	telecommunications supvr.	1	30,439	49,566	33,960
ranklin	telecommunicator supvr.	1	36,242	51,773	41,060		telecommunicator	1	27,060	44,063	29,012
	shift supvr.	4	30,159	43,086	32,579	Surry	n/a				
	telecommunicatorEMD	10	28,806	41,155	30,440	Swain	telecommunicatorEMD	7	21,594	31,822	23,881
aston	shift supvr.	5	37,379	57,952	48,595	Transylvania	telecommunicator III	1	14.27	21.40	20.68
	animal control dispatcher	2	23,126	36,853	28,041		telecommunicator II	7	12.32	18.49	14.82
	warrant records clerk	2	21,593	33,479	28,884	Tyrrell	telecommunications supvr.		detention a	dmin	
	telecommunicator-EMD	41	26,527	41,126	31,219		telecommunicator	1			21,120
ates	telecommunicator	4	24,850	32,188	25,577	Union	master dispatcher	1	32,162	48,244	40,423
iraham							dispatcher I	6	29,409	44,114	32,622
ranville	telecommunicator supvr.	1	31,470	55,514	38,856		telecommunicatorEMD	26	29,409	48,244	30,933
	telecommunicator II	2	25,890	45,669	34,350	Vance			n/a		
	telecommunicator I	12	23,748	41,418	26,900	Wake	telecommunications supvr.	1	42,300	72,200	45,178
ireene	telecommunicator supvr.	1	25,361	35,340	31,527		telecommunicator II	4	32,750	55,750	42,962
	telecommunicator I	6	23,045	32,099	25,433		telecommunicator I	12	28,900	49,000	32,765
uilford	n/a					Warren	telecommunications supvr.	1	37,041	59,442	42,591
alifax	telecommunicator supvr.	1	37,987	61,665	41,956		shift supvr.	1	26,324	42,241	26,324
	shift supvr.	4	29,630	48,099	30,755		telecommunicator	8	23,876	38,314	24,221
	telecommunicator-EMD	9	25,527	41,438	25,211	Washington	telecommunications supvr.	1	24,996	36,228	29,016
arnett	communications manager	1	43,662	67,676	52,571		telecommunicator	6	23,148	33,504	26,856
	shift supvr.	3	33,916	52,570	37,234	Watauga	telecommunications supvr.	1	34,923	54,131	43,625
	telecommunicatorEMD	11	31,177	48,324	35,410		shift supvr.	2	33,419	51,798	39,537
aywood	telecommunicator supvr.	1	29,823	44,734	33,417		telecommunicator II	6	31,979	49,568	32,245
	sheriff's dispatcher	5	25,008	37,512	30,291		telecommunicator I	1	30,602	47,433	30,602
enderson	director communications	1	44,990	69,742	62,620	Wayne	shift supvr.	3	32,120	50,096	35,455
	telecommunicator V	2	35,568	55,120	45,479		telecommunicatorEMD	23	29,134	45,439	30,609
	telecommunicator IV	4	32,864	50,981	43,124	Wilkes	telecommunications supvr.	1	34,296	53,159	39,528
	telecommunicator III	10	30,389	47,133	34,303		shift supvr.	3	28,054	43,484	29,752
	telecommunicator I	0	27,040	41,891			telecommunicator	7	25,888	40,126	27,562
ertford	telecommunicator supvr.	1	24,585	38,107	33,569	Wilson	shift supvr.	4	34,356	58,092	39,969
	dispatcher	3	21,237	32,918	22,313		telecommunicator III	4	31,260	52,872	36,492
oke	telecommunicator I		27,123	38,324	29,903		telecommunicator II	14	29,844	50,460	36,492

County Salaries in North Carolina 2012

TABLE 16. SHERII	FF'S OFFICE POSITIONS. Pa	rt Two: I	Emergency	Telecommuni	cations						
January 1, 2012											
	Telecommunications					Telecommuni	cations				
County	Title	No.	Min.	Max.	Avg.	County	Title	No.	Min.	Max.	Avg.
Hyde						Yadkin	telecommunications supvr.	1	\$37,285	\$55,928	\$45,431
Iredell	telecommunicator supvr.	1	\$53,415	\$82,897	\$75,386		telecommunicatorEMD	12	26,861	40,292	28,210
	shift supvr.	4	32,570	50,516	35,807	Yancey	telecommunicator	5	23,613	35,302	29,855
	telecommunicator II	11	32,570	50,516	35,807						
	telecommunicatorEMD	18	28,459	44,140	32,563						



	officer	2	620 142	\$40,154	\$30,858				
Dare	onicer	3	\$29,142 n/a	\$40,154	\$3U,636		n/a		
Dare Davidson	supervisor	1	40,775	61,163	40,775	3	\$30,493	\$45,739	\$33,613
Javiusuri 	deputy	3	30,493	45,739	33,613	3	\$30, 4 93	343,739	φου,στο
Davie	deputy officer	1	26,677	44,473	31,617		n/a		
Duplin	officer	0	32,023	56,868	31,017	1	21,550	38,271	21,550
Jupilii	deputy officer	0	25,250	44,840			21,550	30,271	21,550
Durham	supervisor	2	33,043	56,885	51,073	-	n/a		
Juillalli	officer II	2	29,933	51,534	39,093		II/a		
	officer I	7	28,491	49,052	31,880				
Edgecombe	supervisor	1	25,411	44,035	27,036	1			\$7.45/hr.
<u>agecombe</u>	officer I	2	21,951	38,039	21,951				φ1.43/III.
orsyth	supervisor	1	37,129	60,335	55,868	6	18,228	29,620	18,855
- Ol Syll I	officer I	8	32,486	52,789	39,410	0	10,220	29,020	10,000
ranklin	supervisor	1	43,549	62,213	45,391		n/a		
Talikilli	officer	3	27,512	39,304	31,995		II/a		
Gaston		2	34,901	54,111	47,986		n/a		
Gates	supervisor		n/a	34,111	47,900		II/a		
Graham			11/a						
Granville	ouponioor	1	27 164	47,916	42,184	1	10.210	24.062	19,793
Jianville	supervisor officer	3	27,164 23,479	41,417	26,353	1 1	19,310	34,063	19,793
	officer II	3	23,479	32,099	26,364		n/a		
Greene	officer I	1	20,936	29,147					
Guilford		1		60,623	17,173		2/2		
Juliloru	supervisor	2	35,661		36,748		n/a		
1-1:4	specialist	8	29,338	49,875	32,398		47.040	07.040	47.000
Halifax	lead officer	1	23,112	37,518	37,578	1	17,212	27,846	17,636
1	officer II	3	21,991	35,699	23,245	<u> </u>	00.040	07.000	04.070
Harnett	supervisor	1	36,896	57,189	40,586	2	23,218	27,862	24,379
·	officer I	5	28,659	44,421	32,442				
Haywood	supervisor	1	29,823	44,734	41,445		n/a		
	lead officer	1	26,133	39,198	26,659				
	officer	4	23,931	35,866	25,367				
Henderson	supervisor II	1	41,621	64,501	58,822	2	21,665	33,579	22,425
	deputy III	2	32,864	50,981	37,523		n/a		
	deputy II	0	31,616	49,026					
Hertford	supervisor	1	22,299	34,564	23,662		n/a		
	officer .	1	20,226	31,350	20,226	1-1-	04.5=5		
loke	supervisor	1	29,174	41,222	36,434	2	21,873	30,907	22,981
	officer II	1	26,462	37,389	29,209				
	officer I	1	24,001	33,913	24,001				
Hyde			n/a				n/a		
redell	supervisor	1	40,782	63,253	57,822	5	23,773	36,873	25,620
	field supervisor	1	31,137	48,294	31,607				

	officer I	6	\$28,459	\$44,140	\$30,665					\perp
Jackson										\perp
Johnston	director	1	44,590	75,692	62,984	2	\$26,294	\$38,812	\$26,541	
	sr. control officer	1	31,356	46,285	38,095					
	control officer	3	28,715	42,384	31,196					
Jones			n/a				n/a			
_ee	supervisor	1	36,296	50,815	36,297		n/a			
	officer	2	31,715	44,401	31,745					
_enoir	officer II	2	22,813	40,258	24,568		n/a			
₋incoln	supervisor	1	35,666	54,411	35,666	3	24,025	36,652	24,841	
	officer	4	26,520	40,458	27,708					
McDowell	officer	2	27,258	40,071	27,258	1	18,318	26,924	18,318	
Macon	supervisor	1	36,063	54,095	41,326	1	22,140	33,208	22,804	
	officer I	2	25,629	38,445	28,105					
Madison	supervisor	1			32,000	3			20,696	
	officer	2			22,901					
Martin			n/a			2	22,837	36,507	23,409	
Mecklenburg			n/a				n/a			T
Mitchell			n/a				n/a			
Montgomery										Т
Moore	officer II	4	29,110	45,702	33,667	7	21,723	34,105	26,021	
Nash	supervisor	1	28,604	45,766	37,166		n/a			T
	officer II	4	27,412	43,859	33,779					
New Hanover	supervisor	1	41,205	63,190	55,416	3	26,437	40,518	27,188	T
	officer	7	29,224	44,866	33,943					T
Northampton	officer II	1	24,148	42,612	38,444	1	18,920	33,388	19,879	\top
Onslow	supervisor	1	33,318	53,309	48,695	2	20,810	33,297	22,710	\top
	officer II	5	26,332	42,131	33,629					T
Orange	supervisor	1	51,931	83,020	52,977	7	26,011	41,584	26,603	
<u>y</u>	officer	5	31,693	50,665	34,333					十
Pamlico	officer	1	22,826	40,145	vacant		n/a			\top
Pasquotank	officer	2	24,897	34,856	28,100		n/a			\top
Pender	supervisor	1	42,402	67,844	43,463	1	24,792	39,667	24,792	\top
	officer II	1	28,700	45,919	31,878		,	·	,	\top
	officer I	4	26,031	41,650	26,081					\top
Perquimans	officer I	2	25,388	38,448	26,356		n/a			+
Person	supervisor	1	39,536	61,281	41,252	1	25,411	39,387	28,860	+
	officer	2	27,538	42,684	31,140			,		+
Pitt	supervisor	1	43,794	69,216	48,098		n/a			+
	officer II	3	28,718	45,389	33,588		12			+
Polk	officer	1	25,442	41,690	26,730		n/a			+
Randolph	supervisor	1	32,802	50,149	35,984	 	n/a			+
.c.ruoipii	officer II	3	27,290	41,371	29,910		14			+

	officer I	3	\$24,960	\$37,690	\$27,290				
Richmond	officer	2	22,956	33,381	23,776		n/a		
Robeson	officer II	3	27,587	34,209	31,266	1			vacant
Rockingham			n/a			4	\$18,219	\$27,329	\$18,219
Rowan	supervisor	1	36,016	57,182	51,821		n/a		
	officer II	1	28,168	44,715	33,624				
	officer I	6	25,531	40,528	29,457				
Rutherford	supervisor	1	32,276	48,031	35,207	1	25,175	37,932	25,175
	deputy	1	29,221	44,030	30,033				
Sampson									
Scotland	officer II	1	25,536	36,084	28,896		n/a		
	officer I	1	23,340	32,988	25,140				
Stanly	supervisor	1	30,921	46,333	37,625		n/a		
	officer II	4	26,989	40,484	32,231				
Stokes	supervisor	1	26,020	42,369	28,175	1	19,773	32,197	20,989
	officer	2	21,386	34,824	22,478				
Surry	supervisor	1	31,320	51,864	vacant		n/a		
	officer II	5	27,600	45,216	28,404				
	vet tech II	1	27,060	45,216	30,012				
	officer I	0	25,500	41,352					
Swain	officer	1	25,750	37,946	29,236		n/a		
ransylvania –	supervisor	1	14.98	22.47	20.68		n/a		
	officer I	2	12.94	19.41	17.36				
「yrrell	supervisor	1			24,206		n/a		
Jnion	supervisor	1	45,905	68,857	56,719	2	22,496	33,744	31,579
	deputy II	2	33,622	50,434	35,816				
	deputy I	4	32,162	48,244	33,974				
/ance	supervisor	1	31,008	49,608	35,640		n/a		
	lead officer	1	26,004	41,592	26,688				
	officer	2	24,876	39,804	24,876				
Vake	supervisor	1	32,750	55,750	49,400	10	20,400	34,600	26,262
	officer	6	25,500	42,500	31,765				
Varren	supervisor	1	37,041	59,442	42,000	1	19,643	31,521	19,643
	officer I	2	23,876	38,314	23,876				
Vashington	officer	1	24,060	34,860	25,944		n/a		
Vatauga	supervisor	1	33,419	51,798	35,140		n/a		
	officer	1	30,602	4,743	30,602				
Vayne	supervisor	1	30,590	47,710	38,203	1	21,740	33,907	21,740
	officer II	2	25,167	39,252	26,821				
	officer I	1	22,827	35,602	22,877				
Wilkes	supervisor	1	34,296	53,159	50,886	4	24,868	38,545	27,592
	officer	3	26,949	41,771	30,680				
-	specialist	2	22,948	35,569	24,875				

Wilson	supervisor	1	\$36,000	\$60,840	\$40,925	1	\$20,520	\$34,704	\$24,000	
	officer	5	29,844	50,460	31,423					
Yadkin	supervisor	1	33,960	50,940	39,378		n/a			
	officer	2	25,643	38,465	25,415					
Yancey			n/a				n/a			



									ITMT internal " 1	142	620.005	DET 100	1004 007
			 						EMT—intermediate EMT—basic	13	\$30,285 27,470	\$57,106 49,330	\$31,037 27,940
Clay			\$50,358			\$45,706			EMT—paramedic	8	21,410	45,550	30,608
		<u> </u>	1						EMT—intermediate	3			27,886
Cleveland	\$51,612	\$80,574	80,574	n/a			2,928	both	training officer	1	35,484	55,380	49,260
									shift supervisor	3	32,310	50,442	38,994
		_							EMT—paramedic EMT—intermediate	52 8	30,858 26,022	48,132 40,596	38,994 26,808
		+	+					-	EMTbasic	1	25,590	39,906	25,590
Columbus	n/a	1	1	n/a			_		n/a		20,000	00,000	20,000
Craven	n/a			n/a					n/a				
Cumberland	n/a			n/a					telecommunicator	24	30,805	51,845	31699
O	60.070	07.000	05 554	640.400	000 400	F4.450	0.404	4:	telecommunicator—EMD	10	30,805	51,845	35,015
Currituck	63,072	87,663	65,554	\$49,169	\$68,199	54,156	2,184	time one-half pay	training officer shift supervisor	5	45,214 45,214	62,660 62,660	54,156 50,379
		+	+		+				EMT—paramedic	39	38,072	52,658	41,075
		-			-			-	EMT—intermediate	14	30,929	42,656	33,344
									EMTbasic	11	27,357	37,656	28,397
Dare	60,226	99,358	96,358	49,735	79,576	79,576	2,912	time one-half pay	training officer	1	49,737	79,576	79,576
ļ		_	 						shift supervisor	3	43,087	68,938	58,046
			+						crew chief EMT—paramedic	10 36	37,326 32,336	59,723 51,739	43,211 36,160
-			+ +		-	+			EMT—intermediate	30	29,385	47,017	30,100
ļ			 		+			<u> </u>	EMTbasic	4	25,457	40,732	27,660
Davidson	44,912	67,368	44,912	n/a			3,120	fluctuating wkweek	shift supervisor	3	42,784	64,177	50,130
									EMT—paramedic	42	33,566	50,349	37,091
									EMT—intermediate	13	29,075	43,613	29,075
									EMTbasic	13	25,056	37,584	26,112
Davie	n/a		+	38,431	59,599	51,381	2,184	time one-half pay	telecommunicator—EMD training officer	40	29,075 36,601	43,613 56,761	29,972 44,388
Davie	II/a	-	+	30,431	39,399	31,361	2,104	line one-nan pay	shift supervisor	4	34,858	54,058	43,794
		-							EMT—paramedic	21	33,198	51,484	37,084
									EMT—intermediate	4	28,677	44,473	30,168
									EMT—basic	2	26,010	40,338	27,994
Duplin	n/a			36,064	64,042	43,099	2,190	fluctuating wkweek	training officer	1	36,064	64,042	48,537
									EMT—paramedic EMT—intermediate	34 12	29,583 27,331	52,537	32,344 28,266
			-			-			EMTbasic	20	25,520	48,537 44,840	25,301
Durham	62,791	108,096	99,679	54,143	93,210	88,718	2,080	time one-half pay	training officer	1	46,687	80,374	79,706
		,	100,010		1 2,2.2				shift supervisor	4	42,298	72,816	70,396
									EMT—paramedic	47	31,449	54,143	38,014
									EMT—intermediate	24	27,119	46,687	31,903
Edmanaha	20.400	00.040	42.000	-/-					EMT—basic	9	24,567	42,298	26,123
Edgecombe Forsyth	39,420 73,218	66,313 118,980	43,800 102,190	n/a 56,757	92,231	70,948	2,184	time one-half pay	n/a shift supervisor	4	47,614	77,373	58,329
1 Olsytti	73,210	110,900	102,130	30,737	92,231	70,940	2,104 or	Time one-nan pay	training officer	4	47,614	77,373	55,877
			 		_		2,912		EMT—paramedic	95	32,486	52,789	34,969
									EMT—basic	28	26,314	42,759	23,825
									telecommunicator	41	29,294	47,602	29,567
Franklin	n/a			n/a			2,184	fluctuating wkweek	training officer		39,727	56,753	45,843 40,705
			+						shift supervisor EMT—paramedic	42	34,615 31,577	49,450 45,110	33,552
			+						EMT—intermediate	4	28,806	41,155	30,072
					-		_		EMT—basic	2	26,277	37,539	26,606
Gaston	64,706	100,317	100,317	49,180	76,239	72,519	2,080	time one-half pay	training officer	1	42,876	66,466	58,952
									shift supervisor	4	40,034	62,066	54,291
									EMT—paramedic	81	30,427	47,168	37,893
Catoo	n/o	-	1	n/a	-	-		-	telecommunicator	41	26,527	41,126	31,219
Gates Graham	n/a	-	+	n/a	-			-	telecommunicator-EMS	4	24,850	32,188	25,577
Granville	n/a	+	 	n/a	-			+	n/a		+		-
Greene	n/a	+	 	n/a			2,080	fluctuating wkweek	EMT—intermediate	19	25,361	35,340	27,044
									EMT—basic	2	21,970	30,594	22,975
Guilford	emergency	services directo	r	60,992	103,686	88,554	2,912	no data	shift supervisor	4	45,513	77,372	67,758
									training officer	3	45,513	77,372	64,263
			 						crew chief EMT—paramedic	16 94	41,282 33,963	70,179 57,737	53,242 36,858

									EMT—basic	9	\$25,343	\$43,084	\$25,343
Halifax	n/a			\$46,340	\$75,225	\$49,309	1,872	time one-half pay	training officer	1	37,987	61,665	37,987
							 		shift supervisor crew chief	4	36,145 34,393	58,676 55,832	36,145 34,393
							 		EMT—paramedic	15	32,726	53,125	33,936
							 		EMT—intermediate	11	29,630	48,099	30,000
									EMTbasic	7	26,827	43,549	27,502
									telecommunicator	9	24,289	39,429	25,211
									telecommunicator-EMD	4	26,827	43,549	25,846
Harnett	\$56,210	\$87,126	\$69,309	n/a			2,920	time one-half pay	training officer shift supervisor	1 3	47,498	73,622	62,500 56,743
					_				EMT—paramedic	29			44,298
									EMT—intermediate	6			34,901
							 		EMT—basic	12			33,750
Haywood	48,842	73,263	68,654	n/a			no data	no data	training officer	1	39,193	58,790	48,120
									shift supervisor	3	31,450	47,177	59,319
									crew chief	10	29,823	44,734	54,316
									EMT—paramedic	23	29,823	44,734	47,768
	50.444		70,000					L	EMT—intermediate	7	26,133	39,198	38,015
Henderson	53,411	82,758	70,000	n/a			2,184	time one-half pay	shift supervisor EMT—paramedic	38	38,480 30,389	59,634 47,133	52,988 34,503
							+	 	EMT—intermediate	0	28,122	43,555	34,503
									EMT—basic	0	27,040	41,891	
Hertford	38,139	59,116	46,682	n/a			 	<u> </u>	EMT—intermediate	9	28,640	44,113	29,030
							tt	<u> </u>	EMT—basic	6	24,585	38,107	25,830
Hoke	n/a			n/a					n/a				
Hyde													
Iredell	55,872	86,657	67,195	46,673	72,390	49,552	2,912	no data	training officer	1	38,989	60,472	35,834
							 		shift supervisor	3	37,274	57,812	43,724
							 		crew chief EMT—paramedic	48	35,685 31,137	55,270 48,294	43,503 38,778
							 		EMT—intermediate	4	28,459	44,140	29,323
									EMT—basic	0	20,773	32,219	20,020
									telecommunicator EMS	18	28,459	44,140	30,823
Jackson													
Johnston	53,176	90,266	67,912	n/a			2,176	both	training officer	0	39,078	57,678	
							ļ		shift supervisor	4	37,394	55,193	43,867
									EMT—paramedic EMT—intermediate	42 5	32,767	48,366 46,285	33,197 28,850
							 		EMT-basic	27	31,356 27,475	40,265	26,998
							 		telecommunicator—EMD	12	28,715	42,384	31,545
Jones	37,630	47,446	37,630	n/a			2,016	fluctuating wkweek	EMT—intermediate	8	28,486	35,930	28,885
							†	1	telecommunicator	10	25,113	31,292	25,113
Lee	n/a			n/a					n/a				
Lenoir	34,495	60,870	47,882	n/a			1,872	time one-half pay	shift supervisor	5	31,468	55,529	37,406
							ļ		EMT—paramedic	28	28,707	50,657	31,729
							 		EMT—intermediate EMT-basic	13 9	26,185 23,888	46,207 42,154	28,772 26,481
Lincoln	37,776	103,397	80,651	50,395	76,882	51,663	2,185	no data	training officer	1	45,656	69,651	46,804
	01,110	100,007	00,001	30,000	7 0,002	01,000	1 2,100	data	shift supervisor	4	39,369	60,060	40,993
			+				 	†	EMT—paramedic	31	33,947	51,789	35,213
									EMT—intermediate	4	30,755	46,918	32,952
									EMT-basic	8	27,862	42,506	29,309
McDowell	42,642	62,676	50,118	n/a			2,920	fluctuating wkweek	training officer	1	31,644	46,516	44,262
									shift supervisor	2	31,644	46,516	35,388
							 		crew chief	10	31,644	46,516	31,644
Macon	n/a			n/a			2,288	no data	crew chief	18	30,108	44,262	30,108 48,221
MICON	11/4			il/a			2,200	no data	training officer	1	29,668	44,503	44,989
		1			_		 		EMT—paramedic	33	28,256	42,383	35,008
				<u>-</u>			1 1		EMT—intermediate	2	25,629	38,445	27,061
									telecommunicator	9	23,246	34,870	27,912
Madison	n/a			n/a					telecommunicator	9			27,893
Martin	n/a			n/a					n/a				
Mecklenburg Mitchell	n/a	_		n/a		_	 		n/a	4	26 604	38,001	20.000
ivinchell	n/a	- 1	1	n/a	1	1	1 1	1	telecommunicator—EMD	14	26,601	I UU.oci	30,900
Montgomery							 	 					

									shift supervisor	3	\$45,175	\$40,908	\$54,013
									crew chief	3	40,980	64,316	48,507
									EMT—paramedic EMT—intermediate	26 3	37,118 32,092	58,324 50,401	42,344 37,640
								-	EMT—intermediate	7	29,095	46,707	30,494
								-	telecommunicator—EMD	14	26,408	41,454	31,371
Nash	n/a			\$56,558	\$90,493	\$62,914	2,912	fluctuating wkweek	training officer	1	49,137	78,619	54,098
									shift supervisor	4	42,690	68,304	48,321
									EMT—paramedic	32	35,390	56,624	39,550
									EMT—intermediate EMTbasic	11	31,146 28,604	49,834 45,766	34,215 30,760
								-	telecommunicator—EMD	11	29,848	47,757	39,485
									telecommunicator	15	28,604	45,766	31,903
New Hanover	n/a			n/a					telecommunicator	46	29,224	44,866	31,105
Northampton	\$27,955	\$49,329	\$30,857	37,462	66,105	39,334			EMT—paramedic	15	33,979	59,959	35,851
									EMT—intermediate	6	30,820	54,385	32,390
						-			EMT—basic telecommunicator	4	27,955 24,148	49,329 42,612	29,638 26,100
		-							telecommunicator—EMD	12	24,148	42,612	26,763
Onslow	62,404	99,847	73,068	n/a			2,184	both	shift supervisor	4	47,422	75,875	58,062
									training officer	1	38,978	62,364	46,269
									crew chief	8	42,158	67,453	46,801
									EMT—paramedic	94	36,037	57,659	39,714
Oranga	47,048	75,211	52,174				2,080	time one half nov	telecommunicator	18	24,345 38,615	38,952 61,730	27,570 45,450
Orange	47,040	75,211	52,174	n/a			2,000	time one-half pay	training officer shift supervisor	1/2	38,615	61,730	47,632
									EMT—paramedic	33	34,984	55,925	35,920
									EMT—basic	19	30,165	48,225	30,551
									telecommunicator—EMD	15	33,297	53,228	34,130
Pamlico	n/a	04.000	50.000	n/a	50.504	45.550			n/a		05.005	10.000	10.000
Pasquotank	46,420	64,988	56,209	37,558	52,581	45,072	2,080		training officer EMT—paramedic	16	35,025 33,759	49,036 47,263	40,032 37,348
								-	EMT—parametric EMT—intermediate	10	29,961	41,946	30,406
									EMT—basic	3	27,429	38,401	30,392
Pender	n/a			n/a					n/a				
Perquimans	33,062	50,069	37,363	n/a			2,080	time one-half pay	EMT—intermediate	6	30,276	45,850	33,307
Person	n/a			n/a			2,080	time one-half pay	shift supervisor	4	35,046	54,321	43,567
									training officer	11	35,046	54,321	vacant
									crew chief EMT—paramedic	20	32,340 31,066	50,127 48,152	38,197 33,799
		-						-	telecommunicator—EMD	6	28,667	44,434	31,310
								-	telecommunicator	5	27,538	42,684	28,659
Pitt	n/a			n/a					EMT—paramedic	15	33,055	52,246	35,537
									EMT—intermediate	1	30,096	47,567	32,303
									EMT—basic	0	26,148	41,328	25.040
									telecommunicator—II telecommunicator—I	9	31,540 28,719	49,855 45,389	35,010 28,719
Polk	43,516	71,306	59,987	n/a	_		2,184	both	shift supervisor	2	32,472	53,209	45,882
	-,,,,,	,					1		EMT—paramedic	7	30,925	50,674	34,630
									EMT—intermediate	4	part-time		\$12.00/hr
		(ENIT					0.212	1	EMT—basic	1	part-time	170.00:	\$11.00/hr
Randolph	asst. direct	or of ENMS		52,603	81,411	57,907	2,912	both	training officer	1	45,490	70,304	50,149
									shift supervisor crew chief	3	12.15 11.58	18.59 17.74	15.04 13.46
								+	EMT—paramedic	32	11.03	18.91	12.12
		1							EMT—intermediate	2	9.57	14.68	10.65
									EMT—basic	5	9.14	14.00	9.59
									communications supvr.	1	15.86	24.29	20.12
									lead telecommunicator	4	14.43	22.12	16.84
Richmond	n/a			ln/a					telecommunicator—EMD	15	14.43 13.77	22.12 21.08	15.18
Richmond Robeson	n/a 51.966	64.437	62.359	n/a 44.348	54,990	53.216	2 080	time one-half pay	telecommunicator—EMD telecommunicator—EMD		14.43 13.77 24,039	22.12 21.08 40,276	15.18 29,599
	n/a 51,966	64,437	62,359	n/a 44,348	54,990	53,216	2,080	time one-half pay	telecommunicator—EMD	15 10	14.43 13.77	22.12 21.08	15.18
Richmond Robeson		64,437	62,359		54,990	53,216	2,080	time one-half pay	telecommunicator—EMD telecommunicator—EMD shift supervisor training officer EMT—paramedic	15 10 4 1 36	14.43 13.77 24,039 41,300	22.12 21.08 40,276 51,212 51,212 47,434	15.18 29,599 51,212 46,256 42,164
Robeson	51,966	64,437	62,359	44,348	54,990	53,216			telecommunicator—EMD telecommunicator—EMD shift supervisor training officer EMT—paramedic EMT—intermediate	15 10 4 1 36 13	14.43 13.77 24,039 41,300 41,300 38,253 32,159	22.12 21.08 40,276 51,212 51,212 47,434 39,877	15.18 29,599 51,212 46,256 42,164 33,049
		64,437	62,359		54,990	53,216	2,080	time one-half pay	telecommunicator—EMD telecommunicator—EMD shift supervisor training officer EMT—paramedic	15 10 4 1 36	14.43 13.77 24,039 41,300 41,300 38,253	22.12 21.08 40,276 51,212 51,212 47,434	15.18 29,599 51,212 46,256 42,164

							0.054	6	EMTbasic telecommunicator	6	24,816 29,557	37,224 44,336	24,816 32,756
Rowan	see emergend	cy services din	ector	n/a			2,951	fluctuating wkweek	shift supervisor training officer	3	39,740 39,740	63,200 63,091	57,431 50,819
			 						crew chief	3	34,294	54,437	42,646
									EMT—paramedic	39	31,079	49,336	33,230
Rutherford	\$61,576	\$91,632	\$63,125	\$41,378	\$61,576	\$46,851	2,080		EMT—basic shift supervisor	3	25,530 37,464	40,527 56,448	26,552 40,242
1101101101	ψο 1,07 σ	ψο 1,002	100,120	VIII,070	ψο 1,07 σ	V 10,00 1			training officer	1	37,464	56,448	38,406
									EMT—paramedic	20	30,711	46,275	30,711
Sampson							_		EMT—intermediate	12	29,221	44,031	29,221
Scotland	54,864	77,520	60,552	n/a			2,912	both	training officer	1	38,280	54,096	45,504
									shift supervisor	4	33,456	47,268	35,826
									EMT—paramedic telecommunicator	3	30,576 26,712	43,200 43,200	32,700 28,416
Stanly	42,318	63,477	50,954	n/a		+	2,920	fluctuating workweek	shift supervisor	3	45,817	57,818	52,310
									crew chief	12	36,844	55,281	46,502
									training officer	1	35,351	53,026	40,768
								-	EMT—paramedic EMT—intermediate	14	30,832 25,718	46,158 38,581	44,360 30,002
									EMT—basic	1	24,609	36,873	27,601
Stokes	45,057	73,368	55,164	41,659	67,835	47,527	2,981	time one-half pay	training officer	1	32,923	53,610	37,469
			-					-	shift supervisor EMT—paramedic	25	32,923 29,269	53,610 47,660	38,652 32,385
			-						EMT—intermediate	3	25,019	40,739	26,398
									telecommunicator—EMD	9	26,020	42,369	27,159
Surry	emergency se	rvices directo	r	42,228	71,664	51,864	2,920	no data	shift supervisor	4	37,104	62,280	47,337
			-		-	-		-	crew chief asst director communications	1	32,616 38,796	54,300 65,208	44,037 44,172
									asst. communications supvr.	1	32,616	54,300	40,476
									EMT—paramedic	54	31,320	51,864	37,158
			·						telecommunicator II telecommunicator I	9	28,728 26,508	47,328 43,188	31,992 29,271
			1		-	-	-		telecommunicator—EMD	4	28728	47328	31992
Swain	33,533	49,416	47,277	26,909	39,655	40,800	2,384	time one-half pay	crew chief	4	24,641	36,313	36,215
									EMT—paramedic EMT—intermediate	10	24,641 21,594	36,313 31,822	33,124 26,850
									telecommunicator—EMD	7	21,594	31,822	20,030
Transylvania	53,289	79,934	58,584	n/a			2,184	time one-half pay	training officer	1	39,769	59,654	40,934
					_				shift supervisor EMT—paramedic	16	18.21 15.73	27.31	19.76 16.82
									telecommunicator	7	12.94	19.41	15.30
Tyrrell	n/a			n/a					n/a				
Union	n/a 42,192	67,500	57.480	n/a			2,928		telecommunicator—EMD crew chief	26	29,409 38,640	48,244 61,812	30,933 45,952
Vance	42,192	07,500	57,460	n/a			2,920		EMT—paramedic	11	31,008	59,148	34,908
									EMTbasic	11	23,808	47,472	26,199
NA/-1	04.750	440.050	100.050	40.400	00.000	77.400	0.000		telecommunicator—EMD	12	24,876	43,464	30,940
Wake	64,750	110,250	103,858	48,100	82,000	77,498	2,928 and	fluctuating wkweek	shift supervisor training officer	13	42,300 42,300	72,200 72,200	46,654 55,713
			-				2,184		EMT—paramedic	124	32,750	55,750	35,932
									EMT—intermediate	37	25,500	43,100	25,499
Warren	38,893	62,412	60,011	n/a			2,080	fluctuating wkweek	shift supervisor	13	33,497 30,474	53,913 48,902	38,041 30,643
			-						EMT—paramedic EMT—intermediate	0	27,639	44,354	vacant
									EMTbasic	1	25,070	40,229	26,162
Washington	47,352	68,568	57,000	n/a					EMT—paramedic	7	30,612	44,280	36,372
Watauga	n/a		-	n/a				-	EMT—intermediate n/a	8	23,148	33,504	26,184
Wayne	n/a		+	n/a	-		2,080	fluctuating wkweek	training officer	1	40,994	63,937	45,250
									shift supervisor	3	32,120	50,096	35,454
									EMT—paramedic	32 18	30,590	47,710	30,590
						+		+	EMT—intermediate EMTbasic	20	27,746 25,167	43,275 39,252	27,746 25,167
		 	†					+	telecommunicator—EMD	3	30,590	47,710	32,962
Wilkes	47,298	73,312	56,821	41,927	64,987	49,645	2,080	time one-half pay	shift supervisor	3	27,195	52,215	46,439

								training officer	2	\$27,195	\$52,215	\$39,739
								EMT—paramedic	28	26,014	49,920	34,112
								EMT—intermediate	5	21,736	41,694	28,253
								telecommunicator	7	25,888	40,126	27,562
Wilson	n/a		n/a		n	no data	no data	n/a				
Yadkin	n/a		n/a		T			shift supervisor	3	35,577	53,366	51,123
								EMT—paramedic	24	30,914	46,371	34,255
								EMT—intermediate	1	29,483	44,225	36,821
Yancey	n/a		n/a					telecommunicator	5	22,489	33,621	27,235



Richmond	n/a			1	\$34,974	\$50,913	\$43,257	\$42,217	\$61,390	\$49,720	n/a			\$29,008	\$42,217	\$36,668
Robeson	\$51,966	\$64,438	\$34,438	1	38,253	39,877	33,048	n/a			n/a			37,737	49,322	42,958
Rockingham	42,092	63,138	47,607		n/a			n/a			\$30,926	\$46,389	\$30,926	30,926	46,389	37,000
Rowan	46,058	73,114	64,339	2	32,645	51,821	33,961	64,983	103,155	86,417	² emergency s	ervices director	r	29,590	46,967	32,011
Rutherford	41,378	61,576	48,630	1	35,648	53,712	37,932	emergency	medical servic	es director	asst. emerg.	medical service	es dir.	35,648	53,047	39,865
Sampson																
Scotland	n/a			\top	n/a			n/a			n/a			29,232	41,304	31,476
Stanly	38,677	58,017	45,728	1	32,310	48,465	32,312	n/a			n/a			30,921	46,333	34,086
Stokes	38,515	62,716	43,400	1	32,923	53,610	34,260	n/a			n/a			part-time		\$12.34/hr
Surry	35,532	59,520	48,444	2	30,012	49,572	35,946	48,444	82,524	75,120	² emergency s	ervices director		28,728	47,328	41,352
Swain	n/a			1	25,750	37,946	33,445	33,533	49,416	47,277	2 33,533	49,416	47,277	part-time		4,285
ransylvania	43,846	65,769	53,900		n/a			64,771	97,156	78,939	n/a			part-time		\$14.98/hr.
Tyrrell			34,112	3	n/a			n/a					33,466 4	part-time		3,133
Jnion	50,174	75,260	66,532	3	33,622	57,620	37,341	n/a			fire marshall			42,023	63,033	50,500
Vance	n/a				n/a			n/a			n/a			28,392	45,420	35,952
Wake	64,750	110,250	92,141	6	37,000	63,000	51,137	n/a			48,100	82,000	81,760	32,750	55,750	46,294
Warren	47,273	75,859	54,000	1	30,474	48,902	vacant	47,273	75,859	54,000	2 47,273	75,859	54,000	30,474	48,902	35,000
Washington	n/a			1	38,040	55,080	40,008	n/a			40,872	48,540	52,272	part-time		9,768
Watauga	41,645	64,550	49,191	1	39,852	61,770	39,852	n/a			n/a			38,135	59,109	49,673
Nayne	45,196	70,490	51,135		n/a			81,165	126,590	87,406	45,196	70,490	51,135	30,590	47,710	42,169
Vilkes	37,166	57,607	41,481	1	29,204	45,266	33,950	n/a			35,702	55,338	42,413	31,647	49,053	48,453
Wilson	n/a				n/a			n/a			n/a			n/a		
Yadkin	37,285	55,928	49,753		n/a			42,915	64,373	53,967	² n/a			29,483	44,225	32,570
Yancey	building inspector				n/a			n/a			30,137	45,056	39,972	part-time		12,576
				\top				T								
1. Also emergeno	cy management coordinator			\top												
2. reports assista	ant emergency services director															
B. Also building in				\top												
I. Also building/g	rounds supervisor			\neg				T-1		1	1-1		1	 		



						building inspector II	1	\$38,072	\$52,658	\$42,718
Dare	electrician II	1	\$33,921	\$54,273	\$42,000	n/a				
	electrician I	1	28,013	44,821	30,000					
Davidson	n/a					inspector IV	1	36,994	55,490	36,147
						inspector III	1	35,221	52,831	47,725
						inspector II	0	33,566	50,349	
						inspector I	0	31,973	48,044	
Davie	n/a					building code administrator	1	44,490	68,993	63,244
						building code inspector III	2	36,601	56,761	51,320
						building code inspector II	1	34,858	54,058	45,569
Duplin	n/a					chief inspector	1	40,612	72,122	45,736
						inspector III	1	32,023	56,868	41,425
						inspector I	1	32,023	56,868	32,023
Durham	n/a					n/a				
Edgecombe	n/a					inspector	1	32,431	56,201	40,770
Forsyth	n/a					n/a				
Franklin	n/a					code enforcement IV	1	41,594	59,421	53,637
						code enforcement III	1	39,727	56,753	53,471
						code enforcement II	1	37,944	54,206	45,123
						code enforcement I	1	36,242	51,773	46,176
Gaston	n/a					inspector V	0	42876	66486	vacant
						inspector IV	6	40,034	62,066	48,208
						inspector III	1	37,379	57,952	44,857
						inspector II	4	34,901	54,111	37,301
Gates	n/a					chief inspector	1	42,874	55,534	46,891
Graham						·				
Granville	inspector II	2	34,686	61,186	52,103	n/a				
	inspector I	1	29,963	52,854	vacant					
Greene	n/a					building inspector III	1	41,042	57,294	51,079
						building inspector II	1	32,265	47,215	35,302
Guilford	n/a		-			inspector II	8	41,282	70,179	62,637
						inspector I	2	39,316	66,837	53,420
Halifax	n/a					inspector III	1	28,194	45,768	35,258
						inspector II	4	25,527	41,438	30,955
			-			inspector I	1	23,112	37,518	27,846
Harnett	code enforcement officer III	2	47,498	73,622	56,998	n/a			12.72.12	
	code enforcement officer II	1	43,662	67,676	50,728					
	code enforcement officer I	1	40,137	62,212	41,947					
Haywood	n/a		1.0,1.01		1.1,0.1	chief building inspector	1	44,728	67,090	63,022
						chief code inspectior	1	39,193	58,790	53,529
						codes inspector III	1	35,893	53,838	39,363
						codes inspector II	1	32,866	49,299	37,002
Henderson	n/a					building code inspector IV	0	36,075	55,907	
			1		+	building code inspector III	1	34,671	53,742	37,167
			-			building code inspector II	<u>i</u>	33,345	51,675	33,345
			+			building code inspector I	0	32,078	49,686	
Hertford	n/a		+		+	n/a		02,070	10,000	
Hoke	chief building inspector	1	53,392	74,029	65,431	n/a				
	building inspector I	 	39,096	55,241	41,075	1174				
Hyde	Saliding mopolitin		100,000	00,271	71,070				-	
Iredell	n/a		-	-	+ +	building code inspector III	6	40,782	63,253	59,268
	in a		-			building code inspector II	9	35,635	55,270	50,977
			1	1		COMMUNICACIONE INSUECTOR II	137	100.000	100.410	100,011
Jackson						January Code mopester in				

						code enforcement III	2	\$42,673	\$72,433	\$48,499
						code enforcement II	1	\$39,078	\$57,678	\$45,252
						code enforcement I	0	35,783	52,815	
Jones	n/a					building inspector	1	45,246	57,473	47,446
Lee	n/a					n/a				
Lenoir	n/a					chief inspector	1	37,814	66,728	63,512
						building inspector III	1	34,495	60,870	52,488
Lincoln	sr. building inspector	1	\$39,369	\$60,060	\$56,443	chief building inspector	1	45,656	69,651	57,096
	building inspector	4	35,666	54,411	40,644					
								17.100		
McDowell	n/a					director of inspections	1	47,100	69,231	55,336
						building inspector II	1	31,644	46,516	34,092
						building inspector apprentice	2	25,938	38,139	25,938
Macon	n/a					code inspector III	3	29,668	44,503	
						code inspector II	2	28,256	43,383	
Madison						code inspector I	0	26,910	40,366	
Madison	n/a					n/a				
Martin	n/a					n/a				
Mecklenburg	n/a					inspector III	62	44,237	93,404	59,670
						inspector II	2	39,123	93,404	52,073
						inspector I	1	36,648	93,404	44,824
Mitchell	n/a					n/a				
Montgomery										
Moore	n/a					code enforcement supvr.	1	40,959	64,306	48,557
						code enforcement officer	4	37,152	58,329	41,508
Nash	n/a					chief enforcement officer	1	49,137	78,619	61,309
						code enforcement officer II	2	40,735	65,176	55,888
						code enforcement officer I	2	35,390	56,624	40,518
New Hanover	code enforcement III	15	41,205	63,190	46,074	n/a				
	code enforcement II	1	35,589	46,114	43,255					
	code enforcement I	1	34,861	46,114	37,731					
Northampton	code enforcement officer II	2	33,979	59,959	41,420	n/a				
Onslow	n/a					code administrator	1	45,598	72,957	66,568
						sr. code enforcement	1	37,478	59,965	52,773
						code enforcement officer	9	29,620	47,392	30,580
Orange	n/a					code compliance officer III	6	40,570	64,854	53,972
Pamlico	n/a					building inspector	1	29,932	53,155	51,091
						asst. building inspector	1	24,710	43,879	35,659
Pasquotank	n/a					chief building inspector	1	38,824	54,353	50,268
						building inspector III	1	32,493	45,491	37,753
						building inspector II	1	28,695	40,173	32,797
Pender	n/a					sr. building inspector	2	36,629	58,606	51,984
						building inspector II	2	33,223	53,157	45,104
Perquimans	chief building inspector	1	37,730	57,140	50,563	n/a				
	building inspector I	1	31,638	47,193	34,881					
Person	n/a					n/a				
Pitt	n/a					inspector IV		43,794	69,216	53,279
						inspector III		36,305	57,380	
				1						
						inspector II		30,305	107,300	1
								36,305 34,644	57,380 54,752	
Polk	n/a					inspector I	1	34,644	54,752	39,612
Polk Randolph	n/a n/a					inspector I inspector III	1 2	34,644 29,454	54,752 48,264	39,612 44,419
Polk Randolph						inspector I	1 2 5	34,644	54,752	39,612 44,419 45,348

						building code inspector III	1	\$34,974	\$50,913	\$40,276	
Robeson	inspector IV	1	\$41,300	\$39,877	\$33,422	n/a					
	inspector I	2	32,159	39,877	32,159						
Rockingham	n/a					n/a					
Rowan	n/a					code enforcement officer	5	37,835	60,064	48,456	
						sr. building inspector	1	39,740	63,091	54,437	
Rutherford	n/a					building inspector IV	3	35,648	53,712		
						inspector II	1	33,919	51,107	33,919	
						inspector I	1	30,711	46,274	30,711	
Sampson						· · · · · · · · · · · · · · · · · · ·					1
Scotland	n/a					chief inspector	1	45,828	64,752	54,480	\top
						code inspector III	1	38,280	54,096	49,008	1
		<u> </u>	†			code inspector I	1	33,456	47,268	38,798	1
Stanly	n/a					code enforcement III	3	35.351	53.026	48.653	+
Stokes						code enforcement II	1	34,240	55,755	48,025	1
						chief code enforcement officer	1	38,515	62,716	52,956	+
Surry	n/a	+	 			code administrator	1	37,104	62,280	58.164	+
	1.00	-	†			assistant codes admin.	1	35.532	59,520	48.444	+
		-				building code inspector III	4	32,616	54,300	41,672	+-
		+	 			inspector II/code enforcement	1	31,320	51,864	34,776	+
Swain	n/a	+	 			inspector III	1	30.707	45.252	36,597	+
	1774	+				inspector II	1	27,750	37,946	28,061	+
Transylvania	n/a	+				code enforcement officer I	3	34.361	51,521	41.840	+
Tyrrell	n/a	+	+			n/a		04,001	01,021	71,040	+
Union	electrical inspector III	3	42,023	63,033	56.890	B. P. M inspector III	3	42,023	63,033	54,874	+
Vance	code enforcement officer I	1	29,664	47.472	37.020	commercial plans examiner	1	38,640	61,812	63,228	+-
Variou	Code emoreement emeer i	+'	20,004	77,772	07,020	code enforcement officer II	2	32,400	64,596	54,204	+
Wake	n/a					inspections supervisor	2	48.100	82.000	72,724	+
vvaic	11/4	-			-	lead inspector	4	43,500	74,000	61,569	+
						general inspector	17	37,000	63,000	56,189	+
Warren	n/a	+	+			chief enforcement officer	1/	30,474	48,902	34,385	+
Washington	n/a					n/a	'	30,474	40,302	34,303	+
Watauga	n/a	+				code enforcement officer IV	1	43,519	67,454	44,062	+
vvalauga	11/4	+	-			code enforcement officer III	1	41,645	64,550	45,207	+
			+			code enforcement officer II	1	39,852	61,770	40,543	+
Wayne	n/a	-	-			building code inspector III	4	35,412	55,231	44,942	+
Wilkes	advanced code inspector	3	32,945	51,065	46,717	n/a	7	33,412	33,231	77,372	+
A A IIV C 2	building code inspector	1	30,401	47,122	34,889	lina lina					+
	building code inspector trainee		28,054	43,484	31,411						+
Wilson	n/a	+'	20,004	+3,404	31,411	n/a			-		+-
Yadkin	n/a		+				1	29,483	44 225	38,701	+
			+			inspector	1	30.138	44,225	42.811	+
Yancey	n/a		1			inspector	2	30,138	45,055	42,811	

January 1, 2012		Direction, W	TER OTOTEM OF	DI LITTIOOT, AITE	11711210117101		ATMENT (VARIED POSITIONS)				
January 1, 2012	Public Htil	ities Director		Water System	n Supervisor		Water/Wastewater Treatment (Varied Posi	tions)			
County	Min.	Max.	Actual	Min.	Max.	Actual	Title	No.	Min.	Max.	Δνα
Mamance	n/a	IVIAX.	Actual	n/a	IVIAX.	Actual	n/a	INO.	IVIIII.	IVIAX.	Avg.
lexander	n/a			n/a			n/a				
Alleghany	n/a			n/a	 		n/a				
nson	\$54,382	\$80,278	\$54,385	\$39,130	\$57,764	\$47,949	water treatment plant superintendent	1	\$36,039	\$53,201	\$42,656
	Ψ01,002	Ψ00,210	Ψ0 1,000	Ψου, του	ψον,νον	Ψ17,010	wastewater treatment plant supt.	1	42,486	62,718	52,887
	_				<u> </u>		collection/distribution system supvr.	2	30,571	45,128	36,459
							distribution system supervisor	1	30,571	45,128	36,459
							distribution system technician	2	24,887	36,738	24,889
							laboratory supervisor	1	29,338	43,309	37,911
							wastewater treatment plant operatorIV	1	28,516	41,563	26,816
							wastewater treatment plant operator—III	1	24,887	36,738	27,261
							wastewater treatment plant operatorI	3	24,887	36,738	24,889
							water treatment plant operator—A	3	28,156	41,563	34,394
							water treatment plant operator—C	3	24,887	36,738	24,889
							plant maintenance mechanic	3	25,932	38,280	33,748
							utility maintenance worker	6	23,884	35,258	26,745
Ashe	n/a			n/a			n/a				
Avery	n/a			n/a			n/a				
Beaufort	n/a			\$52,561	\$73,585	\$63,074	distribution system supervisor	1	\$33,078	\$46,309	\$39,693
							water treatment plant superintendent	1	33,078	46,309	34,901
							water treatment plant operator—C	5	26,119	36,567	29,445
							distribution mechanic	5	24,728	34,619	25,028
Bertie	n/a			50,608	74,706	53,828	water field technician	3	25,801	38,088	25,801
Bladen	39,679	50,261	48,497	28,411	35,987	32,199	water treatment plant operator—C	4	23,402	29,642	26,522
Brunswick	86,125	137,801	131,740	59,859	94,797	87,606	distribution system supervisor	1	50,290	80,464	72,977
							collection/distribution system supvr.	4	35,956	57,529	49,642
							wastewater treatment plant supt.	2	50,290	80,464	68,637
							water treatment plant superintendent	2	50,290	80,464	67,712
							laboratory technician	2	35,956	57,529	46,102
							water treatment plant operator—A	6	32,373	51,797	40,423
							distribution system technician III	6	32,373	54,664	35,779
							distribution system technician IV	8	34,165	54,664	41,687
							wastewater treatment plant operator—IV	2	34,165	54,664	38,831
							wastewater treatment plant operator—III	3	32,373 30,581	51,797 48,928	40,269 40,015
							plant maintenance mechanic	2	30,581	48,928	38,839
							water treatment plant operator—B wastewater treatment plant operatorII	3	30,581	48,928	34,516
					}		wastewater treatment plant operator—C	5	28,790	46,064	35,101
					 		wastewater treatment plant operatorI	3	28,790	46,064	40,423
Buncombe	n/a			n/a			n/a	- 3	20,790	40,004	40,423
Burke	n/a			32,666	50,633	32666	utility maintenance worker		23,214	35,984	
	11/4			02,000	50,000	02000	collection/distribution system supvr.		34,301	53,166	35,006
Cabarrus	n/a			n/a	}	 	n/a		0 1,00 1	00,100	
Caldwell	n/a			n/a	 		n/a				
Camden			+	1			1 1 2 2				
Carteret	40,660	65,056	52,577	32,164	51,463	45,827	water treatment plant operator—B	1	30,691	49,106	34,294
				,	1		laboratory technician	1	25,153	40,245	33,652
Caswell							,		-,	1 ,	,,
Catawba	n/a			n/a			n/a				
Chatham	50,436	74,384	61,196	n/a			water treatment plant superintendent	1	39,447	58,282	48,010
		1					plant maintenance mechanic	1	39,447	58,282	48,010
	_				1		laboratory supervisor	1	34,706	50,346	34,417
							water treatment plant operator—B	2	34,076	50,346	34,417
			1				water treatment plant operator—C	2	30,909	45,666	30,909
							distribution system supervisor	1	28,035	41,420	32,426
							distribution system technician	3	26,699	39,447	28,524
							laboratory technician	1	25,427	37,568	25,427
			 				utility maintenance worker	4	24,216	35,780	26,120
Cherokee	n/a			n/a			n/a		, -	1 1 1	
Chowan	n/a			28,844	51,796	42,613	water treatment plant operator—B	1	28,844	51,796	35,059

January 1, 2012					<u> </u>						
	Public Util	ities Director		Water Syste	n Supervisor		Water/Wastewater Treatment (Varied Posi	tions)			
ounty	Min.	Max.	Actual	Min.	Max.	Actual	Title	No.	Min.	Max.	Avg.
							utility maintenance worker	4	\$26,160	\$46,981	\$26,488
lay			\$43,851	n/a			water treatment plant operator—B	1			41,791
							water treatment plant operator—C	2			28,583
leveland	n/a			n/a			n/a				
olumbus	\$38,311	\$77,867	53,500	\$21,490	\$42,930	\$26,504	plant maintenance mechanic	2	21,490	42,930	20,853
							distribution system technician	1	20,502	40,910	24,912
raven	n/a			57,289	115,737	105,376	collection/distribution system supvr.	1	35,849	72,419	43,237
					 		water treatment plant operator—C	1	32,636	65,941	35,024
							water field technician I	3	27,055	54,663	29,737
umberland	n/a			n/a			n/a			1,000	
Currituck	68,430	95,166	73,973	50,574	70.164	52,613	water treatment plant superintendent	2	45,214	62,660	49,323
- GITTE GOT	- 100, 100	100,100	. 0,0.0	00,011	1.0,.0.	02,0.0	wastewater treatment plant supt	2	45,214	62,660	49,323
					 		water treatment plant operator—C	6	34,500	47,657	37,261
					 		wastewater treatment plant operatorI	1	34,500	47,657	35,828
							plant maintenance mechanic	3	30,929	42,656	33,398
							utility maintenance worker	1	25,571	35,190	27,627
are	63,175	101,080	92,707	n/a	 	 	distribution system supervisor	1	45,198	72,316	65,019
uic	00,170	101,000	32,101	II/G	1		water treatment plant superintendent	5	43,087	68,938	57,942
					+		water treatment plant superintendent	1	32,336	51,739	46,493
								- 1	33,921	54,273	47,608
					-		water treatment plant operator—A	0			
					ļ		wastewater treatment plant operator—IV		28,013	44,821	40,584
					ļ		water treatment plant operator—C	8	30,827	49,321	35,527
							water treatment plant operator—B	9	30,827	49,321	32,726
							water treatment plant operator—A	6	33,921	54,273	40,793
							plant maintenance mechanic	1	29,385	47,017	42,518
							wastewater treatment plant operatorIII	1	28,013	44,821	40,584
							distribution system technician	9	28,013	44,821	32,787
							laboratory technician	2	33,921	54,273	44,946
							utility maintenance worker	5	28,013	44,821	29,134
					1		collection/distribution system supvr.	3	35,583	56,932	48,559
avidson	54,604	81,905	66,621	n/a			n/a				
avie	42,371	65,708	53,125	n/a			water treatment plant superintendent	2	36,601	56,761	52,862
					†		water treatment plant operator—A	2	30,111	46,697	38,865
							distribution system supervisor	1	31,617	49,032	35,286
					†		wastewater treatment plant operatorIII	1	36,601	56,761	38,431
					 		distribution system supvr.	1	31,617	49,032	34,916
							water treatment plant operator—B	2	26,010	40,338	36,043
					 		water treatment plant operator—C	<u>1</u>	26,010	40,338	36,637
					 		utility maintenance worker		23,591	36,588	25,903
					-		distribution system technician	1	27,311	42,355	27,311
uplin	n/a			51,509	91,469	51,509	water treatment plant supt.	- 2	29,583	52,537	31,399
upiiii	II/a			31,309	1,408	51,508	distribution system technician	2	27,331	48,537	28,720
urhom				n/o	 			1	56,885	97,930	74,000
urham	n/a			n/a			wastewater treatment plant super.	11			
					-	-	laboratory supervisor	11	51,534	88,718	60,000
					-		wastewater treatment plant operator—IV	1	34,714	59,763	52,500
					ļ	ļ	wastewater treatment plant operator—III	2	29,933	51,534	42,068
							plant maintenance mechanic	1	29,933	51,534	46,037
					ļ		wastewater treatment plant operator—I	2	25,811	35,125	34,550
					1		laboratory technician	1	25,811	44,439	35,263
dgecombe	47,916	83,035	50,324	32,431	56,201	38,805	water treatment plant superintendent	1	30,680	45,546	30,680
							distribution system supervisor	1	32,431	56,201	34,249
							utility maintenance worker	3	21,951	38,039	21,951
orsyth	n/a			n/a			n/a				
ranklin	60,063	85,804	79,810	n/a			wastewater treatment plant super.	1	43,549	62,213	50,708
							collection/distribution system supvr.	1	41,594	59,421	49,016
					1		wastewater treatment plant operator—III	1	36,242	51,773	39,159
					1		laboratory supervisor	1	33,061	47,230	35,989
					1	 	utility maintenance worker	4	25,098	35,855	25,765
					1		wastewater treatment plant operator—I	1	25,098	35,855	25,098
				n/a	.1	i .	n/a		20,000	00,000	20,000

January 1, 2012								ı			
	Public Utili	ties Director		Water Sys	stem Supervisor		Water/Wastewater Treatment (Varied Posi	tions)			
County	Min.	Max.	Actual	Min.	Max.	Actual	Title	No.	Min.	Max.	Avg.
Gates	\$51,644	\$66,893	\$61,775	n/a	1		water treatment plant operator—C	1	\$29,819	\$38,622	\$37,486
	Ψσ.,σ	400,000	Ψσ.,σ			 	utility maintenance worker	3	21,779	32,118	29,548
Graham						†	damity maintenance memor			02,	20,0.0
Granville	n/a			n/a			n/a				
Greene	37,258	57,294	55,142	n/a		 	utility maintenance worker	5	20,936	37,106	27,516
5100110	07,200	07,201	00,112			 	distribution system supervisor	2	26,620	37,106	27,516
Guilford	n/a			n/a			n/a		20,020	07,100	27,010
Halifax	37,987	61,665	58,676	\$34,393	\$55,832	\$39,429	utility maintenance worker	- R	23,112	37,518	27,502
	37,307	01,000	30,070	ψ04,000	ψ00,002	Ψ55,425	distribution system suprv.	1	28,194	45,768	34,393
larnett	93,191	144,446	105,000	n/a			wastewater treatment plant super.	1	49,541	76,789	51,000
iaiiicii	95,191	144,440	103,000	11/4			wastewater treatment plant super.	1	49,541	76,789	51,000
	_					ļ		1	41,863	64,888	54,675
							collection/distribution system supvr.	- Z	31,177	48,324	
							water treatment plant operator—A	4			41,381
							wastewater treatment plant opr. IV	11	31,177	48,324	41,381
							distribution system technician	14	28,659	44,421	33,128
						↓	laboratory technician	2	35,374	54,830	43,849
	1					-	plant maintenance technician	3	32,518	50,403	37,577
							utility maintenance worker	1	24,216	37,535	24,216
laywood	n/a			n/a			n/a				
lenderson	n/a			n/a			n/a				
lertford	44,151	68,434	47,314	n/a			utility maintenance worker	3	20,226	31,350	20,631
							distribution system supervisor	1	28,460	44,113	30,498
łoke	63,683	89,982	81,520	55,613	77,730	63,797	distribution system supervisor	1	32,164	45,447	38,233
							water treatment plant operator—C	4	27,785	39,259	28,191
							distribution system technician	4	26,908	37,389	28,316
							water treatment plant operator—B	1	25,201	35,609	28,512
lyde	-					†					
redell	n/a			n/a		<u> </u>	n/a				
lackson							100				
lohnston	county engi	neer		53,176	90,266	73,537	distribution system supervisor	2	40,834	69,316	43,052
011131011	County origin	1001		00,170	30,200	10,001	collection/distribution system supvr.	1	53,176	90,266	71,233
						 	wastewater treatment plant superintend.	1	42,673	72,433	52,938
						 	wastewater treatment plant superintend. water treatment plant superintendent		42,673	72,433	56,067
						-		1	40,834	69,316	48,627
						 	laboratory supervisor		39,078	57,628	42,243
							water treatment plant operator—A				
							wastewater treatment plant operator—IV	4	32,767	48,366	37,627
						↓	laboratory technician	1	32,767	48,366	36,358
							water treatment plant operator—B	3	31,356	46,285	34,721
							water treatment plant operator—C	3	28,715	42,384	28,939
							utility maintenance worker	6	27,475	40,559	28,560
							wastewater treatment plant operator—II	2	30,007	44,292	30,575
							wastewater treatment plant operator—I	1	28,715	42,384	28,724
ones	n/a			49,817	63,349	54,864	water treatment plant operator—C	3	28,486	39,461	29,109
.ee	n/a			n/a			n/a				
.enoir	n/a			n/a			n/a				
incoln	67,776	103,397	95,971	37,472	57,166	42,428	water treatment plant superintendent	1	45,656	69,651	56,391
							wastewater treatment plant super.	1	45,656	69,651	47,982
							wastewater treatment plant operator—II	3	27,862	42,506	30,471
							water treatment plant operator—A	5	27,862	42,506	37,315
							water treatment plant operator—C	1	27,862	42,506	33,569
						†	utility maintenance worker	10	24,025	36,652	29,158
1cDowell	n/a			n/a		†	n/a		,	,	
Macon	n/a	 		n/a		 	n/a				
Madison	n/a			n/a			n/a				
Martin	n/a			n/a		 	water system supervisor		40,490	64,728	53,126
orn III I	11/a			III/a		 	distribution system technician	- 12	21,863	36,507	24,692
				, ,	1	1	i idistribition system technician	1/	1/1 XD 3		1/4 ny/
	2/2			n/-		ļ			21,000	30,307	21,002
/lecklenburg	n/a n/a			n/a n/a			n/a n/a		21,000	30,307	21,002

January 1, 2012	ł	1			1	1		l l	l l	i i	
unuary 1, 2012	Public Utili	ties Director		Water System	m Supervisor		Water/Wastewater Treatment (Varied Pos	itions)			
ounty	Min.	Max.	Actual	Min.	Max.	Actual	Title	No.	Min.	Max.	Avg.
loore	\$63,542	\$99,761	\$94,000	\$45,158	\$70,899	\$62,384	wastewater treatment plant superintendent	1	\$40,959	\$64,306	\$47,839
.	903,342	\$33,701	\$34,000	φ43,136	\$10,099	φυ2,304			35,383	55,551	41,946
						ļ	wastewater treatment plant super.		35,383	55,551	45,488
							collection/distribution system supvr.	2			
					ļ		laboratory supervisor	1	39,009	61,244	43,585
							wastewater treatment plant operator—I	6	26,403	41,453	25,084
							wastewater treat. plant operator—II	5	30,565	47,987	35,645
							plant maintenance mechanic	3	27,723	43,526	35,545
							distribution system technician	3	27,723	43,526	29,278
							laboratory technician	1	26,403	41,453	29,500
							water treatment plant operator C	3	27,723	43,526	30,977
							water treatment plant operator B	1	27,723	43,526	31,448
ash	n/a			n/a			n/a				
ew Hanover	n/a			n/a			n/a				
orthampton	52,713	93,018	55,382	n/a	+		water service technician III	1	29,352	51,796	36,658
Jitilampton	02,710	30,010	00,002	11/4			water service technician II	3	26,623	46,910	25,836
	-				+	 	water service technician I	3	24,148	42,612	25,836
2001	10/0			n/o	+	 			47,140	72,012	20,000
nslow	n/a	_		n/a			n/a				
range	n/a			n/a	104.044	50.004	n/a		00.005	04.044	F0 00:
amlico	n/a			36,385	64,614	50,334	water system supervisor	1	36,385	64,614	50,334
							water treatment plant superintendent	1	23,749	42,174	40,000
							distribution system supervisor	1	23,284	41,347	40,000
							water treatment plant operator—B	1	23,284	41,347	30,032
							distribution system technician	3	22,826	40,145	22,826
							water treatment plant operator—C	1	22,826	40,145	23,500
asquotank	n/a			48,952	68,533	70,539	wastewater treatment plant super.	1	41,356	57,898	57,422
				1.0,000	100,000	1.0,000	chief water treatment plant operator	1	35,025	49,036	47,536
						 	distribution system technician		24,897	34,856	33,690
							wastewater treatment plant operator—I		24,897	34,856	27,744
								2			
							water treatment plant operator—C	<u> </u>	24,897	34,856	27,032
					1		laboratory technician	5	22,365	31,311	30,495
ender	62,648	100,236	88,000	40,383	64,613	46,043	utility maintenance technician II	2	30,135	48,215	35,567
							utility maintenance technician I	3	27,333	43,733	30,095
erquimans	n/a			33,062	50,069	42,197	water treatment plant superintendent	1	33,062	50,069	41,193
							distribution system technician	1	28,972	43,875	32,741
							water treatment plant operator—C	1	27,724	41,986	38,082
							utility maintenance worker	3	21,943	33,232	24,472
erson	n/a			n/a			n/a		,	,	- '
tt	n/a			n/a	+	 	n/a				
olk	n/a			n/a	 	-	n/a				
andolph	n/a			n/a			n/a				
		77.000	00.450		-				40.070	50.040	10.105
chmond	53,345	77,680	69,152	n/a	+	ļ	distribution system supervisor	1 1	40,276	58,610	43,195
					<u> </u>	ļ	water treatment plant operator—A	1	34,974	50,913	40,276
							water treatment plant operator—B	2	26,400	38,420	29,688
							water treatment plant operator—C	1	21,869	31,857	22,411
							plant maintenance mechanic	2	27,678	40,276	35,062
							utility maintenance worker	5	20,890	44,228	28,108
obeson	38,378	81,441	68,738	n/a			water treatment plant superintendent	1	50,442	62,548	62,548
							water treatment plant operator—A	1	39,777	49,322	46,141
							distribution system supervisor	1	36,729	45,545	45,545
					1	 	plant maintenance mechanic	2	30,636	43,655	40,118
	-	_			+		water treatment plant operator—B	2	30,636	37,987	37,375
					+	 	water treatment plant operator—C	2	29,111	36,098	32,604
						 		1		32,319	29,191
	-				-	-	laboratory technician	1	26,064		
							utility maintenance worker	3	26,064	32,319	26,142
ockingham	n/a			n/a			n/a				
owan	n/a			n/a			n/a				
utherford	n/a			n/a			n/a				
ampson											
cotland	n/a			n/a			n/a				
anly	50,657	75,987	75,621	n/a	+		wastewater treatment plant superintendent	1	30,921	46,333	38,591

January 1, 2012								l			
-	Public Util	ities Director		Water Syst	em Superviso	r	Water/Wastewater Treatment (Varied Positi	ons)			
ounty	Min.	Max.	Actual	Min.	Max.	Actual	Title	No.	Min.	Max.	Avg.
-							wastewater treatment plant operator—IV	1	\$25,803	\$38,704	\$30,602
							wastewater treat. plant operator—III	2	25,803	38,704	30,518
							collection/distribution system supervisor	1	32,310	48,465	40,000
							utility maintenance worker	5	23,583	35,374	27,180
tokes	\$43,325	\$70,549	\$49,308	n/a			n/a				
urry	n/a			n/a			n/a				
wain	n/a			n/a			n/a				
ansylvania	n/a			n/a			n/a				
/rrell	county man	nager				\$43,088	water treatment plant operator—B	4			29,693
							utility maintenance worker	1			22,980
nion	97,433	146,149	135,000	\$57,334	\$86,000	57,334	wastewater treatment plant superintendent	1	57,334	86,000	72,373
							wastewater treat. plant operator—IV	5	38,416	57,620	43,691
							laboratory supervisor	1	35,165	52,747	38,809
							wastewater treat. plant operator—II	3	32,162	48,244	32,162
							distribution system technician	26	29,409	48,244	33,090
							laboratory technician	2	29,409	44,114	31,632
							wastewater treat. plant operator—I	3	29,409	44,114	31,350
							collection/distribution system supervisor	1	57,334	86,000	63,312
ance	n/a			n/a			n/a				
/ake	n/a			n/a			laboratory supervisor	1	42,300	72,200	vacant
arren /	49,636	79,652	59,836	n/a			utility maintenance worker	3	23,876	38,314	23,876
ashington	54,264	78,624	76,692	n/a			water treatment plant superintendent	1	38,040	55,080	40,008
							water treatment plant operator—C	1	27,804	40,236	30,672
							utility maintenance worker	3	23,148	33,504	24,136
/atauga	n/a			n/a			n/a	1			
ayne ayne	n/a			n/a			wastewater treat. plant operator—II	1	22,827	35,602	26,472
/ilkes	n/a			n/a			n/a				
/ilson	n/a			n/a			distribution system supervisor	1	42,416	73,392	52,290
							utility maintenance worker	2	24,768	41,856	30,432
adkin	n/a			n/a			n/a				
ancey	n/a			n/a			n/a				

January 1, 2012										
	Solid Was	te Director		Landfill Su			Solid Waste	Truck Driver		
County	Min.	Max.	Actual	Min.	Max.	Actual	No.	Min.	Max.	Avg.
lamance	\$51,992	\$83,189	\$63,552	\$43,599	\$69,758	\$61,398		n/a		
lexander	41,375	57,035	57,035	n/a			1	\$24,032	\$33,128	\$26,527
lleghany	n/a			n/a				n/a		
nson	29,338	43,309	30,037	n/a				n/a		
she	53,187	75,150	63,222	37,653	53,202	40,548	5	33,114	53,202	37,943
very	39,792	55,491	43,478	27,957	38,985	38,516	5	23,898	33,325	25,824
eaufort	n/a			n/a				n/a		
Bertie	n/a			n/a				n/a		
Bladen	55,955	72,121	62,939	29,663	37,573	31,641	4	24,655	31,229	26,024
Brunswick	n/a			41,331	66,129	41,332		contracted		
uncombe	65,790	100,632	83,474	n/a			3	27,280	41,708	29,645
Burke	n/a			34,301	53,166	36,788		n/a		
abarrus	n/a			n/a				n/a		
aldwell	n/a			n/a				n/a		
amden										
Carteret	n/a			n/a				n/a		
aswell										
atawba	46,087	71,513	61,702	37,915	58,834	58,232		n/a		
hatham	50,436	74,384	82,000	29,436	43,491	34,663	6	26,699	39,447	28,355
Cherokee	40,228	66,212	49,427	n/a			3	25,518	39,369	32,444
Chowan	n/a			n/a				n/a		
lay	n/a					36,092		n/a		
Cleveland	35,484	55,380	42,842	32,310	50,442	37,194		n/a		
Columbus	38,311	77,867	53,500	22,527	45,052	25,500	1	20,502	40,910	21,502
Craven	47,491	95,944	64,431	n/a				n/a		
Cumberland	55,639	93,640	88,259	42,399	71,357	53,181	5	29,423	49,519	35,613
Currituck	n/a			n/a				n/a		
are	41,074	65,718	64,133	32,336	51,739	38,287	19	26,706	42,728	33,752
avidson	38,884	58,327	38,884	38,884	58,327	44,923	4	27,656	41,484	30,680
avie	n/a			n/a				n/a		
Ouplin	43,960	78,067	62,787	n/a			9	25,250	44,840	31,564
Ourham	n/a			n/a				n/a		
dgecombe	43,191	71,729	45,990	n/a			3	24,201	41,938	26,358
orsyth	n/a			n/a				n/a		
ranklin	47,738	68,197	54,019	n/a				n/a		
Saston	40,034	62,066	54,048	n/a			1	26,527	41,126	30,506
Sates	n/a			n/a				n/a		
Graham										
Granville	36,430	64,263	53,518	n/a				n/a		
Greene	30,727	42,849	36,786	n/a				n/a		
Guilford	n/a			n/a				n/a		
lalifax	34,987	61,665	50,550	n/a			2	21,991	35,699	28,370
larnett	36,896	57,189	44,279	32,518	50,403	39,211		n/a		
laywood	48,842	73,263	70,404	see county	engineer		4	22,899	39,198	27,958
lenderson	n/a			n/a				n/a		
lertford	n/a			n/a				n/a		
loke	55,912	77,730	62,238	n/a			3	27,785	39,259	29,939
lyde										
redell	58,442	90,644	74,250	40,782	65,253	53,922		n/a		
ackson										
Johnston	48,696	82,659	69,695	39,078	57,678	52,519	5	26,294	38,812	26,125

January 1, 2012										
-	Solid Wast	te Director		Landfill Su	pervisor		Solid Was	te Truck Driver		
County	Min.	Max.	Actual	Min.	Max.	Actual	No.	Min.	Max.	Avg.
Jones	n/a			n/a				n/a		
.ee	\$45,447	\$63,626	\$51,726	\$34,700	\$48,580	\$38,371	2	\$31,715	\$44,401	\$32,745
enoir.	37,814	66,728	52,127	n/a				n/a		
incoln	37,472	57,166	38,414	32,312	49,294	33,125	9	26,520	40,458	27,284
/IcDowell	42,642	62,676	49,500	31,644	46,516	35,388	1	21,264	29,736	29,736
/lacon	61,677	92,516	80,340	26,910	40,366	37,366		n/a		
/ladison			45,324			31,616	3			18,117
// Artin	n/a		-	31,098	49,711	35,184		n/a		
/lecklenburg	n/a			n/a	-,			n/a		
/litchell	37,860	54,086	33,017	n/a			2	22,739	32,484	23,421
Iontgomery	- 101,000	0.,000	55,5				-		102, 101	
loore	39,009	61,244	46,244	32,093	50,386	39,623	3	22,808	35,809	28,416
lash	n/a			n/a				n/a	150,000	
lew Hanover	48,942	75,109	62,903	51,750	79,373	55,287	4	29,224	44,866	33,020
Vorthampton	32,361	57,105	41,423	n/a	1,0,0,0	30,201		n/a	17,000	00,020
Onslow	62,404	99,847	80,070	36,037	57,659	43,245	1	28,480	45,569	32,822
Orange	44,781	71,588	57,884	44,781	71,588	57,884	13	30,165	48,225	35,001
Pamlico	24,710	43,879	33,141	n/a	7 1,300	37,004	13	n/a	40,223	35,001
Pasquotank	42,622	59,671	57,760	n/a			7	27,032	59,907	36,250
ender	24,792	39,667	25,412				//	n/a	39,907	30,230
		39,007	25,412	n/a						
Perquimans	n/a			n/a				n/a		
Person	n/a			n/a				n/a	1	
Pitt	60,807	96,102	66,782	29,875	63,021	40,837	4	27,402	43,309	31,761
Polk	n/a			n/a				n/a		
Randolph	n/a			n/a				n/a		
Richmond	42,217	61,390	45,262	n/a			7	22,956	36,668	26,461
Robeson	65,678	81,441	68,304	44,348	54,990	54,990	5	27,587	37,987	31,653
Rockingham	n/a			36,809	55,214	37,913		n/a		
Rowan	n/a			41,742	66,269	53,909		n/a		
Rutherford	50,476	75,116	51,745	33,919	51,107	37,932	3	26,457	39,865	26,457
Sampson										
Scotland	38,280	54,096	43,308	27,948	39,480	35,772		n/a		
Stanly	n/a			n/a				n/a		
Stokes	30,439	49,566	30,743	solid waste	manager		3	20,564	33,484	24,065
Burry	48,444	82,524	73,380	n/a	-			n/a		
Swain	32,088	47,288	43,639	25,750	37,946	29,805	3	23,580	34,749	28,897
ransylvania	55,952	83,928	57,314	31,158	46,737	38,813	3	12.32	19.41	14.40
yrrell	n/a			n/a				n/a		
Jnion	65,459	96,186	79,000	47,999	71,998	vacant	5	32,162	48,244	33,654
/ance	n/a	<u> </u>		n/a	-		1	24,876	39,804	33,120
Vake	71,600	121,900	vacant	52,100	90,100	75,203		n/a	- ,	1 - 7
Varren	49,636	79,652	61,052	29,022	46,572	31,254		n/a	+	
/ashington	n/a	1.0,002	,	26,892	38,892	31,944		n/a	†	
Vatauga	54,232	84,059	73,829	n/a			2	26,816	41,564	30,861
Vayne	52,320	81,501	73,927	45,196	70,490	48,671	2	23,968	37,382	27,118
Vilkes	40,276	62,428	62,645	34,296	53,159	52,126		n/a	07,002	27,110
Vilson	47,652	80,580	59,822	n/a	00,100	JZ, 120	3	25,932	43,872	25,720
Yadkin	33,960	50,940	36,715	n/a			J	n/a	75,072	25,120
Yancey	n/a	50,940	30,7 13	28,703	42,910	32,398		n/a		



				_						,		
Jones		n/a				n/a				n/a		
Lee		n/a	400 150		<u> </u>	n/a				n/a	0.10.0=0	
Lenoir	7	\$21,791	\$38,452	\$28,530	32	part-time		\$7.50/hr	1 1	\$27,416	\$48,378	\$29,525
Lincoln	6	27,862	42,506	30,417	<u> </u> -	n/a			3	29,273	44,658	30,261
McDowell	7	23,484	34,518	24,684	24	part-time		\$9.49/hr.	2	24,684	36,280	28,650
Macon	3	24,409	36,612	29,487		part-time		no data		n/a		
Madison	2	 		24,024	6			\$18,879	1			20,966
Martin	2	24,961	39,904	26,602	1	part-time		11,647		n/a		
Mecklenburg		n/a				n/a				n/a		
Mitchell		n/a			13	part-time		\$8.25/hr.		n/a		
Montgomery												
Moore	2	26,403	41,453	33,403	24	\$15,438	\$24,237	17,689		n/a		
Nash	3	27,412	43,859	36,225	38	part-time		\$9.14/hr.		n/a		
New Hanover	7	29,224	44,866	37,195		n/a			4	34,861	53,477	39,116
Northampton		n/a			2	24,148	42,612	30,913		n/a		
Onslow	6	28,480	45,569	34,434	7	19,240	30,785	28,035	5	32,037	51,259	41,688
Orange	6	31,693	50,665	37,491	7	26,011	41,584	28,372	3	34,984	55,925	43,789
Pamlico		n/a			2	22,826	40,145	22,826		n/a		
Pasquotank		n/a			2	19,088	35,933	27,510		n/a		
Pender		n/a			2	24,792	39,667	24,916	1	28,700	45,919	30,135
Perquimans		n/a				n/a				n/a		
Person		n/a				n/a				n/a		
Pitt	3	27,402	43,309	31,761		n/a			1	34,644	60,136	51,011
Polk	1	24,231	39,705	25,458	2	part-time		\$7.25/hr		n/a		
Randolph		n/a			2	22,818	37,690	24,960		n/a		
Richmond	1	22,956	33,381	22,956	1	24,049	34,974	27,031	4	24,039	48,567	32,309
Robeson	7	29,111	39,877	33,422		n/a			3	30,636	70,105	67,843
Rockingham	6	27,101	40,652	27,511		n/a				n/a		
Rowan	8	26,818	51,821	30,079	11	22,039	34,969	22,443	2	29,590	51,821	40,276
Rutherford	5	26,457	39,865	27,004	2	20,637	31,095	26,457	1	30.711	46,274	30,711
Sampson		 		<u> </u>	tt-						<u> </u>	
Scotland	4	23,340	32,988	25,626		n/a			2	31,980	45,192	34,938
Stanly		n/a		+	18	18.834	28,252	21.460		n/a	+	
Stokes		21,386	34,824	23,623	33			\$7.25/hr		n/a		
Surry	4	II 27,600	45,216	31,182	42	part-time		\$7.96/hr.	1	28,728	47,328	31,944
	2	1 26,508	43,188	28,554	ttt-				1		1	
Swain		n/a	-,	1,11	3	18,107	26,685	23,203		n/a		
Transvlvania	3	\$12.32/hr.	\$19.41/hr.	\$14.40/hr.	7	\$10.65/hr.	\$15.97/hr.	\$11.24/hr.	1 1	\$14.98/hr.	\$22.47/hr.	\$19.66/hr.
Tyrrell		n/a	*	***************************************		n/a	7.0.0	*****	1	n/a	, ,	***************************************
Union	2	29,409	44,114	31,930	15	9.45	14.18	9.65	1 1	42,023	63,033	54,874
Vance		n/a		- 1 · · · · · · · · · · · · · · · · · ·	1 11	20,868	33,384	24,756		n/a	1 /	
Wake		n/a		+	5	23,050	38,950	29,661	5	28,900	49,000	40,290
Warren		n/a			1 1	25,070	40,229	35,519	† † † †	n/a	1-,	
Washington		n/a			1 1	22,224	32,160	26,412		n/a		
Watauga	5	28,023	47,433	39,694	10.5	23,500	36,425	23,500		n/a		
Wayne	4	23,968	37,382	27,118	15	20,000	30, 120	\$8.00/hr	2	25,167	39,252	28,474
Wilkes	7	24,868	41,771	29,083	+	n/a	-	ψο.σο/111	 	n/a	100,202	20, 17
Wilson	2	27,180	45,888	28,199	+ + - +	part-time	-	no data	1 1	n/a	-	
Yadkin	3	24,478	36,717	30,163	3	18,477	27,716	17,074		n/a	-	
	- 3	n/a	30,111	30,103	26	part-time	21,110	8,313		n/a		
Yancey		II/d			20	part-time		ا0,0 ای		11/a		



Onslow	2	\$40,537	\$64,859	\$54,550	9	\$36,037	\$57,659	\$46,886	4	\$26,332	\$42,131	\$27,256	26	\$36,037	\$57,659	\$39,161
Orange	2	57,323	91,637	70,208	8	40,570	64,854	48,138	6	31,693	50,665	33,254	31	38,615	61,730	42,389
Pamlico	1	36,385	64,614	55,120	2	33,000	56,546	41,764	3	23,284	41,347	23,284	3	28,507	50,624	29,365
Pasquotank		n/a				n/a			8	23,631	33,083	25,411	8	32,493	45,491	38,992
Pender	1	42,402	67,844	vacant	1	36,629	58,606	47,616	2	27,333	43,733	27,667	8	36,629	58,606	38,159
Perquimans		n/a				n/a			1	24,295	36,792	24,295	1	31,638	47,913	34,051
Person	1	42,844	66,408	66,228	2	37,979	58,867	41,643	TT	n/a			8	33,666	52,182	35,919
Pitt	2	48,098	76,022	59,761	6	41,789	66,048	48,541	4	28,719	45,389	32,762	28	38,048	60,136	43,396
Polk		n/a				n/a			9	24,231	39,705	27,593	2 1	26,716	43,777	30,945
Randolph	2	45,490	70,304	53,259	11	39,437	60,736	45,284		n/a			12	35,984	55,245	40,737
Richmond	1	38,420	55,915	53,345	4	33,381	48,567	44,745	3	25,193	36,668	25,913		n/a		
Robeson	1			vacant	7	39,729	45,545	44,075	87	27,587	34,209	29,794	41	39,729	45,545	42,605
Rockingham		n/a			5	36,809	55,214	42,764	1	28,242	42,363	28,242	13	33,783	50,675	39,645
Rowan	1	48,381	76,801	76,801	6	36,016	57,182	45,925		n/a			14	34,293	54,437	39,235
Rutherford		n/a				n/a			4	25,175	37,463	no data	1	33,919	50,476	no data
Sampson																
Scotland	2	36,600	51,708	46,278	1	33,456	47,268	35,148	4	25,536	36,084	26,184	10	33,456	47,268	35,989
Stanly	1	38,677	58,017	56,316	3	33,796	50,695	40,170	1	24,668	37,000	29,530	11	32,310	48,465	36,253
Stokes	1	38,515	62,716	49,393	2	34,240	55,755	40,956		n/a			8	27,060	44,063	28,895
Surry	2	38,796	65,208	51,558	4	34,020	56,892	43,320	36	27,600	45,216	31,090	² 18	34,020	56,892	37,150
Swain		n/a			3	32,088	47,288	39,011	4	22,565	33,254	23,753	4	29,384	43,302	31,550
Transylvania	1	46,030	69,056	58,863	3	18.21	27.31	22.30		n/a			2	18.21	27.31	22.30
Tyrrell		n/a				n/a				n/a			3			30,482
Union	3	45,905	68,857	58,073	10	40,176	60,264	45,633	5	29,409	44,114	30,429	20	36,762	55,142	43,167
Vance		n/a				n/a			1	24,876	39,804	24,876	9	32,400	51,840	34,260
Wake	5	48,100	82,000	68,401	24	37,000	63,000	45,353	186	28,900	49,000	36,838	58	32,750	55,750	42,821
Warren	1	42,878	68,808	44,000	2	37,041	59,442	37,041	0	25070	40229	vacant	6	35,277	56,610	39,789
Washington		n/a				n/a				n/a			6	31,788	43,596	38,532
Watauga		n/a				n/a				n/a			2	38,135	59,109	44,172
Wayne	1	39,042	60,892	49,976	5	33,726	52,601	40,090	12	25,167	39,252	27,747	21	33,726	52,601	36,319
Wilkes	1	38,690	59,970	62,172	5	34,296	53,159	44,773	2	24,868	38,545	25,620	8	31,647	49,053	33,735
Wilson	2	37,716	63,792	53,316	5	34,356	58,092	38,250	T	n/a			T	n/a		
Yadkin		n/a			2	33,960	50,940	35,682	22	25,643	38,465	33,605	19	33,960	50,940	40,940
Yancey		n/a				n/a			1	20,398	30,496	22,489	4	28,702	42,910	32,139
Appalachian DHD ⁴	1	44,544	70,464	59,124	8	38,472	60,852	41,694		n/a			3	34,908	55,200	38,612
M-T-W DHD 5	1	41,252	62,239	53,476	3	35,919	71,325	43,309	T	n/a			11	32,773	64,886	33,540
	L															
Reports Environme																
2. Reports Income Ma																
Reports Environme																
4. District Health Age																
District Health Age	ncy for M	iartin, Tyrrell and	washington										1			

January 1, 2012		ANTIFROCES	JOING ASSIS	IANI, FUBLIC	HEALIN	NUNSE, PE	I I SICIAN EXT	ENDER, AND N	STRITIO	1131			+			
January 1, 2012	Offic	e Assistant III	/Processing A	Assistant III	Publ	ic Health Nu	ırse II		Ph	/sician Exten	der I		Nu	tritionist I		
County	No.	Min.	Max.	Avg.	No.	Min.	Max.	Avg.	No		Max.	Avg.	No		Max.	Avg.
Mamance	37	\$22,530	\$36,045	\$25,780	8	\$43,599	\$69,758	\$55,953	3	\$59,333	\$94,932	\$83,448	1 4	\$32,037	\$51,261	\$42,000
lexander	7	19,725	277,192	23,499	3	41,375	57,035	47,250	1	71,228	98,189	76,705	1	26,529	36,570	30,765
lleghany		n/a			T	n/a				n/a				n/a		
nson	8	21,998	32,473	22,936	2	40,774	62,718	46,140		n/a				n/a		
Ashe	4	26,721	37,755	27,966		n/a				n/a				n/a		
Avery	1	22,095	30,811	25,848		n/a				n/a				n/a		
Beaufort	5	23,336	32,670	26,092	4	42,819	59,947	43,694		n/a			1	31,686	44,360	34,469
Bertie	4	22,741	33,570	22,764		n/a				n/a				n/a		
Bladen	8	20,898	28,057	26,751	12	39,678	50,261	44,287		n/a			1	29,663	37,573	vacant
Brunswick	12	21,621	34,594	21,722	2	48,499	77,598	56,111		n/a			2	32,373	51,797	35,963
Buncombe	38	23,899	36,610	29,313	38	46,282	70,752	56,760	3	68,782	105,146	84,342	1 3	31,127	47,601	34,306
Burke	4	22,109	34,270	23,366	6	37,815	58,616	43,137		n/a				26,875	41,656	
Cabarrus		n/a				n/a				n/a				n/a		
Caldwell	7	20,188	33,647	22,110	13	39,069	65,116	43,238		n/a				n/a		
Camden																
Carteret	5	19,507	31,212	23,951	4	42,612	68,180	48,040	2	68,152	109,043	68,152	1 1	32,164	51,463	42,630
Caswell																
Catawba		n/a			29	43,894	68,103	47,902	2			75,254	4	34,402	53,352	41,630
Chatham		n/a			9	41,420	61,196	51,481	1 1	n/a				n/a		
Cherokee	6	22,187	33,659	34,730	5	38,669	63,271	45,374	1	52,335	87,270	70,000	1	30,587	48,317	30,587
Chowan	2	20,498	36,814	20,498	11	n/a			4-4-	n/a			1	n/a		
Clay	1			23,088	2	1		53,070		n/a			1 1			28,159
Cleveland	43	22,236	34,680	24,414	47	42,792	66,798	49,260		n/a				n/a	1.2	
Columbus	12	17,006	33,756	23,570	4	34,757	70,591	51,015	2	48,895	99,534	58,575	1 1	22,527	45,052	25,500
Craven	29	23,507	47,492		16	43,237	87,359		4	65,941	133,216		1 5	31,140	62,918	38,392
Cumberland	97	23,443	39,455	28,575	30	46,394	78,081	50,662	1	63,757	107,303	63,757	10	30,805	51,848	31,010
Currituck		n/a				n/a				n/a				n/a		
Dare		n/a			┦	n/a				n/a	1		1 1	n/a		
Davidson	24	22,692	34,039	25,549	31	47,158	67,368	52,261	5	69,614	104,421	43,509	6	33,566	50,349	39,725
Davie	6	22,468	34,846	27,196	1-1/	44,490	68,993	55,552	1 1	62,603	97,080	75,921		n/a	00004	47504
Duplin	3	20,714	36,783	24,960	8	37,520	66,631	48,542	1 1	53,589	95,163	78,067	1 11	37520	66631	47584
Durham	61	23,384	40,261	29,439	23	46,687	80,374	60,677	2	54,143	93,210	67,333		n/a		
Edgecombe	9	19,910	34,503	22,398	8	39,420	68,313	44,348	+	n/a	00.550	70.004		n/a	55.505	44.000
orsyth	50	26,470	43,014	30,303	16	45,260	73,548	56,602	2	57,570	93,552	72,931	16	34,212	55,595	41,292
Franklin	15	22,895	32,708	25,517	7	45,595	65,136	47,635		n/a	04.600	64.500		30,159	43,086	36,216
Gaston	12	21,593	33,479	28,279	15	40,034	62,066	51,745	+	52,672	81,623	64,522	5	30,427	47,168	33,622
Gates	n/a		-			n/a				n/a				n/a		
Graham Granville	5	21,289	37,555	29,958		- /-				-/-				2/2		
	3	19,033	26,485	19,627	4	n/a 37,258	57,294	46,600	1	n/a 49,796	69,550	60,054	1 1	n/a 25,361	35,340	29,018
Greene Guilford	3	n/a	20,400	19,021	37	50,178	85,303	56,228	14	74,136	126,031	79,822	5	35,661	60,623	36,627
Halifax	10	18,975	30,755	23,401	12	37,987	61,665	38,743	+ + + + + + + + + + + + + + + + + + + +	n/a	120,031	19,022	- 3	n/a	00,023	30,027
Harnett	15	23,218	35,988	25,629	12	45,539	70,585	51,470		n/a			+	n/a		
Haywood	8	21,915	32,873	24,630	10	42,799	64,200	47,216	1	58,245	87,368	69,067	1	28,539	42,808	33,523
Henderson	21	22,523	34,925	25,038	20	43,875	68,016	48,399		55,517	86,054	03,007	+	32,078	49,686	30,020
Hertford	- -	n/a	07,020	20,000	7	37,774	58,635	43,640	 	n/a	00,004		+-+-	n/a	75,000	
Hoke	25	22,858	32,298	24,016	1 4	45,258	63,949	47,549	+	n/a			+	n/a		
Hyde	125		52,230	27,010	++-	+0,200	00,040	177,040	+	11/4	-		+	11/4		
redell	77	21,728	33,701	28,454	10	44,620	69,207	52,867	1 2	66,883	103,737	69,874	5	28459	44,140	35,977
Jackson		,,, _0	30,701	-0,107	++'-	11,020	00,201	02,001	+	00,000	100,707	00,017	+	20 100	11,140	00,077
lohnston		n/a	-	-	13	42,673	72,433	42,873	+	n/a	_		0	30007	44292	_
lones		n/a		1	4	47,446	60,358	47,446		n/a				n/a	11202	_
.ee	7	25,329	35,460	25,364	3	49,726	69,616	49,726	+	n/a			2	33,174	46,444	33,174
enoir	8	18,986	33,503	22,339	2	37,814	66,728	39,729	+	n/a	-		+-+-	n/a		
incoln		n/a	150,000		8	39,369	60,060	49,587	1	82,579	125,980	104,575	2	35,666	54,411	37,023
McDowell	7	21,264	31,256	24,378	++	n/a		1.2,23	 	n/a	1,000	121,010	 - -	n/a		
Macon		n/a	15.,200	-,5.5	++	n/a			+	n/a	-		+-+	n/a		-
Madison	7	20,487	29,559	22,767	6	35,637	50,584	37,321	+	n/a			+	n/a		-
Martin	4	20,038	32,032	20,038	++	n/a	00,001	10.,021	+	n/a			+-+	n/a		-
Mecklenburg		n/a	132,002	-0,000	10	46,960	93,404	61,276	+	n/a			1	39,123	93,404	53,969
Mitchell		n/a	+		++:-	n/a		15.,2.0	+-+	n/a			 '	n/a		30,000
Montgomery		T	+		\vdash	+							+			
Moore	13	21,723	34,105	27,082	3	52,277	82,074	53,534	+ +	n/a	-		+ +	n/a		
Nash	16	23,119	36,900	28,400	22	44,739	71,582	49,620	2	62,118	99,389	66,574	3	29,848	47,757	36,744

lanuary 1, 2012																
			II/Processing			ic Health Nu				sician Exten				itionist I		
County	No.	Min.	Max.	Avg.	No.	Min.	Max.	Avg.	No.	Min.	Max.	Avg.	No.	Min.	Max.	Avg.
New Hanover		n/a			37	\$48,942	\$75,109	\$56,450		n/a			5	\$37,710	\$57,762	\$38,224
Northampton	4	\$19,867	\$35,057	\$25,059	12	41,301	72,881	49,454	1 1	\$64,072	\$113,063	vacant	1	30,820	54,385	45,753
Onslow	35	22,509	36,014	25,050	4	42,158	67,453	42,734		n/a			5	30,804	49,287	30,897
Orange		n/a			6	47,048	75,211	54,237		n/a			1	40,570	68,854	vacant
Pamlico		n/a			2	46,438	71,238	46,438	1	54,285	100,239	vacant		n/a		
Pasquotank		n/a				n/a				n/a				n/a		
Pender	11	22,487	35,979	24,957	4	42,402	67,844	42,614	1	62,648	100,236	\$65,780	2	34,885	55,815	41,931
Perquimans	2	20,373	30,853	20,883		n/a				n/a				n/a		
Person	12	22,525	34,914	26,121	4	42,844	66,408	46,538		n/a				n/a		
Pitt	4	23,808	37,626	26,957	5	48,098	76,022	53,955		n/a			4	31,540	49,855	38,763
Polk		n/a				n/a				n/a				n/a		
Randolph	33	22,818	34,341	24,615	10	47,736	73,819	52,803		n/a				n/a		
Richmond	15	21,869	31,857	22,665	9	42,217	61,390	50,151		n/a			3	31,857	46,348	29,672
Robeson	34	21,493	26,652	24,073	20	44,348	54,990	46,121		n/a			1	30,636	37,987	30,636
Rockingham	14	23,731	35,597	27,447	9	42,092	63,138	46,835		n/a				n/a		
Rowan		n/a			6	46,058	73,114	51,424	2	71,697	113,817	81,903		n/a		
Rutherford	2	23,955	35,648	no data		n/a				n/a				n/a		
Sampson																
Scotland	3	21,336	30,144	21,864	2	41,880	59,184	44,022		n/a			1	27,948	39,480	29,364
Stanly	12	21,555	31,188	27,260	7	42,318	63,477	43,143		n/a			1	30,921	46,333	33,160
Stokes		n/a			7	32,923	53,610	41,751	2	57,013	92,836	64,965	1 2	27,060	44,063	28,574
Surry	25	21,612	34,776	24,739	24	42,228	71,664	48,251	1	50,724	86,448	62,280	2	31,320	51,864	38,602
Swain	3	18,923	27,885	21,200	4	36,619	53,963	39,317		n/a			1	29,384	43,302	34,126
Transylvania	7	\$11.18/hr.	\$16.77/hr.	\$12.54/hr.	9	43,846	65,769	44,856		n/a			2	31,158	46,737	42,977
Tyrrell		n/a				n/a				n/a				n/a		
Únion	32	23,543	35,314	26,683	10	47,999	71,998	54,654		n/a			2	32,162	48,244	34,550
Vance		n/a				n/a				n/a				n/a		
Nake		n/a			121	42,300	72,200	57,130	13	59,500	101,500	78,190	17	32,750	55,750	45,772
Warren	15	19,643	31,521	21,313	6	38,893	62,412	40,780		n/a			1	27,639	44,354	27,369
Washington		n/a				n/a				n/a				n/a		
Watauga	5	24,556	38,061	27,650		n/a				n/a				n/a		
Wayne	28	20,705	32,292	21,223	9	43,044	67,133	45,354	1	n/a			1 1	30,590	47,710	32,150
Wilkes		n/a			6	38,690	59,970	45,288	1	n/a			1	n/a		
Wilson	_	n/a				n/a			1	n/a			4	32,760	55,416	37369
Yadkin	11	21,258	31,887	26,385	6	42,915	64,373	45,526	1 1	59,603	89,405	77,790	\top	n/a		
Yancey	3	16,871	25,089	18,278	\Box	n/a			\top	n/a	1		\top	n/a		
Appalachian DHD 3	13	23,616	38,592	23,901	12	44,544	70,464	45,214	0	65,820	104,100		1 1	33,252	52,584	34,080
M-T-W DHD 4	12	20,924	40,637	24,479	14	43,211	86,246	45,293	3	62,845	126,425	77,868	+	n/a		
						,										
 Reports Physicia 		der II														
Reports Nutrition																
District Health A																
. District Health Ad	ency fo	r Martin, Tyrre	II and Washing	ton												

IABLE 23. FUBLIC	HEALI	H EDUCAT	OR, FORE	IGN LANGU	AGE INT	ERPRETER	R, BUSINES	S OFFICER,	MEDI	CAL RECOR	DS ASSIST	ANT, AND SU	JBSTAI	NCE ABUSE	COUNSEL	OR]	
January 1, 2012]	
		c Health Ed				gn Langua				iness Office				ical Record					se Counsel	
County	No.	Min.	Max.	Avg.	No.	Min.	Max.	Avg.	No.	Min.	Max.	Avg.	No.	Min.	Max.	Avg.	No.	Min.	Max.	Avg.
Alamance	1	\$29,338	\$46,941	\$29,340	1	\$24,601	\$39,363	\$28,368	1	\$43,599	\$69,758	\$66,192		n/a				n/a		
Alexander	1	hourly	1	15.92/hr	1	32,321	44,555	34,806		n/a				n/a				n/a		
Alleghany		n/a	1			n/a				n/a				n/a				n/a		
Anson		n/a	1			n/a			1	33,193	48,999	33,195	1	\$21,998	\$32,473	\$22,001		n/a		
Ashe		n/a	1			n/a				n/a				n/a				n/a		
Avery		n/a				n/a				n/a				n/a				n/a		
Beaufort		n/a			2	27,511	38,515	28,612	1	48,386	67,740	48,386	1	23,336	32,670	28,003		n/a		
Bertie		n/a				n/a				n/a				n/a				n/a	1	
Bladen	1	28,411	35,987	29,042	3	24,655	31,229	26,709		n/a				n/a				n/a	1	
Brunswick	1	32,373	51,797	42,246	1	26,997	43,196	32,255	_	n/a	1		3	26,997	43,196	30,897		n/a	1	
Buncombe		n/a	1	1	4	27,280	41,708	34,777	_	n/a	1			n/a	1	1		n/a	1	
Burke		26,875	41,656		3	26,875	41,656	27,897	+-	n/a	1			n/a	 	1		n/a		1
Cabarrus	_	n/a	1			n/a	1	1-/	\top	n/a	 		+	n/a		<u> </u>	++-	n/a	 	+
Caldwell	+	n/a	1		++	n/a		1	1	40,827	68,046	47,632	1	20,188	33,647	25,344	++	n/a	 	
Camden	+	1	1		++	1	 	1	+	10,02	100,010	,002	+	120,100	00,011	20,011	++-	1	1	+
Carteret	1	27,808	44,493	29,651	1	25,153	40,245	25,782	-	n/a	†		-	n/a	-	+		n/a	+	+
Caswell	+	_,,000	11,100	20,001	+ '	_0,100	10,270	-0,702	+	1,,,,	+	+	+	1.00	1	1	++	1.174	-	+
Catawba	1	34,402	53,352	53,257	4	28,285	43,894	31,432	4	48,399	75,093	49,435	+	n/a	+	+	+	n/a		+
Chatham	+		33,332	00,201	6	25,427	37,568	26,286	+-		10,093	+5,435		n/a		1	++	n/a	+	+
		n/a	 		1-10		37,008	∠0,∠00		n/a	60 242	45,000			+	+	+			
Cherokee		n/a	 		+	n/a	 	+		41,952	69,342	45,000		n/a	+	+	+	n/a		
Chowan		n/a		_	↓	n/a				n/a				n/a				n/a		
Clay	<u> </u>	n/a	1			n/a	ļ			n/a	<u> </u>		1			31,901		n/a		
Cleveland	5	29,424	45,942	30,622	44	n/a	1			n/a				n/a				n/a		
Columbus	1	27,264	55,259	39,270	1	19,562	38,988			n/a				n/a				n/a		
Craven	1	37,568	75,895		1 2	31,140	62,918		1	47,491	95,944			n/a				n/a		
Cumberland	3	30,805	51,848	31,421	6	28,087	47,271	32,813		n/a			7	23,443	39,455	24,399		n/a		
Currituck		n/a	1			n/a				n/a				n/a				n/a		
Dare		n/a	I		1	28,013	44,821	29,983		n/a				n/a				n/a		
Davidson	1	29,075	43,613	35,298	1	29,075	43,613	30,493		n/a				n/a				n/a		
Davie	1	31,617	49,032	31,617	1	24,771	38,417	29,599	1	34,858	54,058	45,421		n/a				n/a		
Duplin	2	27,331	48,537	30,478	8	23,327	41,425	25,036	1	25,250	44,840	31,396	3	20,714	36,783	22,933		n/a		
Durham	4	34,714	59,763	42,121	7	27,119	46,687	31,465	1	54,143	93,210	80,000		n/a			2	\$29,933	\$51,534	\$40,290
Edgecombe	0	25,411	44,035		0	18,692	32,860	T	_	n/a	1			n/a		1	11	n/a	1	
Forsyth	11	31,232	50,752	33,198	8	28,707	41,774	30,924	4	44,274	71,946	56,336	1	34,504	56,069	40,331	1	33,723	54,800	38,563
Franklin	+	n/a	100,000	1 - 1 - 1 - 1	++	n/a	1,	1-2,7-	+	n/a	1.,	100,000	+	n/a	1,	1.0,000	++	n/a	1-1,	1,
Gaston	8	34,901	54,111	38,556	1 1	26,527	41,126	33,160	1	52,672	81,653	72,422	31	21,593	33,479	26,201	++	n/a	+	
Gates	-	n/a	101,111	00,000	++:	n/a	111,120	00,100	+	n/a	101,000	12,122	+	n/a	00,170	20,201	++	n/a	+	+
Graham	-	11/4	 	+	+	1174	+	·		11/4	-	-		11/4		+	++	1174	+	+
Granville		n/a	+		+	n/a	+	-		n/a	-			n/a		 	++	n/a	+	+
Greene	1	25,361	38,936	29,212	4	19,033	30,594	22,631	-	n/a		1		n/a	-			n/a	1	+
Guilford	15		60,623	44,942	10	29,338		32,975	11	37,444	63,655	50,120	-	n/a		-	24	37,444	63,655	51,828
	15	35,661	00,023	44,942	110	24,289	49,875 39,429	25,527			03,033	50,120					24		03,000	31,020
Halifax		n/a	 							n/a				n/a	ļ		 - 	n/a		
Harnett		n/a	17 177	20 007	3	29,892	46,333	34,044		n/a	64200	57000		n/a	 	+	+	n/a		
Haywood	3	31,450	47,177	38,897		25,008	37,512	25,258		42799	64200	57909		n/a		+	+	n/a		
Henderson	U	28,490	44,187	+	5	23,420	36,309	-	-	n/a	4	-		n/a	+	-	+	n/a	-	
Hertford		n/a			 	n/a	100 700			n/a				n/a	-	-		n/a		
Hoke		n/a	-		4	21,776	30,766	23,871	4	n/a	_		2	22,858	32,298	24,016		n/a		
Hyde			1				L	1	4.—	1	<u> </u>	1.0.15					1-1	1	4	
Iredell	2	31,137	48,294	36,027	4	24,867	38,569	29,948	1	44,620	69,207	66,169	4	21,728	33,701	26,526		n/a		
Jackson																				
Johnston	0	30,007	44,292		3	25,163	37,142	26,142		n/a			0	24,077	35,541		0	31,356	46,285	
Jones		n/a				n/a				n/a				n/a				n/a		
Lee		n/a			2	28,988	40,582	28,988		n/a				n/a				n/a		
Lenoir		n/a	1		5	21,791	38,452	24,251		n/a				n/a	1	1		n/a		
Lincoln	2	35,666	54,411	36,563		n/a	T	1	\top	n/a	1	1	7	26,500	40,458	27,187		n/a	1	1
McDowell	1	n/a	1	1		n/a		T	\top	n/a	1	1		n/a	1	1		n/a	1	1
Macon		n/a	1	1	++	n/a	1	1	+	n/a	1	1	_	n/a	1		++-	n/a		1
Madison	_	n/a	†	1	++	n/a	 	 	+-	n/a	†	++	_	n/a	 	†	+-	n/a		+
Martin		n/a	+	+	++	n/a	 	+	+-	n/a	+	+	-	n/a	+	+	++	n/a	+	+
Mecklenburg		n/a	+		6	26,280	56,848	28,990		n/a		+	6	28,040	56,848	35,888	21	34,726	93,404	43,555
			+	+	+-10		100,040	20,990	+		+	+	-10-		30,040	33,000	+ -		33,404	+3,000
Mitchell		n/a	 		+	n/a	 		-	n/a	-			n/a	+	 	+	n/a		
Montgomery	-	- /-	-	-	+	- /-	-	1	_		-	1		1-1-	1	-	+-		-	
Moore		n/a			₩	n/a	1	1	1.	n/a	1			n/a		-		n/a		
Nash	11	32,501	52,002	35,126	4	26,269	42,030	33,230	1	44,739	71,582	55,287	1	n/a				n/a	1	1

Public Health Educator County No. Min. Max. Ayg. No. Min.		Abuse Counseld	or I Avg
New Hanover 4	n/a n/a n/a n/a n/a n/a n/a n/a n/a n/a	Max.	Avg
Northampton 1 32,361 52,105 vacant n/a	n/a n/a n/a n/a n/a n/a n/a n/a n/a n/a		
Dristow	n/a n/a n/a n/a n/a n/a n/a n/a n/a n/a		
Orange 1 38,615 61,730 vacant 1 40,570 64,854 36,500 1 51,931 83,020 58,840 6 \$27,330 \$43,688 \$29,610 Pamilico n/a \$2,9,610 n/a n/a </td <td>n/a n/a n/a n/a n/a n/a n/a n/a n/a n/a</td> <td></td> <td></td>	n/a n/a n/a n/a n/a n/a n/a n/a n/a n/a		
Pamilico n/a	n/a n/a n/a n/a n/a n/a n/a n/a n/a n/a		
Pasquotank n/a	n/a n/a n/a n/a n/a n/a n/a n/a n/a n/a		
Perquimans	n/a n/a n/a n/a n/a n/a n/a n/a n/a n/a		
Perguimans	n/a n/a n/a n/a n/a n/a n/a n/a n/a n/a		
Person n/a 1 28,667 44,434 30,100 n/a	n/a n/a n/a n/a n/a n/a n/a n/a n/a		
Pitt	n/a n/a n/a n/a n/a n/a n/a n/a		
Polk	n/a n/a n/a n/a n/a n/a		
Randolph n/a	n/a n/a n/a n/a n/a		
Richmond n/a n/a n/a n/a n/a n/a n/a n/a n/a 1 21,869 31,857 27,678 Robeson 1 30,636 37,987 31,861 6 26,064 32,319 26,064 n/a 1 23,017 28,542 28,542 Rockingham n/a 1 23,017 28,542 28,542 Rockingham n/a 1 23,017 28,542 28,542 Rockingham n/a 1 21,869 31,857 27,678 Rockingham n/a 1 23,017 28,542 28,542 Rockingham n/a n/a n/a n/a n/a Rowan 3 34,293 54,437 41,412 4 25,531 40,528 27,443 n/a n/a n/a n/a n/a Rowan n/a n/a n/a Rowan n/a n/a n/a n/a Rowan n/a /a n/a n/a n/a			
Robeson 1 30,636 37,987 31,861 6 26,064 32,319 26,064 n/a 1 23,017 28,542 28,542 Rockingham n/a 6 24,816 37,224 30,491 n/a n/a n/a n/a n/a Rockingham 3 34,293 54,437 41,412 4 25,531 40,528 27,443 n/a n/a n/a n/a n/a Rockingham n/a n/a n/a n/a n/a n/a n/a n/a n/a n/a	n/a n/a n/a		
Rockingham n/a	n/a n/a		
Rowan 3 34,293 54,437 41,412 4 25,531 40,528 27,443	n/a		
Rutherford n/a			
Sampson	n/a		
Scotland			
Scotland			
Stanly n/a 2 23,583 35,374 26,988 n/a n/a 1 19,773 32,197 22,728 2	n/a		+
Stokés 1 27,060 44,063 35,049 1 n/a n/a n/a 1 19,773 32,197 22,728 2 Surry 2 32,616 54,300 34,776 7 24,492 39,588 27,012 n/a 1 21,612 34,776 30,012 Swain 1 29,384 43,302 33,133 n/a n/a n/a n/a n/a n/a n/a n/a n/a n/a	n/a		+
Surry 2 32,616 54,300 34,776 7 24,492 39,588 27,012	n/a		
Swain 1 29,384 43,302 33,133 n/a n/a <t< td=""><td>n/a</td><td></td><td></td></t<>	n/a		
Transylvania n/a n/a <t< td=""><td>n/a</td><td></td><td>+</td></t<>	n/a		+
Tyrrell	n/a		+
Union 1 33,622 50,434 45,045 11 28,113 48,244 32,170 1 45,905 68,857 57,197 n/a Vance n/a n/a 1 42,192 67,500 50,952 n/a Wake 19 32,750 55,750 44,941 10 25,500 43,100 33,667 6 52,900 90,100 71,948 n/a Warren 2 27,639 44,354 27,639 1 22,739 36,487 22,739 n/a n/a n/a n/a	n/a		+
Vance n/a n/a n/a 1 42,192 67,500 50,952 n/a Wake 19 32,750 55,750 44,941 10 25,500 43,100 33,667 6 52,900 90,100 71,948 n/a n/a 7 Warren 2 27,639 44,354 27,639 1 22,739 36,487 22,739 n/a n/a n/a n/a	n/a		+
Wake 19 32,750 55,750 44,941 10 25,500 43,100 33,667 6 52,900 90,100 71,948 n/a n/a 7 Warren 2 27,639 44,354 27,639 1 22,739 36,487 22,739 n/a n/a n/a n/a	n/a		-
Warren 2 27,639 44,354 27,639 1 22,739 36,487 22,739 n/a n/a n/a	7 \$32,750	50 \$55,750	\$44
	n/a	30 \$33,730	ΤТ
	n/a		+
Natauga n/a /a			
National Nat	n/a		
Nayrie 4 50,990 47,710 53,127 4 23,968 57,362 23,113 11 43,196 70,490 46,334 10/a 10/a 10/a	n/a		
Wilson n/a	n/a		+
	n/a n/a		+
	n/a n/a		
Appalachian DHD 3 1 33,252 52,584 34,920 In/a In/a In/a In/a	n/a		
M-T-W DHD ⁴ 3 29,920 59,044 34,364 n/a n/a n/a	n/a		
		-	
. Reports Public Health Educator II			-
2. Reports Medical Records Assistant IV			1
3. District Health Agency for Alleghany, Ashe, Watauga			+
District Health Agency for Martin, Tyrrell and Washington			+

January 1, 2012	•	1									
	County En	ainear		Custodian				Grounds	Maintenance V	lorker	
County	Min.	Max.	Avg.	No.	Min.	Max.	Avg.	No.	Min.	Max.	Avg.
Alamance	n/a	WIUX.	Avg.	1	\$20,630	\$33,008	\$20,630	1	\$24,601	\$39,363	\$24,60
Alexander	n/a			2	Ψ20,000	ψ33,000	\$9.48/hr,	2	20,724	28,568	25,250
Alleghany	n/a			1	18,744	28,117	18,744		n/a	20,500	20,200
Anson	n/a				n/a	20,117	10,7 44	1	23,884	35,258	25,375
Ashe	n/a			2	21,627	41,124	25,729		n/a	00,200	20,070
Avery	n/a			2	20428	28487	20,837		n/a		
Beaufort	n/a			Z	n/a	20407	20,037		n/a		
Bertie	n/a			2	20,043	29,587	22,628	2	23,718	35,013	23,718
Bladen	n/a			7	19,646	24,884	20,520	1	24,655	31,229	29,038
	\$53,873	\$83,197	\$86.000	15	19,830	34,594	24,730	1	23,414	37,462	25,168
Brunswick		\$03,197	\$00,000	15		34,594	24,730	<u> </u>		37,402	25,100
Buncombe	n/a	400.050	00.400		n/a				n/a	00.000	04 700
Burke	64,683	100,259	82,400	47	n/a	05 477	04.050	3	21,057	32,639	21,798
Cabarrus	n/a			17	22,978	35,477	24,650	/	24,152	37,251	29,548
Caldwell	n/a				n/a				n/a		
Camden	J	00.5-:	00.105		1.0 = 5=	0.1.5.	100.005				
Carteret	56,471	90,354	89,467	4	19,507	31,212	20,826		n/a		
Caswell	1		22.24								
Catawba	58,834	91,284	86,841		n/a				n/a		
Chatham	67,469	99,682	96,000	6	21,966	32,453	24,781		n/a		
Cherokee	n/a			3	17,971	26,083	20,200	3	17,971	26,083	21,190
Chowan	n/a			4	16,866	30,285	20,498		n/a		
Clay	n/a			3			21,697	2			29,295
Cleveland	n/a			4	17,604	27,456	19,782		n/a		
Columbus	n/a				n/a				n/a		
Craven	n/a			3	19,482	39,371	24,960	1	24,635	49,769	27,953
Cumberland	63,757	107,303	111,642	25	17,206	28,958	19,089	9	25,624	45,125	29,121
Currituck			104,302	4	22,000	30,154	25,695	3	27,357	37,656	28,558
Dare	n/a			5	21,025	33,639	27,904	4	23,136	37,017	29,899
Davidson	n/a			5	17,728	26,593	22,161	2	27,656	41,484	20,565
Davie	n/a			-	n/a				n/a	11,101	
Duplin	n/a			8	18,394	32,664	20,278	2	23,327	41,425	26,564
Durham	76,502	131,706	123,097		n/a	02,00	20,2.0	13	25,811	44,439	29,380
Edgecombe	n/a	101,700	120,001	7	17,199	29,805	18,691		n/a	11,100	20,000
orsyth	n/a			43	18,640	30,290	19,632	29	20,818	33,830	19,153
ranklin	n/a			6	19,948	28,497	22,010		n/a	00,000	13,100
Gaston	60,416	93,666	78,544		n/a	20,701	22,010	7	21,593	33,479	27,842
Sates	n/a		7 0,044	2	20,775	32,188	25,355	1	20,775	26,910	20,983
Graham	II/a				20,113	JZ, 100	20,000		20,113	20,310	20,903
Granville	n/a			2	18,397	32,451	28,788	1	18,397	32,451	23,714
Greene	n/a			4	16,517	22,957	21,549	I	n/a	32,431	23,114
Guilford		98,749	93,439	7		41,032				lian	
	58,088	90,749	93,439	l -	24,137		28,012	2	See Custoo		22 575
lalifax	n/a	107.514	00,000	3	16,934	26,496	23,500	2	18,071	29,264	23,575
Harnett	69,381	107,541	96,000	5	20,463	31,718	25,495	1	24,216	37,535	26,638
Haywood	55,739	83,607	74,806	9	18,376	30,101	20,836	6	20,970	31,455	27,137
Henderson	66,602	103,251	103,500	9	23,109	35,818	24,902		n/a	100 (00	10015
Hertford	n/a			3	16,640	25,792	17,658	3	18,346	28,436	18,346
loke	n/a			3	19,746	27,901	20,762		n/a		
Hyde											
redell	n/a				n/a				31,137	48,294	36,163
Jackson										1	

TABLE 26. COUNT	Y ENGINEER	. CUSTODIAI	N, AND GROUNDS N	MAINTENANCE W	ORKER	T					
January 1, 2012	T	,			1						
	County Eng	ineer		Custodian				Grounds	Maintenance W	orker	
County	Min.	Max.	Avg.	No.	Min.	Max.	Avg.	No.	Min.	Max.	Avg.
Jones	n/a			4	\$20,120	\$25,113	\$21,832		n/a		
Lee	n/a			7	23,150	32,409	23,314	5	\$27,712	\$38,798	\$28,614
Lenoir	n/a			2	16,543	29,192	22,276		n/a		
Lincoln	\$55,627	\$84,863	\$58,461	7	20,717	31,605	22,856	3	24,025	36,652	24,630
McDowell	n/a			4	17,430	25,618	22,626	4	22,344	32,848	24,990
Macon	n/a				n/a				n/a		
Madison	n/a				n/a				n/a		
Martin	n/a			4	17,043	38,742	21,343		n/a		
Mecklenburg	n/a				n/a				n/a		
Mitchell	n/a			1	19,438	27,768	23,958		n/a		
Montgomery	†										
Moore	57,634	90,485	72,188	11	18,765	29,460	23,242		n/a		
Nash	59,273	94,837	80,708	6	22,155	35,448	27,745	1	23,119	36,900	24,861
New Hanover	78,770	120,869	89,051	23	23,566	36,192	25,927	14	23,566	36,192	25,622
Northampton	n/a			6	17,162	30,283	21,100	3	18,920	31,797	15,398
Onslow	n/a			18	17,788	28,462	23,258		n/a		1.5,555
Orange	63,272	101.150	76,400	15	26,011	41,584	27,817	2	28,712	45,900	30,503
Pamlico	n/a	101,100	70,100	3	18,742	33,282	19,332	1	22,826	40,145	24,416
Pasquotank	n/a			15	17,300	25,993	19,793	<u> i</u>	22,365	31,311	27,341
Pender	n/a			4	21,416	34,266	21,630	2	26,031	41,650	27,333
Perquimans	n/a			4	17,853	27,035	20,427	<u>-</u>	25,388	38,448	29,390
Person	n/a			3	21,638	33,539	24,103	 	21,638	33,539	vacant
Pitt	69,989	110,617	vacant		n/a	00,000	24,100	3	22,719	35,905	27,139
Polk	n/a	110,017	vacant	2	24,231	39,705	25,584	0	n/a	33,303	27,100
Randolph	69,794	99,008	83,450	1	18,158	27,290	22,318		n/a		
Richmond	n/a	33,000	00,400	1	20,890	30,405	25,193		n/a		
Robeson	n/a			13	18,446	26,652	19,649	4	21,493	30,431	23,482
Rockingham	n/a			5	18,219	27,329	19,351		n/a	30,431	25,462
Rowan	n/a			3	19,022	30,173	23,404	4	24,305	38,580	26,318
Rutherford	n/a			5	20,637	31,095	20,792	-	35,648	53,712	35,648
Sampson		_			20,037	31,093	20,792		33,040	33,712	33,040
Scotland	65,676	92,796	84,072	5	18,648	26,340	19,104		n/a		
Stanly	n/a	92,790	04,072	1	18,834	28,252	23,809		n/a		
Stokes	n/a			3	17,578	28,623	19,863		n/a		
				4	19,980	31,944		6		36,276	24,758
Surry Swain	n/a n/a			3	15,184	22,377	21,312 18,880	6	22,524 18,107	26,685	22,881
Transylvania	part-time		39,955	6	9.66	14.48	10.86	0	n/a	20,000	22,001
	<u> </u>		39,933	0		14.40	10.00	1.5			22,519
Tyrrell Union	n/a	_			n/a			1.5	part-time		22,519
	n/a			2	n/a	24.094	21 504	1	n/a 22,788	26 456	20 204
Vance Wake	n/a n/a	-		3	19,968	24,084	21,584	7	22,788	36,456 38,950	30,384 25,116
					n/a			3			
Warren	n/a			1	n/a	25 202	17.000	J	22,739	36,487	22,739
Washington	n/a			1	17,568	25,392	17,988	2	22,224	32,160	23,340
Watauga	n/a			8	22,488	38,061	26,100		n/a	20.000	00 447
Wayne	n/a			17	17,034	26,567	19,657	5	18,780	29,290	23,147
Wilkes	n/a			3	18,771	29,095	23,566		n/a		
Wilson	n/a				n/a	05.007	05.400	1	20,520	34,704	22,008
Yadkin	n/a			2	23,333	35,007	25,439		n/a		00.55"
Yancey	n/a			1	19,427	29,043	23,054	1	part-time		\$9.00/hr

	CODE	ENFORCEM	ENT OFFICER	, ECONOMIC D	EVELOPMENT D	IRECTOR, TO	URISM DIRECTO	OR, AND PUBL	IC INFORMA	TION OFFICER				
anuary 1, 2012	Zonin	Codo Enfor	cement Office		Economio D	ovolonment D	irootor	Tourism Dir	ootor.		Dubli	o Information	Officer	-
'ounty		Min.	Max.		Min.	evelopment D Max.	Actual	Min.	Max.	Ava	No.	c Information Min.	Max.	Ava
ounty lamance	NO.	n/a	IVIAX.	Actual	n/a	wax.	Actual	n/a	iviax.	Avg.	NO.	n/a	IVIAX.	Avg.
lexander				-	\$58,461	\$80,590	\$78,624						-	
	-	n/a				\$60,590	\$70,024	n/a				n/a		
lleghany		n/a			n/a	70.007	50.000	n/a				n/a		
nson	4,	n/a			50,086	73,937	50,089	n/a				n/a		
she	1	\$34,551	\$48,816	\$35,412	60,555	85,563	62,070	n/a				n/a		
very		n/a	1		36,790	51,304	44,318	n/a				n/a		}
eaufort		n/a	1		88,745	124,243	115,850	n/a			ı	n/a		
ertie	T	n/a			52,784	77,919	52,784	n/a				n/a		
laden		n/a			55,955	70,877	69,633	n/a				n/a		
runswick	2	34,165	54,664	39,960			95,400	n/a				n/a		
uncombe	1	n/a	1		n/a			n/a				n/a		1
urke	2	31,110	48,223	32,697	n/a			n/a				n/a		
abarrus		41,290	63,723	54,540	n/a	+	+	n/a	+		1	\$50,187	\$77,477	\$64,350
aldwell	+	n/a	100,120	10 1,0 10	76,056	126,018	118,000	n/a			1	35,777	59,629	39,753
amden		11/4	-	+	70,000	120,010	110,000	11/4	+			55,777	33,023	33,733
arteret	5	30,691	49,106	37,755	n/a	-	-	n/a				n/a		
	+3	180,081	79,100	51,100	II/a	+	-	II/a				n/a		+
aswell	-	24.400	50.050	20.004		-	-	-1-	-			44.004	04.004	E0.000
atawba	2	34,402	53,352	38,201	n/a	ļ	-	n/a	004 100	050.705	3	41,804	64,864	50,960
hatham		34,076	50,436	35,412	n/a	1	1	\$41,420	\$61,196	\$56,737	1	61,196	90,414	81,011
herokee	1	n/a			40,228	66,212	45,000	n/a				n/a		
howan		n/a			n/a			n/a				n/a		
lay		n/a					43,939	n/a				n/a		
leveland		n/a			n/a			n/a				n/a		
olumbus		n/a			54,942	109,814	74,460	33,106	67,215	38,680		n/a		
raven	1	n/a	 	†	83,355	168,503	142,959	69,105	139,610	79,542		n/a	·	+
umberland	4	32,247	56,806	36,731	n/a	,	, , , , ,	n/a	,	- /-	3	38,734	93,640	57,853
urrituck		34,500	47,657	36,239	63,072	87,663	65,554	50,574	70,164	63,729	1	39,858	55,160	43,010
are		35,583	56,932	41,193	n/a	07,000	00,004	n/a	10,104	00,720		47,412	75,859	75,859
			52,831	44,297	n/a	-	-	n/a					73,039	73,039
avidson	3	33,566	52,031	44,297			-					n/a		
avie		n/a		ļ	n/a		105.004	n/a		10.050		n/a		
uplin		n/a			47,584	84,502	65,324	42,252	75,036	42,252		n/a		
urham		n/a			n/a			n/a			1	76,502	131,706	95,515
dgecombe		n/a			n/a			n/a				n/a		
orsyth		n/a	1		n/a			n/a				n/a		1
ranklin	1	34,615	49,450	39,863	65,841	94,060	75,055	n/a				n/a		
aston	1	52,672	81,653	68,472	79,491	128,228	117,216	49,180	76,239	63,932		n/a		
ates		part-time		\$10.20/hr	n/a			n/a				n/a		
raham	+		†	1		<u> </u>	†							+
ranville	+	n/a	 	 	51,239	90,384	75,000	n/a				n/a		+
reene	1	n/a	-	1	49,796	69,950	64,421	n/a				n/a		-
uilford	2	32,545	54,897	43,103	n/a	100,000	V T, TL 1	n/a	+			n/a	+	+
alifax	2	32,726	53,125	37,055	68,960	111,944	89,514	n/a	-			n/a	+	+
	1	l	_1										-	
arnett	+	35,374	54,830	39,431	72,365	112,166	108,000	n/a				n/a	E1 E10	47 470
aywood	1	20.070	40.000	14 242	63,606	95,411	86,796	n/a	70.574	04.040	1	34,345	51,518	47,176
enderson	1	32,078	49,686	44,343	66,602	103,251	90,000	47,444	73,574	81,949	1	39,020	60,470	41,828
ertford		n/a			44,151	68,434	58,869	n/a				n/a		
oke		n/a			n/a			n/a				n/a		
yde														
edell		n/a			n/a			n/a				n/a		
ackson	1													
hnston	2	34,240	50,545	35,516	72,368	122,835	contract			73,500		shared by 3 l	HR positions	
nes	1	n/a	1	1	part-time	 	\$35.49/hr.	n/a	1			n/a	T'	1
ee	+	n/a	+	-		†	98,762	n/a	+		_	n/a	+	1
enoir	+	n/a	+	1	54,602	96,351	79,081	34,495	60,870	42,029		n/a	-	-
ncoln	1	32,312	49,294	37,506	n/a	100,001	1 0,001	n/a	00,070	72,023		n/a	+	+
cDowell	+'		73,434	57,500			+	31,644	16 E16	35,385		22,344	22 040	23,196
	+	n/a	+		county manage	yeı T	-		46,516	35,365			32,848	23,190
acon	 	n/a		00.500	contracted	ļ	-	n/a				n/a		
adison	1	l .		36,500	n/a	1		n/a				n/a		
lartin		n/a	1		n/a			n/a				n/a		
lecklenburg		n/a			77,061	133,266	96,000	n/a			9	43,233	93,404	57,171

-	Zonir	a Code Enfo	rcement Offic	er	Economic I	Development I	Director	Tourism Dir	ector		Publ	ic Information	Officer	
County	No.	Min.	Max.	Actual	Min.	Max.	Actual	Min.	Max.	Avg.	No.	Min.	Max.	Avg.
Mitchell		n/a		10000	n/a		1 10 10 10 11	n/a		- J	-	n/a		
Montgomery	-	1	+			-			-					-
Moore	2	\$33,697.0	\$52,905.0	vacant	n/a			n/a		-	1	\$39.009.0	\$61.244.0	\$49,660.0
Nash	-	n/a	Ψ02,000.0	Vacant	n/a			\$42,690.0	\$68,304.0	\$51,556.0		n/a	ΨΟ1,2-10	ψ+3,000.0
New Hanover	3	37,710	57,762	\$42,161.0	n/a		-	n/a	ψου,σοπ.σ	ΨΟ 1,000.0	1	51750	79373	73975
Northampton	1	33,979	59,959	48,011	\$52.713.0	\$93.018.0	\$90.748.0	part-time	-	6.000		n/a	13070	10010
Onslow	4	29,620	47.362	32,539	n/a	ψ95,010.0	ψ30,7 1 0.0	n/a		0,000		n/a	_	
Orange	1	57,323	91,637	59,732	73,377	117,303	92,500	66,477	106,271	78,214		40,570	64,854	59,152
Pamlico		n/a	91,037	39,732	n/a	117,303	92,300	n/a	100,271	10,214		n/a	04,004	39,132
asquotank	1	32,493	45,491	34,352	II/a		67,000	43,000	55,000	50,000		n/a		
Pender	- -		50.626				67,000							
		31,641		32,068	n/a			40,383	64,613	49,500		n/a		
Perquimans		building insp		144.007	n/a		-	n/a				n/a	-	
Person	2	33,666	52,182	41,097	n/a	150 505	100 005	n/a				n/a		
Pitt		n/a	07.010	00.700	97,174	153,585	109,305	n/a			1	50,408	79,669	54,103
Polk	1	23,078	37,816	26,763	39,470	64,676	50,525		ic developmen			n/a		
Randolph	1	32,802	50,149	36,858	n/a			50,149	77,522	55,245		n/a		
Richmond	1	25,193	36,668	33,381	n/a			n/a				n/a		
Robeson	1	32,159	39,877	39,877	59,584	73,884	72,326	n/a				n/a		
Rockingham	2	30,926	50,675	39,908	n/a			n/a			1	40,226	60,339	40,226
Rowan	2	36,016	57,182	45,600	n/a			n/a				n/a		
Rutherford		n/a			n/a			41,378	61,576	51,107		n/a		
Sampson														
Scotland		n/a			54,864	77,520	56,232	n/a				n/a		1
Stanly	1	30,921	46,333	32,468	55,424	83,138	83,000	n/a				n/a		
Stokes	1	32,923	53,610	37,098	48,735	79,357	71,129	n/a				n/a		
Surry	2	30,012	49,572	34,776	55,596	94,872	73,380 ¹	economic de	evelopment/ass	sistant co. mgr		n/a		
Swain		n/a			30,707	45,252	35,000	n/a	T			n/a		
Fransylvania		n/a			58,760	88,129	77,392	n/a				n/a		
Tyrrell		n/a			n/a	1 '	1 /**	n/a				n/a	1	1
Jnion	+	n/a	1		n/a		1	n/a	1	1	1	47,999	71,998	63,716
/ance	1	29,664	47,472	29,676	54,936	87,900	78,720	42,192	67,500	62,196		n/a	+,	1,
Vake	- 	n/a	+,		n/a	1 . , 5 . 5		n/a	1,000	,	1	71,600	121,900	84,453
Varren		n/a	+		47,273	75.859	60.000	n/a		+		n/a		
Vashington	1	24,060	34.860	25,944	n/a	1.0,000	33,000	n/a				n/a	+	
Vatauga		n/a	10 1,000	20,044	n/a		-	n/a				n/a	+	
Vayne	1	33,726	52,601	35,433	63,595	99.187	94,407	n/a			1	52,320	81.601	53,628
Vilkes	1	23,774	45,631	35,438	n/a	33,101	01,401	n/a	+	+	- '	n/a	01,001	33,020
Vilson	3	34,356	58,092	50,923	n/a			n/a		+		n/a		
/adkin	ا-	<u> </u>	30,092	30,823										
	-	n/a	+		n/a			n/a				n/a		
/ancey		n/a			n/a			n/a				n/a		



Polk	2	\$20,932	\$34,932	\$26,534	П	9	\$28,050	\$45,963	\$32,613			n/a				n/a				n/a		
Randolph	7	22,818	34,341	25,204	\top	6	26,104	47,736	34,050	10		\$24,960	\$37,290	\$29,565		n/a				n/a		
Richmond	8	21,869	40,276	27,382	\Box	2	29,008	48,567	38,517			n/a			2	\$21,869	\$31,857	\$27,355		n/a		
Robeson		n/a			\top		n/a					n/a			7	24,541	30,431	26,087	1	\$45,871	\$56,880	\$55,045
Rockingham		n/a			\top		n/a					n/a				n/a			\top	n/a		
Rowan	35	22,039	34,969	24,918	$\top \top$	9	26,818	42,571	34,130	22		24,305	38,580	26,318		n/a				n/a		
Rutherford		n/a			\Box		n/a			7		26,211	40,478	27,962		n/a				n/a		
Sampson																						
Scotland	7	24,420	37,752	27,353	\top	3	30,576	54,096	37,228	9		23,340	36,084	25,845		n/a				n/a		
Stanly	9	23,583	35,374	28,772	T	7	28,231	42,346	30,125	13		25,803	38,708	29,874	2	23,583	35,374	30,615	1	26,989	40,484	35,822
Stokes		n/a			\top		n/a					n/a				n/a				n/a		
Surry	4	21,612	34,776	25,740			n/a			21		23,544	37,872	27,461		n/a				n/a		
Swain		n/a			\Box		n/a			П		n/a				n/a			11	n/a		
Transylvania	7	\$11.18/hr.	\$16.77/hr.	\$12.12/hr.	\top	3	\$14.27/hr.	\$21.40/hr.	\$16.07/hr.	4		\$9.66/hr.	\$14.46/hr.	\$10.86/hr.		n/a				n/a		
Tyrrell		n/a			TT		n/a					n/a				n/a				n/a		
Union	5	25,745	42,171	31,626	\top	5	33,622	57,560	44,427	8		30,759	46,138	36,493	4	29,409	44,144	32,365	2	29,409	44,114	30,680
Vance	2	22,788	36,456	24,972		6	24,876	39,804	28,382			n/a				n/a				n/a		
Wake	133	23,050	38,950	31,078	\top	10	28,900	49,000	40,099	37		25,500	43,100	38,755		n/a			11	n/a		
Warren	15	19,643	31,521	21,313	\top	7	23,876	38,314	25,445	8		21,657	34,752	25,924	3	23,876	38,314	23,876		n/a		
Washington		n/a			\top		n/a			1		20,352	29,448	22,440	1	20,352	29,448	20,856		n/a		
Watauga	8	30,602	47,433	35,573	\top	5	33,419	51,798	42,552			n/a				n/a				n/a		
Wayne	5	21,740	33,907	23,851		4	23,968	37,382	25,670	3		25,167	39,252	29,061		n/a				n/a		
Wilkes	1	22,948	35,569	27,779	\top	5	24,868	38,545	27,779	1	1	21,176	32,823	22,569		n/a				n/a		
Wilson		n/a			\top		n/a					n/a			1	24,768	41,856	31,442	1	23,604	39,936	23,604
Yadkin		n/a			TT	3	29,483	44,225	36,954	9	1	23,338	44,225	30,208		n/a			TT	n/a		
Yancey	1	part-time		17,745	T		n/a					n/a				n/a				n/a		


TABLE 29. RISK January 1, 2012			- J. D. I.A. O.K	 	<u> </u>				_			+		+
	Risk Mana	ger		Safety Coord	linator			Risk Mana	aer		Safety Cool	dinator	-	\rightarrow
County	Min.	Max.	Actual	Min.	Max.	Actual	County	Min.	Max.	Actual	Min.	Max.	Actual	-+
Alamance	n/a		7.0000.	n/a		710100	Johnston	\$44,590	\$75,692	\$53,320	n/a		1	_
Alexander	\$37,483	\$51,671	\$46,812	n/a			Jones	n/a	41.0,000	700,000	n/a			
Alleghany	n/a	70.,01	T 10,01	n/a			Lee	n/a			n/a	<u> </u>		_
Anson	n/a			n/a			Lenoir	n/a			n/a		+	-
Ashe	n/a			n/a			Lincoln	n/a			n/a			-
Avery	n/a			n/a			McDowell	n/a			n/a		+	-
Beaufort	n/a			n/a			Macon	n/a			n/a			-+
Bertie	n/a			n/a	 		Madison	n/a			n/a		+	
Bladen	n/a			part-time		\$7,938	Martin	n/a			n/a			
Brunswick	50,290	80,464	59,227	risk manager		ψ1,500	Mecklenburg	n/a			n/a	-	-	\rightarrow
Buncombe	48,342	73,970	64,642	\$44,262	\$67,702	57,744	Mitchell	n/a			n/a	-		-+
Burke	n/a	70,570	04,042	n/a	ψ01,102	01,144	Montgomery	11/4	-		11/4	-	-	
Cabarrus	47,785	73,766	62,194	n/a			Moore	43,008	67,522	51,700	n/a			
Caldwell		ources director		31,351	52,252	34,835	Nash	n/a	01,322	31,700	\$40,735	\$65,176	\$46,319	
Canden		ources director		31,331	32,232	34,033		51,750	79,373	52,293	48,942	75.109	62,033	-
Carriden	40,660	65,056	45,000	n/a			New Hanover Northampton	n/a	18,313	52,293	148,942 n/a	10,109	02,033	\dashv
	40,000	05,050	45,000	II/a				51,292	00.007	F4 000				
Caswell	50.045	78,845	C4 000	-i-1			Onslow		82,067	51,292	n/a 44,781	74 500		_
Catawba	50,815	78,845	61,892	risk manager	47.040	14.000	Orange	n/a				71,588	vacant	
Chatham	n/a			32,453	47,948	44,096	Pamlico	n/a			n/a			
Cherokee	n/a			n/a			Pasquotank	n/a			n/a	I		
Chowan	n/a			n/a			Pender	n/a			46,749	74,798	57,750	
Clay	n/a			n/a			Perquimans	n/a			n/a			
Cleveland	n/a			sr. HR technic	ian		Person	n/a			37,979	58,867	50,085	
Columbus	n/a			n/a			Pitt	50,408	76,669	68,396	n/a			
Craven	49,769	100,551	61,479	risk manager			Polk	see payroll			see EMS Di			
Cumberland	55,639	93,640	71,572	42,399	71,358	42,399	Randolph	39,437	60,736	50,149	risk manage	r		
Currituck	n/a			n/a			Richmond	n/a			n/a			
Dare	n/a			47,412	75,859	54,633	Robeson	n/a			n/a			
Davidson	47,158	70,736	55,702	risk manager			Rockingham	43,947	65,921	61,227	n/a			
Davie	38,431	59,599	49,021	n/a			Rowan	43,848	69,606	50,316	n/a			
Duplin	n/a			n/a			Rutherford	assistant F	ire Marshall		assistant Fir	e Marshall		
Durham	54,143	93,210	82,165	42,298	72,816	48,049	Sampson							
Edgecombe	n/a			n/a			Scotland	n/a			n/a			
Forsyth	62,296	101,231	72,862	43,531	70,738	68,681	Stanly	emergency	services direc	tor	n/a			
Franklin	n/a			n/a			Stokes	n/a			n/a			
Gaston	n/a			45,920	71,189	53,957	Surry	n/a			human reso	irces director		
Gates	n/a			n/a			Swain	33,533	49,416	41,945	30,707	45,252	36,597	
Graham	n/a						Transylvania	n/a			n/a			
Granville	n/a			n/a			Tyrrell	n/a			n/a	-	-	
Greene	n/a			n/a			Union	59,922	89.884	82.748	n/a			\neg
Guilford	67,244	114,314	91,735	n/a			Vance	n/a			n/a			-
Halifax	n/a	1,		n/a			Wake	n/a			39,200	66,750	60,000	-
Harnett	45,539	70,585	51,188	n/a			Warren	n/a			n/a	00,700	- 00,000	
Haywood	n/a	10,000	01,100	emergency m	anagement	coordinator	Washington	n/a			n/a			
Henderson	n/a			36.075	55,907	38.669	Watauga	n/a	-		n/a			\rightarrow
Hertford	n/a			n/a	33,307	30,009	Wayne	n/a			45,196	70,490	60,783	\rightarrow
Hoke	n/a			n/a	 		Wilkes	n/a			n/a	10,430	00,700	-+
	n/a						Wilson	n/a			n/a		+	-+
Hyde Iredell	n/a n/a			n/a			Yadkin	n/a n/a			n/a n/a		-	\rightarrow
Jackson	liva .			l liva	_			n/a			n/a	-		\rightarrow
Jackson							Yancey	II/a			III/a		-	\dashv
					ļ		 					-		\rightarrow
1	1	1		1 1	1	1	1 1	1	1	1	1 1	1	1	- 1



		100/			
Henderson	assistant county attorney	Watauga	n/a		
Hertford	n/a	Wayne	n/a		
Hoke	\$68,661	Wilkes			\$198,600
Hyde		Wilson	n/a		
Iredell	\$83,691	Yadkin		contract	
Jackson		Yancey			\$6,000



					l							
Durham	\$64,037		New Hanover	\$79,793	Wilson	\$73,769						
Cherokee Indians	45,574	**	Northampton	58,912 *	Yadkin	77,405						
Edgecombe	63,972				Yancey	55,685						
* - Incumbant is servir	ng as Interim Directo	l or										
** - Eastern Band of the	he Cherokee Indian	S										
Note: As of January 1, 2011 the State is responsible for fully funding these positions												
Source: North Carolin	a Cooperative Exte	nsion S	ervice, North Carolina St	ate University								



												15 days offer 5 years 10 days offer
												15 days after 5 years, 18 days after 10 years,
					-							21 days after 15 years, 24 days
												after 20 years
Brunswick	12	Х	X	Х	X	Х	X	Х	X	Х	3	12 days during first year, 15 days 30 after 5 years,
												18 days after 10 years, 21 days after 15 years
Buncombe	11	X	X	X	X	X	X	X	X	X	2	10 days during first year, 12 days varies 1
												after 2 years,
												14 days after 5 years, 16 days after
		_	_									10 years, 18 days after 15 years, 20 days
												after 20 years
urke	12	X	X	X	X	X	X	X	X	X	3	12 days during first year, 15 days 30
												after 2 years,
												18 days after 5 years, 21 days after 10 years,
		-	-			-		-	-			24 days after 15 years, 27 days
												after 20 years
Cabarrus	11	X	X	X	X	X	X	X	X	X	2	10 days during first year, 13 days 30
		_										after 5 years, 15 days after 10 years, 17 days
												after 15 years,
												20 days after 20 years
aldwell	12	X	X	X	X	X	X	X	X	X	3	10 days during first year, 12 days 30
												after 2 years, 15 days after 5 years, 18 days after
												10 years,
												21 days after 15 years, 26 days
S												after 20 years
amden arteret	11	X	X	X	X	X	X	X	X	X	2	10 days during first year, 12 days 30
ai lei el	''	^	^	^	^	^	^	^	^	^	4	after 2 years,
						_	_	_	_			15 days after 5 years, 18 days after
X												10 years
aswell atawba	11	X	X	X	X	X	X		X	X	3	10 days during first year, 12 days 30
alaWDd	''	^	^	^	^	^	^		^	^	3	after 2 years,
					_						+ +	15 days after 5 years, 18 days after
												10 years,
NL -41	44							- V				21 days after 15 years
hatham	11	X	X	X	X	X	X	X	X	X	2	12 days during first year, 15 days after 3 years,

					,							
												18 days after 6 years, 21 days after 12 years,
		-	-				-					25 days after 18 years
Cherokee	11-12	X	X	х	X	X	X	X	X	Х	2-3	10 days during first year, 12 days 30
												after 2 years,
												15 days after 5 years, 18 days after
			 									10 years, 21 days after 15 years, 24 days
												after 20 years
Chowan	12	X	X	X	X	X	X	X	X	X	3	12 days during first year, 15 days 30
												after 5 years.
												18 days after 10 years, 21 days
	_	_	-	_	+	-	-	-	-		_	after 15 years, 24 days after 20 years
Clay	12	X	X	X	X	X	X	X	X	X	3	10 days during first year, 12 days 30
J. C. J.												after 2 years,
												15 days after 5 years, 18 days after
							-					10 years,
												21 days after 15 years, 24 days after 20 years
Cleveland	11	X	X	X	X	X	X	X	- X	X	2	10.5 days during first year, 12 days 30
												after 2 years, 15 days
												after 5 years, 18 days after 10
											_	years, 21 days after 15 years, 24 days after 20 years
Columbus	10	X	X	X	X	X	X	X	X	X	X	10 days during first year, 12 days 32
Joidinbus	10	^		^			^		^	^	^	after 2 years,
					1							15 days after 5 years, 18 days after
												10 years,
S	44	V	V	V	V	V	\ <u></u>	V		V		21 days after 15 years
Craven	11	X	X	X	X	X	X	X	X	X	2	10 days during first year, 12 days 30 after 2 years,
		-	+		+		-					15 days after 5 years, 18 days after
												10 years,
												20 days after 20 years
Cumberland	11	X	X	X	X	X	X	X	X	X	2	9.6 days during first year, 12.8.
				-	-	-		+	-			days after 2 years, 16 days after 5 years, 19 days after
												10 years,
					1		1	1				22.4 days after 15 years, 25.6 days
		<u></u>	ļ		ļ		\ <u></u>					after 20 years
Currituck	11	X	X	X	X	X	X	X	X	X	2	12 days during first year, 14 days 30
			-		-	-	-	-				after 2 years, 17 days after 5 years, 20 days after
	1	1	1	1	1	1	1	1	1	1	1	10 years,

													23 days after 15 years, 26 days after 20 years
Dare	12	Х	X	Х	X	Х	Х	X	Х	Х	3		12 days during first year, 15 days after 4 years,
	_	_	+		-		-			_	-	_	20 days after 14 years
Davidson	11-12	Х	X	Х	X	Х	X	X	Х	X	2-3		10 days during first year, 12 days after 3 years,
													15 days after 6 years, 18 days after 9 years
Davie	12.5	Х	Х	Х	X	Х	X	Х	Х	Х	3	0.5	10 days during first year, 12 days after 2 years,
													15 days after 5 years, 18 days after 10 years,
													21 days after 15 years, 24 days after 20 years
Duplin	11-12	Х	Х	Х	X	Х	X	X	X	X	2-3		10 days during first year 5 years, 30 15 days after 5 years
Durham	11	Х	X	Х	X	X	Х		Х	X	2	1	11.87 days during first year, 13.87 days after 2 years,
													16.87 days after 5 years, 19.87 days after 10 years,
													22.87 days after 15 years, 25.87 days after 20 years
Edgecombe	11	X	X	X	X	Х	X	X	X	X	2		7.5 days during first year, 13.5 30 days after 1 year,
													16.5 days after 5 years, 19.5 days after 10 years,
													22.5 days after 15 years; 25 days after 20 years
Forsyth	10.5	X	Х	X	X	Х	X		X	X	X	2.5	6 days during first year, 12 days 30 after 2 years,
													14 days after 5 years, 17 days after 8 years,
													20 days after 13 years; 23 days after 18 years
Franklin	12	X	X	Х	X	Х	Х	X	X	X	3		12 days during first year, 13.5 after 30 2 years,
													16.5 days after 5 years, 19.5 days after 10 years,
													22.5 days after 15 years, 25.5 days after 20 years
Gaston	11-12	X	X	Х	X	Х	Х	Х	Х	Х	2-3		12 days during first year, 14 after 2 30 years,
													17 days after 5 years, 20 days after 10 years,

												23 days after 15 years, 26 days
												after 20 years
Sates	13	X	X	Х	Х	Х	X	Х	X	Х	3	1 10 days during first year, 12 days 30 after 2 years,
												15 days after 5 years, 18 days after
		-	_					_				10 years,
		-										21 days after 15 years
Granville	12	X	Х	X	X	X	X	X	X	X	3	12 days during first year, 14 days 30 after 2 years,
												17 days after 5 years, 20 days after 10 years,
												23 days after 15 years, 26 days after 20 years
Greene	11	X	X	X	X	X	X	Х	X	Х	2	12 days during first year, 13.5 days after 2 years, 16.5 days after 5 years, 19.5 days after 10 years, 22.5 days after 15 years, 25.5 days
												after 20 years
Guilford	11	X	Х	Х	X	X	X	X	X	X	2	10 days during first year, 12 days no limit after 2 years.
												15 days after 5 years, 18 days after 10 years,
												20 days after 15 years, 23 days after 20 years
lalifax	11-12	Х	X	Х	Х	Х	Х	Х	Х	Х	2-3	12 days during first year, 14 days after 2 years,
												17 days after 5 years, 20 days after 10 years,
1	44.40	V			-\ <u>-</u>		-\ <u>-</u> -			- V	0.0	22 days after 15 years
larnett	11-12	X	X	X	X	X	X	X	X	X	2–3	10 days during first year, 12 days after 2 years, 15 days after 5 years, 18 days after
												10 years, 21 days after 15 years, 24 days
												after 20 years
Haywood	11-12	X	Х	X	X	Х	X	X	Х	X	2–3	10 days during first year, 12 days after 2 years, 15 days after 5
												years, 18 days aftere 15 years, 21 days after 15 years, 24 days after 20 years
Henderson	11	Х	Х	X	X	Х	X	X	X	X	2	10 days during first year, 12 days 30 after 2 years,
												15 days after 5 years, 18 days after 10 years,

												Od days offer 45 years Od days
												21 days after 15 years, 24 days after 20 years
lertford	9	X	Х	Х	Х	Х	X		X	X	X	11.5 days during first year, 14 days 32 after 2 years,
												17 days after 5 years, 20 days after
		_	-						_			10 years, 23 days after 15 years, 25.5 days
												after 20 years
loke	11	X	X	X	X	Х	X	Х	X	X	2	10 days during first year, 15 days 30 after 4 years,
												18 days after 15 years; 20 days after 20 years
lyde	11						-\-		-\-			6.157 days during first year, 7.38 30
edell	11	X	X	X	X	X	X	X	X	X	2	6.157 days during first year, 7.38 30 days after 2 years,
												9.25 days after 5 years, 11.077
	-		-				-	-				days after 10 years, 12.92 days after 15 years, 14.76
												days after 20 years
ackson												
ohnston	11-12	X	X	X	Х	X	X	X	X	X	2-3	12 days during first year,15 days 30 after 5 years,
												18 days after 10 years, 20 days after 15 years
lones	11-12	X	X	X	X	X	X	X	X	X	2-3	7.83 days during first year, 9.17 30 days after 2 years,
												11.17 days after 5 years, 13.17
			-		-	-	-	-	_			days after 10 years, 15.17 days after 15 years, 17.17
												days after 20 years
ee	11-12	Х	X	Х	X	X	X	X	X	X	2–3	15.75 days during first year, 18.75 30 days after 5 years.
												21.75 days after 10 years, 24.75 days after 15 years,
i	10		X									27.75 days after 20 years
enoir	12	Х	X	Х	X	X	X	X	X	Х	3	12 days during first year, 14 days 30 after 2 years, 17 days after 5 years, 20 days after
												10 years,
												23 days after 15 years, 26 days after 20 years
incoln	11	X	X	X	X	×	X	X	X	X	2	10 days during first year, 12 days after 2 years,
												15 days after 5 years, 17 days after 10 years,

					1							24 days often 45 years 24 days
												21 days after 15 years, 24 days after 20 years
IcDowell	12	X	X	X	X	X	X	X	X	X	3	10 days during first year, 12 days 30
CDOWell	12	^	^	^	^	^	^	^	^	^	3	after 2 years,
		-										15 days after 5 years, 18 days after
												10 years,
					-							21 days after 15 years, 24 days
												after 20 years
/lacon	11-12	X	X	X	X	X	X	X	X	X	2-3	10 days during first year, 12 days 30
												after 2 years,
												15 days after 5 years, 18 days after
												10 years,
												21 days after 15 years, 24 days
Madison	11	X	X	X	X	X	X	X	X	X	2	after 20 years 11.75 days during first year, 13.75 30
lauison	111	^	^	^	^	^	^	^	^	^	2	days after 2 years,
												16.75 days after 5 years, 19.75
												days after 10 years,
							+	-				22.75 days after 15 years, 25.75
												days after 20 years
/lartin	11	X	X	X	X	X	X	X	X	X	2	11.5 days during first year, 14 days 30
												after 2 years,
												17 days after 5 years, 20 days after
												10 years,
												23 days after 15 years, 25.5 days
1ecklenburg	10	X	X	X	X	X	X		X	X	2	after 20 years 10 days during first year, 12 days 30
leckleriburg	10	^	^	^	^	^	^		^	^	2	after 2 years,
					-			-				15 days after 5 years, 18 days after
												10 years,
			-				+	_		_		21 days after 15 years, 24 days
												after 20 years
/litchell	12	X	X	X	X	X	X	X	X	X	3	10 days during first year, 12 days 30
												after 2 years,
												15 days after 5 years, 18 days after
								_				10 years,
												21 days after 15 years, 24 days after 20 years
lontgomery		-	-	-	-		-					and 20 years
Moore	11-12	X	X	X	X	X	X	X	X	X	2–3	8 days during first year, 9 days 30
			1		1.		1		1	1	-	after 2 years,
							1					11 days after 5 years, 13 days after
												10 years,
												15 days after 15 years, 17 days
					1		1					after 20 years


ash	11-12	Χ	X	Х	X	Χ	X	Х	X	Χ	2-3	12 days during first year, 14 days 30
												after 2 years,
								-				17 days after 5 years, 20 days after
												10 years,
		1						<u> </u>	1			22 days after 15 years, 25 days
												after 20 years
lew Hanover	11-12	X	X	X	X	X	X	X	X	X	2-3	10 days during first year, 12 days 40
												after 2 years,
												15 days after 5 years, 18 days after
												10 years,
												20 days after 15 years, 24 days
I 4 4	40	V		V		V		V		V		after 20 years
lorthampton	12	X	X	X	X	X	X	X	X	X	3	11 days during first year, 13 days 30
												after 2 years, 16 days after 5 years, 19 days after
												10 days after 5 years, 19 days after
												22 days after 15 years, 26 days
												after 20 years
nslow	15	X	X	X	X	X	X	X	X	X	3 3	13.5 days during first year, 16.5 30
	.0		1	,	1	,	,	(<u></u>			days after 5 years,
		+						-	_	_		19.5 days after 10 years, 21 days
												after 15 years,
												22.5 days after 20 years
range	11	X	X	X	X	X	X		X	X	3	12 days during first year, 14.4 days 30
												after 2 years, 18 days after 5
												years, 21.6 days after 10 years,
												25.2 days after 15 years, 28.8 days
												after 20 years; 32.5 days after 25
		- L										years
amlico	11	X	X	X	X	X	X	X	X	X	2	10 days during first year, 12 days 30
												after 2 years, 15 days after 5 years, 18 days after
												10 years
												20 days after 20 years
asquotank	11	X	- X	X	X	X	X	X	X	X	2	10 days during first year, 11 days 30
acquotant	' '		1	^				^			-	after 2 years'
		-	_		-			-				12 days after 4 years, 14 days after
												6 years,
												16 days after 9 years, 18 days after
												12 years
Pender	12	Х	X	X	X	Х	X	X	X	Х	3	10 days during first year, 12 days 30
												after 2 years,
												15 days after 5 years, 18 days after
	1	i	1	1	1	1		1		1		10 years,

												21 days after 15 years, 24 days
										- V		after 20 years
Perquimans	varies	X	×	X	X	X	X	X	X	X	X 2	10 days during first year, 12 days 30
		-										after 2 years, 15 days after 5 years, 18 days after
												10 years,
						+						21 days after 15 years, 24 days
												after 20 years
Person	11	X	X	X	X	X	X	X	X	X	2	12 days during first year, 15 days 30
												after 5 years,
												18 days after 10 years, 20 days
				_		_			_			after 15 years, 21 days after 20 years
Pitt	11-12	X	X	X	X	X	X	X	X	X	2–3	11.63 days during first year, 13.5 30
, III	11-12	^	^	^	^	^	^	^	^	^	2-5	days after 2 years,
	-		_		-			-				16.5 days after 5 years, 19.5 days
												after 10 years,
												22.5 days after 15 years, 25.5 days
												after 20 years
Polk	11-12	X	X	X	X	X	X	X	X	X	2–3	12 days during first year, 15 days
		-										after 5 years, 18 days after 10 years, 20 days
												after 15 years
		-	-									22 days after 20 years, 25 days
												after 25 years
Randolph	11	X	X	X	X	X	X	X	X	X	2	12 days during first year, 15 days 30
												after 5 years,
												18 days after 10 years, 21 days
Richmond	13-Jan	X	X	X	X	X	X	X	X	X	2 1	after 20 years 12 days during first year, 14 days 30
Richinona	13-3411	^	^	^	^	^	^	^	^	^		after 2 years, 17 days after 5
												years, 19 days after 10 years, 23
												days after 15 years. 26 days after
												20 years
Robeson	11	X	X	X	X	X	X	X	X	X	2	12 days during first year, 15 days 30
					_							after 5 years,
												18 days after 10 years, 21 days
		-					-					after 15 years, 24 days after 20 years, 27 days
												after 25 years
Rockingham	11-12	X	X	X	X	X	X	X	X	X	2-3	12 days during first year, 14 days 30
												after 2 years,
						_						17 days after 5 years, 20 days after
		-										10 years,
												23 days after 15 years, 26 days after 20 years
												latter 20 years

	11.10												
Rowan	11-12	X	×	X	×	X	×	X	X	X	2–3		10 days during first year, 12 days after 2 years,
													15 days after 5 years, 18 days after
													10 years,
												1	21 days after 15 years
Rutherford	11-12	X	X	X	X	X	X	X	X	X	2-3		10 days during first year, 12 days 28
												-	after 2 years,
													15 days after 5 years, 18 days after 10 years,
		+			-	-	-	-		_		-	21 days after 15 years
Sampson												+	, ,
Scotland	14	X	X	X	X	X	X	X	X	X	2	3	10 days during first year, 12 days 30
													after 2 years,
													15 days after 5 years, 18 days after
													10 years 21 days after 15 years
Stanly	11	X	- x	X	X	X	X	X	X	X	2		10 days during first year, 12 days 30
Starily	' '	^	^	^	^	^	^	^	^	^	2		after 2 years,
												<u> </u>	15 days after 5 years, 18 days after
													10 years,
													21 days after 15 years
Stokes	11	X	X	X	X	X	X	X	X	X	2	1	10 days during first year, 12 days 24
													after 2 years, 15 days after 5 years, 18 days after 10 years, 21
													days after 15 years, 24 days after
													20 years
Surry	11	X	X	X	X	X	X	X	X	X	2		11.75 days during first year, 13.75 30
													days after 2 years,
													16.75 days after 5 years, 19.75 days after 10 years,
		-										+	22.75 days after 15 years, 25.75
													days after 20 years
Swain	11-12	X	X	X	X	X	X	X	X	X	2–3	 	11.75 days during first year, 13.75 30
													days after 2 years,
													16.75 days after 5 years, 19.75
		-		-		-	_	-				-	days after 10 years, 22.75 days after 15 years, 25.75
													days after 20 years
Transylvania	11-12	X	X	X	X	X	X	X	X	X	2–3		10 days during first year, 12 days 30
-													after 3 years,
													15 days after 5 years, 18 days after
													10 years,
													20 days after 15 years, 24 days
													after 20 years


	10	\ \ \ \ \ \ \ \ \ \ \ \ \ \ \ \ \ \ \		24						\ \ \ \ \ \ \ \ \ \ \ \ \ \ \ \ \ \ \			
Tyrrell	12	X	X	Х	X	X	X	X	X	X	3		6 days during first year, 12 days 30
												-	after 1 year, 15 days after 2 years, 17 days after
													5 years,
		-	+		_		-	_	_		-	+	20 days after 10 years, 23 days
													after 15 years
													23 days after 15 years, 26 days
													after 20 years
Union	11-12	X	X	X	X	X	X	X	X	X	2–3		12 days during first year, 14 days 30 after 2 years,
													17 days after 5 years, 20 days after
													10 years,
													23 days after 15 years, 26 days
\/anaa	11-12	X	X	×	X	X	X	X	X	X	2–3		after 20 years 12 days during first year, 14 days 30
Vance	111-12	^	^	^	^	^	^	^	^	^	2-3		after 2 years
		-	+	-	-		-					-	17 days after 5 years, 20 days after
													10 years,
													22 days after 15 years
Wake	11-12	Х	Х	Х	Х	Х	Х	Х	Х	Х	2–3		12 days during first year, 14 days 30 after 2 years,
													17 days after 5 years, 20 days after
													10 years,
													23 days after 15 years, 26 days
Warren	12-13	X	X	x	X	X	X	X	X	X	2–3	1	after 20 years 11 days during first year, 13 days 30
vvarieri	12-13	^	^	^	^	^	^	^	^	^	2-3	'	after 2 years,
								-				+	16 days after 5 years, 19 days after
													10 years,
													22 days after 15 years, 25 days
													after 20 years
Washington	12-13	X	X	X	X	X	X	X	X	X	2-3	1	10 days during first year, 12 days 30
						_	_			_		-	after 2 years,
													15 days after 5 years, 18 days after 10 years,
					-	+		-					21 days after 15 years, 24 days
													after 20 years,
			1				-		-			<u> </u>	27 days after 25 years
Watauga	11-12	X	X	X	X	X	X	X	X	X	X	2-3	12 days during first year, 15 days 30
													after 5 years,
													18 days after 10 years, 21 days
						_							after 15 years,
) A / -								-\					24 days after 20 years
Wayne	11	Х	X	X	X	X	×	X	X	X	2		12 days during first year, 14 days 30
													after 5 years

												17 days after 10 years, 20 days
												after 15 years
			†		-							23 days after 20 years, 26 days
												after 25 years
Wilkes	11-12	X	Х	X	X	Х	X	X	X	Х	2–3	10 days during first year, 12 days 30 after 2 years,
												15 days after 5 years, 18 days after
			-									10 years,
												21 days after 15 years, 24 days after 20 years
Wilson	11-12	X	X	X	X	X	- x	X	X	X	2–3	12 days during first year, 14.25 30
												days after 2 years,
												16.5 days after 5 years, 19.5 days
			 									after 10 years, 22.5 days after 15 years, 25.5 days
												after 20 years
Yadkin	11-12	X	X	X	X	X	X	X	X	X	2-3	4 days during first year, 12 days 30
												after 1 year,
												15 days after 5 years, 18 days after
												10 years,
												21 days after 15 years, 24 days
												after 20 years
Yancey	12	X	Х	X	X	X	X	X	X	X	2	1 10 days during first year, 12 days 30 after 2 years,
												15 days after 5 years, 18 days after 10 years,
			1									21 days after 15 years, 24 days
			ļ									after 20 years
			+									
1. Equal to two y	ears accru	al amount	+					-				
2. Number varies			+									
	- 1		1	-		-	-		- 1	1	1	1



Haywood	yes	yes	yes	yes	12	no limit	yes	yes	no	no
Henderson	yes	yes	yes	yes	12	no limit	yes	yes	yes	no
Hertford	no	no	no	no	no data	no limit	yes	no	yes	yes
Hoke	yes	yes	yes	yes	12	no limit	yes	yes	yes	yes
Hyde										
Iredell	no	no	no	no	12	no limit	yes	no	no	no
Jackson										
Johnston	yes	yes	yes	yes	12	no limit	yes	yes	yes	no
Jones	yes	yes	yes	yes	12	no limit	yes	yes	yes	no
Lee	yes	yes	yes	no	12	no limit	yes	yes	yes	no
Lenoir	no	no	no	no	12	no limit	yes	yes	yes	no
Lincoln	yes	yes	yes	yes	12	no limit	yes	yes	yes	yes
McDowell	yes	yes	yes	yes	12	no limit	yes	no	yes	no
Macon	yes	yes	yes	yes	12	no limit	yes	yes	yes	no
Madison	yes	yes	yes	no	12	no data	yes	yes	yes	yes
Martin	yes	yes	yes	yes	12	no limit	yes	no	yes	yes
Mecklenburg	no	yes	yes	no	12	no data	yes	yes	yes	no
Mitchell	yes	yes	yes	yes	12	no data	yes	no	yes	no
Montgomery										
Moore	yes	yes	yes	no	12	no data	yes	yes	yes	no
Nash	yes	yes	yes	ves 1	no data	no limit	yes	yes	yes	no
New Hanover	yes	yes	yes	no	12	no limit	yes	yes	yes	no
Northampton	yes	yes	yes	yes	8	no limit	yes	yes	yes	no
Onslow	yes	yes	yes	no	12	no limit	yes	yes	yes	no
Orange	yes	yes	yes	no	12	no limit	yes	yes	yes	no
Pamlico	yes	yes	yes	no	12	no data	yes	yes	yes	yes
Pasquotank	yes	yes	yes	no	12	no limit	yes	no	yes	no
Pender	yes	yes	yes	yes	12	no limit	yes	yes	yes	no
Perquimans	yes	yes	yes	no	12	no limit	yes	no	yes	no
Person	no	no	no	no	12	no limit	yes	yes	yes	no
Pitt	yes	yes	yes	no	12	no limit	yes	yes	yes	no
Polk	yes	yes	yes	no	12	no limit	no data	no	yes	yes
Randolph	yes	yes	yes	no	12	no limit	yes	yes	yes	no
Richmond	no	no	no	no	12	no limit	yes	yes	yes	no
Robeson	no	no	no	no	12	no limit	yes	yes	yes	no
Rockingham	yes	yes	yes	no	12	no limit	yes	yes	yes	no
Rowan	yes	yes	yes	no	12	no limit	yes	yes	yes	no
Rutherford	yes	yes	no	no	12	no limit	yes	no	yes	no
Sampson										
Scotland	no	no	no	no	12	no limit	yes	yes	yes	no
Stanly	no	no	no	no	12	no data	yes	yes	yes	no
Stokes	no	yes	yes	no	12	no limit	yes	yes	yes	no
Surry	yes	yes	no	no	12	no limit	yes	yes	yes	no

Swain	no	no	no	no	12	no limit	ves	ves	ves	no	
Transylvania	yes	yes	yes	no	12	no limit	yes	yes	yes	no	
Tyrrell	no	no	no	no	12	no limit	yes	no	yes	no	
Jnion	yes	yes	yes	no	12	no limit	yes	yes	yes	yes	
Vance	yes	yes	yes	no	12	no limit	yes	no	no	no	
Wake	yes	yes	yes	yes	12	no limit	yes	no	yes	no	
Warren	yes	yes	yes	no	12	no limit	yes	yes	yes	no	
Washington	yes	yes	no	no	12	no limit	yes	no	yes	no	
Natauga	yes	yes	yes	yes	12	no limit	yes	no	yes	no	
Nayne	yes	yes	no	no	12	no limit	yes	yes	yes	yes	
Vilkes	yes	yes	yes	yes	no data	no limit	yes	yes	yes	no	
Wilson	no	no	no	no	12	no limit	yes	yes	yes	no	
Y adkin	yes	yes	yes	yes	12	no limit	yes	yes	yes	no	
rancey	yes	yes	yes	no	12	no limit	yes	no	no	no	
I . Health Insura	nce if work	 ∢30 hours c	or more sch	edule							



										4.0% after 25 years
Chowan	55.5¢	36	36		no data	127	yes	cash	11	none
Clay	50.5¢	30	30		195	195	yes	cash		none
Cleveland	50.0¢	35.15	37.50		790	764	no	n/a		1.5% after 10 years; 2.25% after 15 years;
										3.25% after 20 years; 4.5% after 25 years
Columbus	no data	no data	no data	no	no data	no data	yes	cash		1.00% after 5 years; 1.5% after 10 years;
				T						2.25% after 15 years; 3.25% after 20 years
				T						4.50 after 25 years
Craven	IRS	actual cost	actual cost	1	no data	no data	yes	cash		none
Cumberland	IRS	46	46-71	\vdash	2599	2351	no	n/a	+	0.75% after 3 years; 1.0% after 5 years;
		54 with rece	54 with rece	eipts	 3				+	1.25% after 7 years; 1.5% after 10 years;
				Ė					+	2.25% after 15 years; 3.25% after 20 years; 4.5%
										after 25 years
Currituck	50.0¢	39	46	+-	357	349	yes	cash	+-	4.0% after 5 years; 6.0% after 8 years;
				T			-			8.0% after 11 years; 10.0% after 14 years;
				1					+	12.0% after 17 years
Dare	IRS	no data	no data	1	746	723	yes	cash	6	1.0% after 4 years; 2.0% after 9 years;
				1					+	3.0% after 14 years
Davidson	no data	40	40	1	1636	1113	yes	cash	_	\$35 per year after 3 years; \$50 per year after 10
										years; \$75 after 20 years
Davie	45.0¢	actual cost	actual cost	\vdash	296	289	ves	cash	+	\$50 after first year, \$30 additional per year after first
	,									year
Duplin	50.0¢	varies	varies		no data	504	yes	both		1.5% after 10 years; 2.25% after 15 years; 3.25%
										after 20 years; 4.50% after 25 years
Durham	51.0¢	51	51		1905	1813	yes	both		\$400 after 5 years; \$500 after 10 years;
										\$600 after 15 years; \$700 after 20 years;
										\$800 after 25 years
Edgecombe	50.5¢	actual cost	actual cost		no data	no data	yes	both	16	2.5% after 5 years; 4.0% after 10 years;
				Т						5.0% after 15 years; 6.0% after 20 years;
				Т						6.5% after 25 years
Forsyth	55.5¢	35	45		2384	2115	yes	time off		\$449 after 7 years, increases \$40 per year to
										maximum of \$1320
Franklin	IRS	30	68		457	439	yes	both		\$300 after 3 years; \$400 after 8 years;
										\$500 after 12 years; \$600 after 17 years;
										\$700 after 21 years; \$800 after 26 years;
										\$900 after 30 years; \$1,000 after 34 years;
										\$1,100 after 38 years; \$1,200 after 41 years
Gaston	55.5¢	48	48		1524	1425	yes	no data		1.5% after 8 years; 2.5% after 11 years; 3.5% after 14 years; 4.5% after 17 years; 5.0% after 20 years

Gates	IRS	34	34	87	87	yes	time off	none
Graham								
Granville	38.0¢	actual cost	actual cost	266	263	yes	cash	none
Greene	IRS	no data	no data	202	193	yes	time off	none
Guilford	55.5¢	actual cost	actual cost	2578	2339	yes	time off	\$500 after 5 years, then an additional
								\$100 per year. Maximum of \$3,000
Halifax	IRS	29	39	544	525	yes	cash	2.0% after 5 years; 3.0% after 10 years
Harnett	IRS	no data	no data	980	892	yes	no data	1.0% after 5 years; 1.5% after 10 years;
								2.25% after 15 years; 3.25% after 20 years;
								4.50% after 25 years
Haywood	no data	no data	no data	506	504	no	n/a	2.00% after 5 years; 2.50% after 10 years; 3.00% after 15 years; 3.50% after 20 Years; 4.00% after 30 years
Henderson	no data	actual cost	actual cost	730	700	yes	cash	none
Hertford	48.0¢	41	46	196	192	no	n/a	\$100 after 4 years; \$400 after 5 years; \$600 after 10 years; \$800 after 15 years; \$1,000 after 20 years
Hoke	no data	25	25	384	375	yes	time off	none
Hyde								
Iredell	51.0¢	46	46	no data	no data	no	n/a	none
Jackson								
Johnston	55.5¢	actual cost	actual cost	unknown	908	yes	both	\$300 after 5 years; \$450 after 10 years; \$600 after 15 years; \$750 after 20 years
Jones	48.0¢	no data	no data	113	113	no	n/a	none
Lee	51.0¢	46	46	341	338	yes	cash	2.0% after 5 years; 3.0% after 10 years;
								4.0% after 15 years; 5.0% after 20 years;
								6.0% after 25 years
Lenoir	no data	no data	no data	no data	no data	yes	no data	1.0% after 5 years; 1.5% after 10 years;
								2.0% after 15 years; 2.5% after 20 years;
								3.0% after 25 years
Lincoln	55.5¢	35	35	670	no data	yes	cash	none
McDowell	no data	25	25	435	435	no	n/a	1.5% after 10 years; 2.25% after 15 years;
								3.25% after 20 years; 4.25% after 25 years
Macon	IRS	34	34	no data	no data	no	n/a	1.50% after 10 years; 2.25% after 15 years;
								3.25% after 20 years; 4.50% after 25 years
Madison	45.0¢	30.50	30.50	259	251	yes	both 1	o none
Martin	no data	no data	no data	221	221	yes	no data	\$300 after 5 years; \$400 after 10 years;
						-		\$500 after 15 years; \$600 after 20 years;
			1					\$700 after 25 years; \$800 after 30 years

Mecklenburg	no data	no data	no data	4589	4293	no data	no data		25.0% of bi-wkly after 10 years; 50.0% of bi-wkly
									after 15 years;
									75.0% of bi-wkly after 20 years; 100.0% of bi-wkly
									after 25 years
									Program being phased out 07/2004.
Mitchell	40.5¢	no data	no data	no data	no data	no data	no data		1.0% after 10 years; 1.5% after 15 years;
									2.0% after 20 years; 2.25% after 25 years;
Montgomery									
Moore	IRS	28	28	627	595	yes	cash	9	no data
Nash	58.0¢	no data	no data	643	599	yes	cash	15	2.5% after 5 years; 4.0% after 10 years;
									5.0% after 15 years; 6.0% after 20 years;
									6.5% after 25 years
New Hanover	IRS	33	33	1570	1447	yes	cash		none
Northampton	no data	no data	no data	287	283	yes	cash		1.5% after 5 years; 2.5% after 10 years
									2.75% after 15 years; 3.0% after 20 years
									3.5% after 25 years
Onslow	55.5¢	varies	varies	1237	1196	yes	cash	13	none
Orange	55.5¢	no data	no data	872	826	yes	cash	5	1.5% after 10 years; 2.25% after 15 years;
									3.25% after 20 years; 4.5% after 25 years
Pamlico	50.0¢	46	46	152	150	yes	cash		1.5% after 5 years; 2.25% after 15 years;
									3.25% after 20 years; 4.5% after 25 years;
Pasquotank	51.0¢	30.5	31.5	no data	no data	yes	cash		\$500 after 10 years; \$750 after 15 years;
									\$1,000 after 20 years; \$1,500 after 25 years
									\$2,000 after 30 years
Pender	IRS	30	30	369	355	yes	time off		1.0% after 5 years; 1.5% after 10 years;
									2.25% after 15 years; 3.25% after 20 years;
									4.5% after 25 years
Perquimans	50.5¢	actual cost	actual cost	121	121	yes	cash		none
Person	55.5¢	36	36	396	373	yes	no data		1.0% after 5 years; 2.0% after 10 years;
									3.25% after 15 years; 4.50% after 20 years;
									5.75% after 25 years
Pitt	no data	no data	no data	900	no data	yes	no data		1.5% after 10 years; 2.25% after 15 years;
									3.25% after 20 years; 4.5% after 25 years
Polk	no data	38	38	205	205	yes	both	4	none
Randolph	IRS	25	25	758	758	yes	cash	12	none
Richmond	55.5¢	30	30	no data	no data	yes	cash		\$100 after 5 years; \$250 after 10 years; \$350 after
									15 years; \$500 after 20 years
Robeson	45.0¢	33	33	1047	1013	yes	time off		none
Rockingham	55.0¢	32	32	672	646	no data	no data		1.5% after 6 years; 2.0% after 8 years;
									2.5% after 10 years; 3.0% after 12 years;

								3.5% after 14 years; 4.0% after 16 years;
				_				4.5% after 18 years; 5.0% after 20 years
Rowan	55.5¢	36	36	739	724	yes	time off	none
Rutherford	55.5¢	no data	no data	406	no data	ves	no data	0.5% after 5 years; 0.75% after 10 years;
Rutheriora	55.5¢	no data	no data	400	no data	yes	no data	1.125% after 15 years; 1.25% after 20
								years
Sampson								
Scotland	40.0¢		IRS guidelines		no data	yes	cash	2 none
Stanly	IRS	26	26	440	411	yes	both	1.5% after 5 years; 2.25% after 10 years;
								3.25% after 15 years; 4.5% after 20 years
Stokes	41.0¢	30.50	30.50	285	278	yes	cash	7 1.00% for each year, additional 1.00% for 4,6,8
								years and additional 2.0% for 10,15,20, 25 years
Surry	55.5¢	IRS guidelin	IRS guidelines	no data	851	yes	both	14 1.5% after 10 years; 2.25% after 15 years;
								3.25% after 20 years; 4.5% after 25 years
Swain	25.0¢	no data	no data	217	217	yes	cash	1.5% after 10 years; 2.25% after 15 years;
								3.25% after 20 years; 4.5% after 25 years
Transylvania	45.0¢	40	40	309	303	no	n/a	2.0% after 5 years; 3.0% after 11 years;
								4.0% after 16 years; 5.0% after 21 years;
								maximum of \$1,250.
Tyrrell	55.5¢	no data	no data	82	82	no	n/a	1.5% after 10 years; 2.25% after 15 years;
								3.25% after 20 years; 4.5% after 25 years;
Union	55.5¢	no data	no data	959	913	yes	cash	none
Vance	50.0¢	actual cost		340	313	yes	cash	\$50 after 1 year; \$100 after 2 years; \$200 after 6 years; \$300 after 10 years; \$400 after 15 years; \$500 after 20 years; \$750 after 25 years; \$1,000 after 31 years
Wake	IRS	IRS quidelin	IRS guidelines	3857	3582	no	n/a	1.50% after 10 years; 2.25% after 15 years;
		ii to gaidoiii	in to gardonne					3.25% after 20 years; 4.5% after 25 years.
								Program being phased out. Employees
								hired after 6/16/1995 not eligible.
Warren	51.0¢	30	40	300	290	VOS	both	none
Washington	50.0¢	32	32	no data	290	yes	no data	1.0% after 5 years; 1.5% after 10 years;
• • • • • • • • • • • • • • • • • • •	30.0¢	32	JZ	- IIU uala	200	yes	TIO data	2.0% after 15 years; 2.5% after 20 years;
			-					3.0% after 25 years
Motougo	50.0¢	34	34	no data	no data		no doto	1.0% after 5 years; 1.5% after 10 years; 2.0% after
Watauga	50.0¢	34	34	no data	no data	yes	no data	15 years; 2.5% after 20 years; 3.0% after 25 years
Wayne	IRS	35	35	700	685	no data	no data	1.0% after 5 years; 1.5% after 10 years;
								2.0% after 15 years; 2.5% after 20 years;
								3.0% after 25 years

14 CH	140.07					0.11		,		0000 (1 4 0000 (1 5
Wilkes	40.0¢	30	30	ـــ	no data	611	no	n/a	↓_	\$300 after 1 year, \$600 after 5 years,
				<u> </u>						\$800 after 10 years, \$1,200 after 15 years,
				<u> </u>						\$1,500 after 20 years
Wilson	IRS	no data	no data	no	no data	no data	yes	cash		2.5% after 5 years; 3.0% after 10 years;
				_						3.5% after 15 years; 4.0% after 20 years
Yadkin	IRS	GSA rates	GSA rates		278	271	no	n/a		0.50% after 10 years; 0.75% after 15 years;
										1.0% after 20 years; 1.25% after 25 years
									T	1.5% after 30 years
Yancey	51.0¢	35.15	35.15	T	202	202	yes	cash	3	2.25% after 15 years; 3.25% after 20 years
-				†					T	4.5% after 25 years
				T						
1	Accrue 4 ho	ours of comp	times per 7	day	s on-call					
2	DSS and Ar	nimal Contro	l \$200/week	T						
3	\$12/day									
4	DSS pager	\$200/month	, Sheriff Inve	stig	ator/911 D	irector 1 hour/	day on call s	status		
5	Minimum of	f 2 hours pai	d	Τ					T	
6	\$300 per we	eek.								
7	Some DSS	, Social Worl	kers and Hor	ne l	Health Nur	ses receive				
8	Social Serv	ices are paid	d, others rece	eive	time off					
9			y Fr-Su, \$30/							
10	911 - \$1.00	/hr, Animal C	Control - \$15.	00/0	day					
11	\$70/week									
12						\$50/wk, overtir	ne + 2 hours	s if called		
13			nd \$30 per h	ome	e visit					
14		epartment ar								
15			y Fr-Su, \$40/		day					
16	Eight hours	of time off/p	ay per week							



Haywood	40	no	n/a	n/a	time off	no	
Henderson	37.5	no	n/a	n/a	cash	no	
Hertford	37.5	no	n/a	n/a	time off	no	
Hoke	40	yes	time off	straight time	time off	no	
Hyde		700		- Journal of the state of the s			
Iredell	40	no	n/a	n/a	time off	no	
Jackson							
Johnston	40	yes	time off	straight time	both	yes	
Jones	40	ves	time off	straight time	time off	no	
Lee	40	no	n/a	n/a	time off	no	
Lenoir	37.5	yes	time off	straight time	cash	no	
Lincoln	40	no	n/a	n/a	cash	no	
McDowell	40	yes	time off	straight time	cash	no	
Macon	40	no	n/a	n/a	both	no	
Madison	40	no	n/a	n/a	cash	yes	
Martin	40	yes	time off	straight time	time off	no	
Mecklenburg	40	no	n/a	n/a	cash	no	
Mitchell	40	no data	no data	no data	no data	no data	
Montgomery							
Moore	40	no	n/a	n/a	both	no	
Nash	40	no	n/a	n/a	both	no	
New Hanover	40	no	n/a	n/a	cash	yes	
Northampton	37.5	no	n/a	n/a	time off	no	
Onslow	40	yes	time off	straight time	both	yes	
Orange	40	no	n/a	n/a	time off	no	
Pamlico	40	no	n/a	n/a	time off	no	
Pasquotank	40	no	n/a	n/a	time off	no	
Pender	40	yes	time off	straight time	time off	no	
Perquimans	40	no	n/a	n/a	time off	no	
Person	37.5	no	n/a	n/a	both	yes	
Pitt	40	no	n/a	n/a	cash	no	
Polk	37.5 - 40	yes	time off	straight-time	time off	no	
Randolph	40	no	n/a	n/a	time off	no	
Richmond	40	no	n/a	n/a	both	yes	
Robeson	40	no	n/a	n/a	time off	no	
Rockingham	40	no	n/a	n/a	time off	no	
Rowan	40	yes	time off	straight time	time off	no	
Rutherford	37.5	no	n/a	n/a	time off	no	
Sampson							
Scotland	40	yes	time off	straight time	both	no	
Stanly	37.5	no	n/a	n/a	cash	no	
Stokes	37.5	no	n/a	n/a	time off	no	
Surry	40	yes	time off	straight time	both 1,4	no	

Swain	40	ves	time off	straight time	time off	no	
Transylvania	37.5	no	n/a	n/a	both	ves	
Tyrrell	varies	no	n/a	n/a	time off	no	
Union	40	no	n/a	n/a	both	yes	
Vance	37.5	no	n/a	n/a	time off	no	
Wake	40	no	n/a	n/a	cash	no	
Warren	37.5	yes	time off	straight time	time off	no	
Washington	37.5-40	no	n/a	n/a	both	yes	
Watauga	40	yes	time off	straight time	time off	no	
Wayne	40	no	n/a	n/a	time off	no	
Wilkes	37.5	no	n/a	n/a	time off	no	
Wilson	40	yes	time off	straight time	cash	no	
Yadkin	40	no	n/a	n/a	time off	no	
Yancey	37.5	yes	time off	straight time	time off	no	
 Normally tim 							
Depends on							
	sed within 3 pay period						
EMS and C-	Comm paid accoring t	o IRS co-efficient so	ale; TPT paid at time	e and one-half			



Caldwell	no	1.000	n/a	3.000	530.00	30.00	500.00	0%	no	lno
Camden		1,000	11/4	0,000	000.00	00.00	300.00	0 70		110
Carteret	no	1,000	\$0	2,000	538.00	0.00	538.00	0%	100% county paid after 20 years service, age 50	no
Caswell										
Catawba	yes	1,200	all	4,000	396.00	0.00	396.00	0%	100% after 30 years service and age 55	no
Chatham	no	150	\$15	2,000	621.00	0.00	621.00	0%	100% county paid after 30 years of service; 75% paid after 25 years; 50% after 20 years	
Cherokee	no	500	\$25	3,000	659.00	0.00	659.00	0%	100% county paid after 30 years of service	no
Chowan	no	no data	\$35	no data	448.00	0.00	448.00	0%	100% county paid if retired in NCLGERS and 20 years service with county	no
Clay	no	1,500	no data	5,000	638.59	50.00	588.59	0%	100% county paid after 10 years of service/age 60	no
Cleveland	yes	1,500	no data	3,500	445.00	0.00	445.00	0%	100% county paid after 20 years of continuous	no
Columbus	no	1,500	\$30	no data	537.32	0.00	537.32	0%	service with the county 100% county paid after 20 years service	100% county paid after 20 years service
Craven	no	400	20%	1,500	435.00	0.00	435.00	0%	Sliding scale based on service after 20 years of service, eligible to remain on plan after 15 years with Craven County	no
Cumberland	no	1,000	\$30	3,000	511.00	21.00	532.00	0%	100% County paid after 25 years service	100% County paid after 25 years service
Currituck	no	1,500	\$20	5,500	511.00	0.00	511.00	0%	50% county paid after 10 years, 75% after 15 years, 100% after 20 years	50% county paid after 10 years, 75% after 15 years, 100% after 20 years
Dare	no	1,000	\$25	1,000	570.00	0.00	570.00	0%	90% county paid with 20 years service, 95% paid with 25 years and 100% paid with 30 years service	25 years and 100% paid with 30 years service
Davidson	yes	1,000	no data	3,000	420.00	76.00	420.00	79%	1/3 county paid after 20 years, 2/3 after 25 years, 100% after 30 years, all age 55	1/3 county paid after 20 years, 2/3 after 25 years, 100% after 30 years, all age 56

Davie	no	1,000	\$20	2,000	592.22	0.00	592.22	0%	50% county paid after 20 years and age 60; 75% paid after 25 years any age and 100% paid after 30 years of service at any age	years and age 60; 75% paid after 25 years any age and 100% paid after 30 years of service at any age
Duplin	yes	2,000	\$30	4,000	557.92	0.00	557.92	0%	50% county paid if hired before 8/18/2008 and with 10 years service; 50% county paid if hired before 8/18/2008 and with 25 years service	50% county paid if hired before 8/18/2008 and with 10 years service; 50% county paid if hired before 8/18/2008 and with 25 years service
Durham	yes	500	\$20	2,500	490.00	0.00	490.00	0%	100% county paid after 20 years if hired before 7/1/06; after 30 years if hired on or after 7/1/06	100% county paid after 20 years if hired before 7/1/06; after 30 years if hired on or after 7/1/06 for medicare supplement
Edgecombe	no	1,250	\$30	75,000	583.00	0.00	583.00	0%	100% county paid after 30 years	no
Forsyth	no	750	\$20	no data	643.82	64.08 ¹	579.74	75%	no	County pays same as for active employees for medicare eligible
Franklin	yes	500	\$20	1,500	637.00	50.00	587.00	0%	100% county paid after 20 years/age 55 or after 30 years regardless of age	Retirees may have coverage, county pays for basic medicare plan, retiree pays for upgrade. Retire payment varies with age/service
Gaston	yes	1,500	\$25	3,000	410.00	0.00	410.00	80%	no	no
Gates	yes	750	\$15	2,500	564.00	0.00	564.00	0%	100% county paid after 25 years continuous service	100% county paid after 25 years continuous service
Graham										
Granville	no	750	\$20	2,000	474.00	24.00	450.00	0%	95% county paid after 22 years/age 62 or 25 years/age 55 or 30 years regardless of age	100% medicare supplement with 22 years service
Greene	no	1,750	\$25	3,000	642.00	0.00	642.00	0%	service	none
Guilford	yes	200	\$20	2,000	635.00	35.00	600.00	34%	75% after 25 years, 100% after 30 years regardless of age, 20 years with Guilford	75% after 25 years, 100% after 20 years, 15 years with Guilford
Halifax	no	2,000	\$30	2,000	430.00	0.00	430.00	0%	100% paid with 30 years service at employee only coverage level	none

Harnett	no	1,500	\$35	4,500	497.00	0.00	497.00	0%	50% county paid after 15 years, 75% after 20 years, 85% after 25 years, 100% after 30 years regardless of age	County remiburses \$200 for Medicare supplement
Haywood	yes	1,000	\$25	3,000	770.00	0.00	770.00	0%	County pays 67% to 100% based on sliding scale of service and age between 15 and 30 years of service and less than or greater than age 60	County pays 100% for 30 yyears service, 67% for 20 years and 50% for 5 years toward a medicare supplement
Henderson	no	500	\$15	2,500	761.00	60.00	701.00	0%	50% county paid after service/age total of 70, 75% after total of 75, 80% after total of 80	no
Hertford	no	1,500	\$15	no data	565.46	0.00	565.46	0%	100% county paid for retirees with 30 years service with Hertford Coiunty. Several grandfathered programs for thoise hired before 8/6/2007	100% county paid medicare supplement for retirees with 30 years service with Hertford Coiunty. Several grandfathered programs for thoise hired before 8/6/2008
Hoke	no	1,000	\$35	5,000	499.00	0.00	499.00	0%	25% county paid after 12 years; 50% after 15 years; 75% after 25 years, 100% after 30 years at any age	no
Hyde										
Iredell	yes	1,500	\$40	no data	562.00	0.00	562.00	0%	25% county paid after 15 years/age 55; 50% paid after 20 years/age 55; age 50, 75% after 25 years/age 55, 100% after 30 years/any age. All if hired from 7/1/06	no
Jackson										
Johnston	yes	750	\$20	3,750	525.00	0.00	525.00	no data	none for employees hired on or after 01/01/2011. Grandfatehred programs for earlier hires.	none for employees hired on or after 01/01/2011. Grandfatehred programs for earlier hires.
Jones	no	2,000	\$25	3,000	541.65	135.41	406.24	0%	no	no
Lee	yes	1,000	\$20	3,000	479.94	54.63	425.31	0%	100% county paid after 20 years service and age 55	100% county paid supplement
Lenoir	no	700	\$30	4,200	553.75	20	533.75	0%	100% county paid after 25 years/age 60 or after 30 years/any age.	no

Lincoln	yes	1,500	\$35	2,000	610.00	54.00	556.00	0%	100% county paid after 20 years	100% county paid after 25 years
McDowell	no	1,000	\$20	50,000	self fund	ed 0.00	all	0	25% county paid after 15 years, 50% paid after 20 years, 75% paid after 25 years, 100% paid after 30 years.	no
Macon	no	500	\$25	1,500	500.00	0.00	500.00	73%	100% county paid after 15 years	100% county paid after 25 years
Madison	no	300	10%	1,500	576.00	33.00	543.00	0	no	no
Martin	no	750	\$25	775	565.84	0.00	565.84	0	100% county paid after 25 years/age 60 or after 20 years/age 50 or after 30 years at any age. Last 10-20 years must be with the County	50% county paid with 15 years all with Martin or 20 years, 10 with Martin plus a Medicare supplement is provided
Mecklenburg	yes	200	\$15	1,000	685.00	102.00	583.00	no data	50% county paid after 10 years,	50% county paid after 10 years, 100% paid
Mitchell	yes	150	\$20	no data	377.00	0.00	377.00	0	after 20 years of service 75% county paid after 20 years, 87.50% after 25 years, 100% after 30 years of service	after 20 years of service 75% county paid after 20 years, 87.50% after 25 years, 100% after 30 years of service
Montgomery										
Moore	no	500	\$20	2,500	659.00	0.00	659.00	0%	25% county paid after 15 years, 50% paid after 20 years, 100% paid after 30 years	25% county paid after 15 years, 50% paid after 20 years, 100% paid after 30 years
Nash	yes	500	\$20	2,000	516.00	0.00	516.00	0%	50% county paid after 10 years, 75% paid after 15 years, 100% paid after 20 years (pre-07/2007 employees)	50% county paid after 10 years, 75% paid after 15 years, 100% paid after 20 years (Medicare only) Above is for pre-2001 retirees
New Hanover	yes	1,000	\$30	200,000	643.00	65.00	578.00	44%	25% county paid after 15 years, 50% paid after 20 years, 75% after 25 years, 91% paid after 30 years	25% county paid after 15 years, 50% paid after 20 years, 75% after 25 years, 91% paid after 30 years. Medicare primary.
Northampton	no	500	\$15	2500	640.00	64.00	577.00	0	20 years/age 60	no
Onslow	yes	1,750	\$40	4,750	475.00	0.00	475.00	0	100% county paid after 10 years; must be hired prior to 07/01/2009	no

Orange	yes	250	\$15	0	531.00	0.00	531.00	1%	100% county paid after 10 years	100% county paid after 10
										years, 50% after 5 years
<u> </u>		500			507.00	0.00	507.00	00/		service
Pamlico	no	500	no data	no data	537.00	0.00	537.00	0%	no 4000/	no
Pasquotank	no	0	\$5	6,000	546.00	0.00	546.00	0%	100% county paid after 25 years	100% county paid after 25
Dondor		500	\$20	3,000	604.00	0.00	604.00	0%	1000/ sounty noid ofter 20 years	years 100% county paid after 20
Pender	no	500	\$20	3,000	604.00	0.00	604.00	0%	100% county paid after 30 years, 100% county paid after 25 years/	years Medicare supplement
										1-
Damenima			Ф О <i>Г</i>	0.000	F40.00	0.00	F40.00	00/	age 55 100% County paid after 20 years	only
Perquimans	no	none	\$35	6,000	546.00	0.00	546.00	0%	1 1	no
Doroon		500	\$25	2,500	406.00	0.00	406.00	00/	service	
Person	no	500	\$ ∠5	2,500	406.00	0.00	406.00	0%	50% county paid after 20 years,	no
									75% paid after 25 years; 100% paid	
D:11		500 - 400/	000	0.500	000.00	40.00		00/	after 30 years.	
Pitt	no	500 + 10%	\$20	2,500	636.00	40.00	596.00	0%	100% county paid after 20	no
									years/age 60 or 100% after 30	
									years	
Polk	no	500	\$25	2,500	527.00	0.00	527.00	0%	no	no
Randolph	no	1,500	\$25	2,000	516.00	0.00	516.00	0%	50% county paid after 20 years,	no
									75% after 25 years, 100% after 30	
									years	
Richmond	no	1,000	\$40	3,000	630.00	0.00	630.00	0%	100% county paid after 30 years	no
									service	
Robeson	yes	1,250	\$25	125,000	650.00	0.00	650.00	0%	100% county paid after 20 years	100% county paid medicare
									and age 50 or 30 years of service at	supplement after 30 years
									any age	
Rockingham	no	1,000	n/a	2,500	440.00	0.00	440.00	0%	50% county paid after 20 years	100% county paid after 30
									service; 75% paid after 25 years	years if hired before
									and 100% paid after 30 years of	8/16/07. No contribution
									service. Various grandfather dates	after that date
Rowan	no	1,000	\$30	2,500	670.00	0.00	670.00	0%	100% county paid after 20 years	no
									with the county and age 55	
Rutherford	no	750	\$25	no data	491.00	0.00	491.00	0%	100% county paid after 20 years; 5	100% county paid after 20
									years if hired before 10/2006	years; 5 years if hired before
										10/2006
Sampson								1.00		
Scotland	no	0	\$35	5,000	551.50	0.00	551.50	0%	100% county paid after 15 years if	100% county paid after 15
									hired before 7/1/04	years if hired before 7/1/04
Stanly	no	500	\$20	3,000	333.00	0.00	333.00	0%	no	no
Stokes	no	1,500	\$40	2,500	374.00	0.00	374.00	0%	100% county paid after 25 years	no
					1				service	

Surry	yes	500	\$25	2,500	696.00	196.00	500.00	0%	50% county paid after 20 years/age 55, 50% paid after 30 years regardless of age, no coverage if hired after 06/16/08	Employee may take supplement at own cost
Swain	yes	500	\$25	3,000	520.00	120.00	400.00	0%	100% of employer share paid after 30 years, or 25 years/age 55, or 10 years/age 62	no
Transylvania	no	750	\$25	2,000	481.00	0.00	481.00		60% county paid after 5 years/age 60, 80% after 20 years/age 55, 100% after 30 years all service must be with the county	no
Tyrrell	no	500	\$0	3,500	563.00	0.00	563.00	0%	100% county paid after 20 years service	100% Medicare supplement after 20 years of service
Union	no	1,650	20%	2,750	518.00	0.00	518.00	50%	100% county paid after 20 years	100% Medicare supplement after 20 years service
Vance	no	1,000	\$25	3,000	682.00	0.00	682.00	0%	100% county paid after 30 years if hired 7/1/2011 or later	100% county paid supplement after 15 years
Wake	yes	1,200	15%	2,500	503.00	22.00	481.00	0%	50% after 10 years service, 100% after 20 years service	50% after 10 years service, 100% after 20 years service
Warren	yes	1,000	\$25	3,000	514.87	0.00	514.87	0%	No County contribution, employee can participate with 20 years with County and age 60 or 30 years in NCLGERS, 20 years with County and age 55	No County contribution, employee can participate with 20 years with County and age 60 or 30 years in NCLGERS, 20 years with County and age 55
Washington	yes	350	\$30	no data	432.00	0.00	432.00	65%	100% county paid after 20 years service	100% county paid after 20 years service
Watauga	no	750	\$15	2,000	514.00	0.00	514.00	\$30/month	\$300 county paid after 20 years service, \$400 paid after 25 years	no
Wayne	yes	1,000	\$20	2,000	575.00	0.00	575.00	0%	100% county paid after 25 years, none for employees hired after 7/1/09	100% county paid after 25 years, none for employees hired after 7/1/09
Wilkes	no	750	\$0	3,750	725.00	0.00	725.00	50%	100% county paid after 30 years, 63% after 25 years,	no
Wilson	no	1,000	25%	no data	516.00	0.00	516.00	0%	no data	no data
Yadkin	no	2,000	no data	1,500	393.00	0.00	393.00	0%	100% county paid	no
Yancey	yes	1,500	\$0	3,000	446.74	29.21	417.53	37.5%	100% county paid after 20 years	no
1. Eligible for \$	24.08 wellr	ness discount	t							



Iredell	\$33.14	\$33.14	\$0.00	100%	50%	\$1,000	no	\$10,000	100%	0%
Jackson	φ33.14	φ33.14	\$0.00	10076	30 %	\$1,000	IIO	\$10,000	100%	0 70
Johnston	35.83	35.83	0.00	100%	000/ 1	1,000	yes	200,000	100%	0%
Jones	26.75	26.75	0.00	100%	90% ¹ tiers	1,000	yes	10,000	0%	100%
Lee	32.74	32.74	0.00	100%	80%	1,000	yes	50,000	100%	0%
Lenoir	Included w/H			100%	80%/50%	1,500	yes	20,000	no data	no data
Lincoln	29.00	0.00	29.00	100%	80%/50%	1,000	yes	no data	0%	100%
McDowell	self funded	0.00	all	100%	80%	1,500	yes	1,500	100%	0%
Macon	8.74	8.74	0.00	no data	no data	no data	no data	30,000	100%	0%
Madison	33.00	33.00	0.00	100%	80%/50%	1,000	yes	20,000	100%	0%
Martin	22.52	0.00	22.52	100%	80%/50%	1,000	yes	10,000	100%	0%
Mecklenburg	37.00	8.00	29.00	100%	100%/75%	1,000	yes	annual salary	100%	0%
Mitchell	not provided						yes	no data		
Montgomery	,						-			
Moore	Included w/H	ealth		no data	no data	no data	no data	2 X salary	100%	0%
Nash	29.31	0.00	29.31	100%	80%/50%	1,000	yes	no data		
New Hanover	34.00	4.00	30.00	100%	80%/50%	1,000	yes	n/a		
Northampton	26.00	26.00	0.00	100.00	no data	no data	yes	no data	100%	0%
Onslow	34.00	0.00	34.00	100%	80%/50%	1,000	yes	22,500	0%	100%
Orange	21.33	0.00	21.33	100%	85%/50%	1,200	yes	50,000	100%	0%
Pamlico	22.00	0.00	22.00	100%	80%/50%	1,000	yes	10,000	100%	0%
Pasquotank	25.00	25.00	0.00	100%	80%/50%	1,000	yes	no data		
Pender	Included w/H	ealth		100%	80%	1,250	yes	10,000	100%	0%
Perquimans	22.00	0.00	22.00	100%	80%/50%	1,000	no	300,000	0%	100%
Person	27.00	0.00	27.00	100%	80%	750	yes	10,000	100%	0%
Pitt	reimburseme			100%	50%	800	yes	500,000	100%	0%
Polk	28.96	28.96	0.00	100%	80%/50%	1,000	yes	15,000	100%	0%
Randolph	25.98	25.98	0.00	100%	80%/50%	1,000	yes	10,000	100%	0%
Richmond	30.00	0.00	30.00	100%	80%/50%	1,000	yes	5,000	100%	0%
Robeson	29.00	29.00	0.00	100%	80%	1,200	yes	25,000	100%	0%
Rockingham	33.00	0.00	33.00	100	80%/50%	1,000	yes	n/a		
Rowan	26.74	26.74	0.00	100%	80%/50%	1,000	yes	n/a		
Rutherford	28.00	0.00	28.00	100%	80%/50%	no data	no	10,000	100%	0%
Sampson										
Scotland	27.00	14.00	13.00	100%	80%	1,000	yes	20,000	50%	50%
Stanly	23.00	0.00	23.00	100%	80% after \$50 ded	1,000	yes	n/a		
Stokes	29.00	0.00	29.00	100	80%/50%	1,000	yes	n/a		
Surry	not offered						yes	30,000	100%	0%
Swain	24.00	12.00	12.00	100%	80%	1,000	yes	10,000	100%	0%
Transylvania	Included w/H			100%	80%/50%	1,000	yes	10,000	100%	0%
Tyrrell	37.00	37.00	0.00	100%	80%/50%	1,200	yes	60,000	100%	0%
Union	32.00	0.00	32.00	100%	80%	1,000	yes	5 x salary	0%	100%
Vance	27.00	0.00	27.00	100%	80%	1,000	yes	provided	no data	no data
Wake	31.00	4.00	27.00	100%	50%	1,250	yes	500,000	0%	100%
Warren	Included w/H			100%	80%/50%	1,000	yes	20,000	100%	0%
Washington	21.00	0.00	21.00	100%	50%	no data	yes	n/a	1000/	00/
Watauga	21.00	0.00	21.00	100%	80%/50%	2,000	yes	80,000	100%	0%
Wayne	28.82	28.82	0.00	no data	no data	no data	yes	annual salary	100%	0%

Wilkes	\$30.00	\$0.00	\$30.00	100%	no data	\$1,000	yes	\$30,000	100%	0%
Wilson	29.00	24.00	5.00	no data	no data	no data	yes	no data	0%	100%
Yadkin	23.00	23.00	0.00	100%	50%	1,000	yes	no data	0%	100%
Yancey	24.78	24.78	0.00	100%	50%	no data	yes	15,000	100%	0%
1. Of reasonable	e and customary									
2. For Law Enfor	rcement only									

TABLE 38. 401k,	DOSITION (CI ASSIEICATIO	N AND DAV EV	CTEM		I			1	1	1	1		
January 1, 2012	POSITION	CLASSIFICATIO	IN, AND PAT ST	SIEWI					 	 		 		
County	401k Plan		Classification Plan	Last Update	Pay Plan	Last Update	Probation Increase	Performance Appraisal System	Posted on Web	FY 10-11 Cost of Living Increase (COLA)	FY 10-11 Anticipated Merit Increase'			
Alamance	yes	2.00%	yes	2011	yes	2011	0	no	no	0.00%	0.00%			
Alexander	yes	0.00%	yes	2003	yes	2003	2.50%	yes	no	no data	no data			
Alleghany	yes	0.00%	yes	2011	yes	2011	no data	no	no	0.00%	0.00%			
Anson	yes	2.00%	yes	2011	yes	2011	no data	no	no	no data	no data			
Ashe	yes	2.00%	yes	2006	yes	2006	0	yes	no	no data	no data			
Avery	yes	no data	yes	2011	yes	2011	0	no	no	0.00%	0.00%			
Beaufort	yes	0.50%	yes	2011	yes	2011	0	no	no	0.00%	0.00%			
Bertie	yes	0.00%	yes	2007	yes	2011	5.00%	no	no	4.00%	no data			
Bladen	yes	0.00%	yes	2005	yes	2005	no data	yes	no	n/a	n/a			
Brunswick	yes	5.00% 8.00%	yes	2011	yes	2011	no data	yes	no	0.00%	0.00%			
Buncombe Burke	yes yes	2.00%	no data yes	no data 2011	yes yes	no data 2011	4.50% 0	no data yes	no data	no data 0.00%	no data 0.00%			
Cabarrus	yes	5.00%	yes	2011	yes	2011	0	yes	no	1.50%	no data	 		
Caldwell	yes	0.00%	yes	2010	yes	2010	5.00%	yes	yes *	n/a	n/a		 	
Camden	, 55		1,50		,		2.00,0	1,50	1,00				<u> </u>	
Carteret	yes	5.00%	yes	2010	yes	2005	0	yes	no	0.00%	0.00%			
Caswell														
Catawba	yes	0.00%	yes	2011	yes	2011	no data	yes	yes *	0.00%	1.0% + \$300			
Chatham	yes	4.50%	yes	no data	yes	no data	0	yes	no	unknown	unknown			
Cherokee	yes	0.00%	yes	2011	yes	2011	no data	yes	+	0.00%	0.00%			
Chowan	yes	0.00%	yes	no data	yes	2003	no data	no	no	no data	no data			
Clay	yes	0.00% 5.00%	no data	no data 2011	yes	2011 2011	no data	no	no voo *	no data	no data 0.00%	 		
Cleveland Columbus	yes yes	0.00%	yes	2011	yes yes	2011	0	yes no data	yes *	0.00% no data	no data			
Craven	yes	to 4.0%	yes	2011	yes	2011	4.80%	yes	no	0.00%	appx 1.0%			
Cumberland	yes	0.00%	yes	2011	yes	2008	0	yes		0.00%	no data			
Currituck	yes	5.09%	yes	2011	yes	2011	2.00%	yes	no	0.00%	0.00%			
Dare	yes	0.00%	yes	2009	yes	2010	5.00%	yes		0.00%	0.00%		1	
Davidson	yes	1.50%	yes	2008	yes	2008	0	no	no	0.00%	n/a			
Davie	yes	3.00%	yes	2005	yes	2005	5.00%	no	no	0.00%	0.00%			
Duplin	yes	0.00%	yes	2011	yes	2011	0	yes	no	0.00%	0.00%			
Durham	yes	5.00%	yes	2001	yes	2010	2.50%	yes	no	0.00%	3.25%			
Edgecombe	yes	2.00%	yes	2011	yes	2011	0	no		0.00%	0.00%	 		
Forsyth Franklin	yes	0.00% 4.00%	yes	2007	yes	2007 2008	no data 2.5%-5.0%	yes	yes *	no data 0.00%	0.00% n/a			
Gaston	yes no	n/a	yes	2003	yes yes	2011	no data	yes	yes *	0.00%	0.00%			
Gates	ves	0.00%	yes	no data	yes	2006	0	yes	no	2.00%	2.00%			
Graham	700	0.0070	1,00	no data	700	2000	ļ	700	1110	2.0070	2.0070			
Granville	yes	0.00%	yes	1997	yes	2005	2.50%	yes	no	no data	no data			
Greene	yes	6.00%	no data	n/a	yes	2008	no data	no data		no data	no data			
Guilford	yes	5.00%	yes	no data	yes	no data	3.00%	yes	yes *	0.00%	0.00%			
Halifax	yes	0.00%	yes	2011	yes	2011	0	yes	no	0.00%	0.00%			
Harnett	yes	0.00%	yes	2011	yes	2011	no data	yes	yes *	no data	0.00%			
Haywood	yes	0.00%	yes	no data	yes	no data	no data	yes	no	0.00%	2.00%			
Henderson	yes	no data 0.00%	yes	2011	yes	2011	0	yes	.}	0.00%	0.00%			
Hertford Hoke	yes ves	0.00%	yes	2007	yes yes	unknown 2011	0	yes	no	0.00%	0.00%	 		
Hyde	yes	0.00 /0	753	2011	yes	2011	0	yes	110	0.00 /0	0.0070	 	 	
Iredell	yes	5.50%	yes	2008	yes	2008	4.50%	yes	no	2.00%	1.0-4.0%			
Jackson		1	T				T	1	<u> </u>		1			
Johnston	yes	5.00%	yes	2011	yes	2011	5.00%	yes	yes *	0.00%	0.00%			
Jones	yes	0.00%	yes	2010	yes	2010	0	yes		0.00%	0.00%			
Lee	yes	3.00%	yes	2011	yes	2011	0	yes	yes *	1.60%	0.00%			
Lenoir	yes	5.00%	yes	2011	yes	2011	0	no	no	no data	no data			
Lincoln	yes	0.00%	yes	2008	yes	2009	2.50%	yes		0.00%	0.00%			
McDowell	yes	\$33.40/mo	yes	2011	yes	2006	0	no		0.00%	0.00%		ļ	
Macon	yes	2.00%	yes	2011	yes	2011	0	yes		3.00%	0.00%		ļ	
Madison	yes	3.00%	no	n/a 1999	no	n/a 1999	0	no		0.00% 3.00%	no data			
Martin Mecklephurg	yes	0.00%	yes		yes	2007		no data	4	4	n/a 0.00%		 	
Mecklenburg	yes	U.UU%	yes	no data	yes	2 00 <i>1</i>	no data	no data	no data	no data	JU.UU%	1		1

TABLE 38. 401k, F	POSITION C	LASSIFICATIO	N. AND PAY SY	STEM			T	1	1	1				
January 1, 2012	33014								 	 	 	 	 	
			Classification			Last	Probation	Performance Appraisal		FY 10-11 Cost of Living Increase	FY 10-11 Anticipated Merit			
			Plan	Last Update		Update	Increase	System	Web	(COLA)	Increase'			
	no data	no data	no data	no data	no data	no data	no data	no data	no data	no data	no data			
Montgomery														
		3.00%		2011	·	2011	0	no	no	1.50%	0.00%			
		5.00%		2008	yes	2010	5.00%	yes		0.00%	0.00%			
		0.00%	yes	2011	L		3.00%	yes		0.00%	1.50%			
	·	0.00%	yes	2003	yes	2007	2.50%	yes		0.00%	no data			
Onslow	yes	1.00%	yes	2005	yes	2008	0	no		2.00%	n/a			
		\$27.50 pay pd.		2011	/	2011	0	yes		0.00%	0.00%	 	 	
		0.00% n/a	yes	no data 2006		no data 2006	6.00% 1.50%	no data		0.00%	0.00%			
Pasquotank Pender		0.00%	yes	2011		2011	0	yes yes		0.00%	n/a		 	
		0.00%	yes	2004		2004	0	no		0.00%	0.00%		 	
Person		3.50%	yes	2011			5.00%	yes		no data	no data			
Pitt		4.98%	yes	2011	yes	2011	no data	yes		0.00%	0.00%			
		0.00%	yes	2004		2009	5.00%	yes		0.00%	0.00%			
Randolph		2.00%	yes	2010		2010	5.00%	yes		0.00%	0.00%	 	 	
		5.00%	yes	2011	yes	2011	no data	yes		4.00%	no data		 	
		4.00%	yes	no data	yes	2004	no data	yes		no data	no data			
		0.00%	yes	2008		2011	0	yes		2.00%	0.00%			
		3.00%	yes	2011		2011	2.00%	yes		0.00%	0.00%			
		3.75%	yes	2004	yes	2004	no data	yes		0.00%	n/a			
Sampson			ĺ											
Scotland	yes	2.00%	yes	2011	yes	2011	2.50%	yes	no data	0.00%	0.00%			
Stanly	yes	0.00%	yes	2008	yes	2008	5.00%	yes	no	0.00%	no data			
Stokes	yes	1.00%	yes	2011	yes	2011	1.00%	yes	no	0.00%	no data			
Surry		0.00%	yes	2011			2.5- 3.0%	yes	no	0.00%	2.50%			
Swain		0.00%	yes	2010			3.00%	yes		no data	no data			
		0.00%	no	2007		2007	0	yes		0.00%	0.00%			
			no	n/a	2		no data	no		no data	no data			
	·	5.00%	yes	2011	2	2011	n/a	yes		0.00%	n/a			
	·	0.00%	yes	2010	/	2010	0	yes		0.00%	0.00%			
	*	5.00%	yes	2004	,		n/a	yes		n/a	2.00%			
		0.00%	yes	2011	·	2011	0	yes		unknown	0.00%			
		3.00%	yes	1998	/	2001	no data	no		3.00%	0.00%			
		5.00% 2.00%	yes	2011	yes	2011 2007	0	yes	no	3.00% 0.00%	0.00%	ļ	 	
		5.00%	yes	2007 2008	L		5.00%	yes no	no no	1.00%	0.00%	 		
Wilson	·	5.00%	yes	1995	/	1995	0.00%			0.00%	0.00%			
		1.00%	yes yes	2011	yes yes		0	no yes		0.00%	1.25%			
		0.00%	yes	2011		2011	0	no		0.00%	0.00%			
Tarrocy	,	0.0070	,,,,,	2011	,		<u> </u>	1	1.10	0.0070	0.0070			
* - Web Addresses	of Pav Plan	L							 		 	 		
		ellcountync.org	 								 	 	 	
Catawba			humanresources	s/SalarvPlan.n	df		 		†		 		 	
Cherokee		ceecounty-nc.go		,,,,,,,,,,,,,,,,,,,,,,,,,,,,,,,,,,,,,,,										
Cleveland		andcounty.com	Ī								1			
Cumberland		nberland.nc.us									1	l		
Forsyth	www.forsyth		l								1			
		lincountync.us												
	www.co.gas		†				†		t		†	 	 	
	www.co.guil								1			†		
Harnett	www.harnet								1					
Johnston	www.johnsto													
	www.leecou		1						1		1			
McDowell	www.mcdov	vellgov.com										T		
Macon	www.macor	nnc.org												
	www.nhcgo	v,com												
		vcountync.gov											 	
Randolph		dolph.nc.us												
Rockingham	www.co.roc	kingham.nc.us												

County Salaries in North Carolina 2012

TABLE 38. 401k,	IBLE 38. 401k, POSITION CLASSIFICATION, AND PAY SYSTEM													
January 1, 2012														
County	Non-Law Enforcement 401k Plan Contribution	Classification Plan	Last Update	Pay Plan	Last Update	Probation Increase		Posted on Web	FY 10-11 Cost of Living Increase (COLA)	FY 10-11 Anticipated Merit Increase'				
Rowan	www.rowancountync.gov													
Union	www.co.union.nc.us													
Wake	www.wakegov.com/employi	ment/countyjobs/	classification.l	htm										
Yadkin	www.yadkincountync.gov													