

Table of Contents

SURVEY SALARY DATA

- 1 Population, Valuation, County Commissioner, and County Manager
- 2 Assistant County Manager and Assistant to the Manager
- 3 Board of Elections, Elections Director, and Elections Specialist
- 4 Clerk to the Board of County Commissioners
- 5 County Attorney
- 6 Finance Director, Purchasing Agent, Accountant, and Accounting Technician
- 7 Human Resources Director, Analyst, and Technician
- 8 Planning Director, County Planner, Planner, and Senior Planner
- 9 Information Technology Director, Systems Administrator, and PC Consultant
- 10 Tax Administration Positions

Part One: Tax Administrator, Tax Assessor, Tax Collector, and Property/Revaluation Appraiser

Part Two: Property Mapper, Business Personal Property Appraiser, Tax Customer Service Representative, and Tax Technician

- 11 GIS Administrator and Technician
- 12 Library Director, Public Health Director, Mental Health Director, and Social Services Director
- 13 Librarian, Library Branch Manager, and Library Assistant
- 14 Register of Deeds, Assistant Register of Deeds, and Deputy Register of Deeds
- 15 Parks and Recreation Positions

Part One: Parks and Recreation Director, Recreation Program Supervisor, Senior Center Supervisor, and Nutrition Program Supervisor

Part Two: Parks Maintenance Supervisor, Parks Maintenance Technician, and Natural Resources Conservation Technician

16 Sheriff's Office Positions

Part One: Sheriff, Chief Deputy and Deputies, and Detention/Correctional Positions

Part Two: Emergency Telecommunications

- 17 Animal Control Officer, Animal Shelter Attendant
- 18 Director of Emergency Services, Assistant Director—EMS, and Other EMS Positions
- 19 Fire Marshal, Fire Inspector, Emergency Services Director, Emergency Management Coordinator, and Veteran Services Officer
- 20 Building, Electrical, Plumbing, or Mechanical Inspector
 - 21 Public Utilities Director, Water System Supervisor, and Water/Wastewater Treatment (Varied Positions)
- 22 Solid Waste Management Positions

Part One: Solid Waste Director, Landfill Supervisor, and Solid Waste Truck Driver

Part Two: Landfill Equipment Operator, Solid Waste Site Attendant, and Equipment Mechanic

- 23 Environmental Health Supervisor and Specialist, Income Maintenance Caseworker, and Social Worker
- 24 Office Assistant/Processing Assistant, Public Health Nurse, Physician Extender, and Nutritionist
- 25 Public Health Educator, Foreign Language Interpreter, Business Officer, Medical Records Assistant, and Substance Abuse Counselor
- 26 County Engineer, Custodian, and Grounds Maintenance Worker
- 27 Zoning Code Enforcement Officer, Economic Development Director, Tourism Director, and Public Information Officer
- 28 Administrative Support Specialists, Office Assistant, and Utility Customer Service Representatives
- 29 Risk Manager and Safety Coordinator
- 30 Social Services Attorney
- 31 North Carolina Cooperative Extension Service County Extension Director

EMPLOYEE BENEFITS

- 32 Holidays and Vacation Leave
- 33 Part-Time Employee Benefits and Sick Leave
- 34 Reimbursement Rates, Employment Data, and Longevity Pay Plans
- 35 Workweek and Overtime Policies
- 36 Employee/Retiree Health Insurance
- 37 Dental and Life Insurance
- 38 401k, Position Classification, and Pay System
- 39 County Commissioner Benefits

Introduction

Since 1950 the Institute of Government and, then, the School of Government have published information on salaries and working conditions in North Carolina counties to meet the needs of elected and appointed officials in reviewing current personnel practices. The report is based on information provided by individual counties via a survey. Ninety-one of North Carolina's 100 counties completed and submitted surveys in the fall of 2012, answering questions about 126 appointed classes/ positions and four elected positions that are typically a part of county government in this state. Newly reported this year is information about benefits provided to county commissioners (see Table XXXIX; read in conjunction with Table I information about commissioner pay).

This report contains salary and wage profiles by position and information about fringe benefits that participating counties are offering for the 2012–2013 fiscal year (based on our request to provide salary levels as of September 1, 2012). The job titles that the counties used to provide the salary and compensation data are included. Salary amounts have been rounded to the nearest dollar, except for when hourly rates are reported. Salaries, travel allowances, and employee benefits are expressed in annual amounts unless otherwise noted.

Estimated populations and approximated assessed property valuations for each county appear in Table 1 (Population, Valuation, County Commissioner, and County Manager). Both population estimates and property valuations were provided by the individual counties in survey responses. For this reason, information presented here may differ from projections available from other sources.

Nineteen reporting counties (up from ten the previous year) awarded performance pay increases for 2012–2013. The percentage of performance increases ranged from a low of 1.08 percent to a high of 3.75 percent of base salary. The average performance increase was 2.4 percent.

Twenty-seven counties (up from fourteen the previous year) reported awarding their employees an across-the-board cost of living adjustment (COLA). The COLAs ranged from a low of 1.0 percent to a high of 5.0 percent. The average COLA was 2.3 percent (down from 2.4 percent last year). Only three counties (up from two the previous year) reported awarding their employees both a COLA and the opportunity for performance pay increases.

The School of Government is grateful for the cooperation of the county officials who reported information for this publication. We also thank Larry Kerr and the MAPS Group, who do the surveying, data collection, and compilation that makes this report possible.

Thomas H. Thornburg
Senior Associate Dean
School of Government
CB# 3330
The University of North Carolina at Chapel Hill
Chapel Hill, NC 27599-3330
thornburg@sog.unc.edu

North Carolina Counties

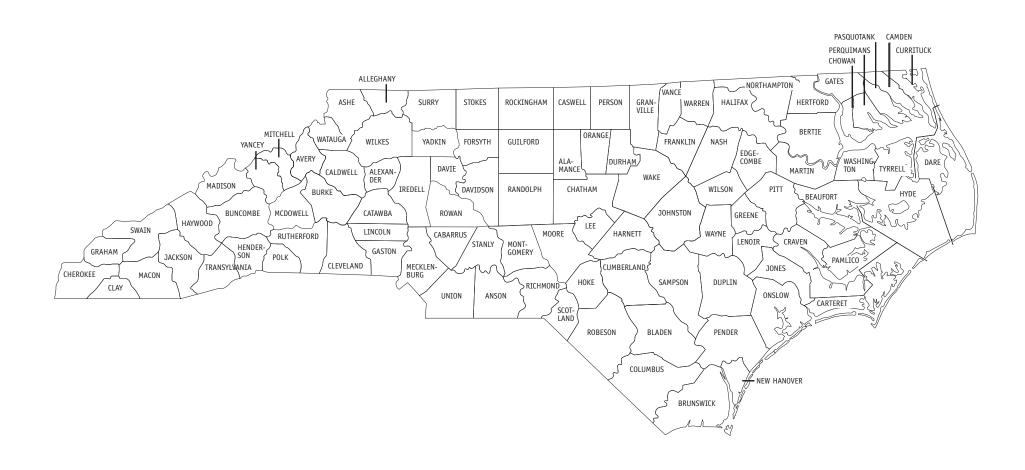



TABLE L DODUL ATION VA	LUATION COUNTY COMMIS	SSIONER, AND COUNTY MANAGER			· · · · · · · · · · · · · · · · · · ·
1/1/13	LUATION, COUNTY COMMIS	SSIONER, AND COUNTY MANAGER	ζ		
		Approx.			
	Est.	Valuation	Chair		
	Pop'n	2010-2011	Board of	County	County
County	2011	(Millions)	Commissioners	Commissioner	Manager/Administrator
Alamance Alexander	152,531 35,405	\$12,193 2,582	\$9,600 + \$2,400 travel \$9,600 + \$2,400 travel	\$8,400 + \$1,500 travel \$9,600 + \$2,400 travel	\$115,000 + \$3,000 travel \$114,312 + \$18,000 travel
Alleghany	11,155	1,776	\$4,800	\$3,000 + \$2,400 tlavel	\$67,797 ¹
Anson	26,948	1,695	\$9,519 + \$2,500 travel	\$8,096 + \$2,500 travel	\$90,056 + \$5,000 travel
Ashe	27,681	4,045	\$9,700	\$8,400	\$96,186 ¹
Avery	17,700	4,387	\$8,755	\$5,665	\$73,109 ²
Beaufort	47,759	5,762	\$16,922 + \$3,000 travel	\$9,690 + \$1,800 travel	\$112,200 + \$6,000 travel
Bertie	20,874	1,205	\$11,356 + \$4,800 travel	\$9,937 + \$4,800 travel	\$102,015
Bladen	34,190	2,569	\$9,026 + \$4,800 travel	\$8,089 + \$3,600 travel	\$99,762 + \$7,200 travel
Brunswick	110,097	24,423	\$26,000	\$21,000	\$175,862 ¹
Buncombe	no data 90,000	no data 6,767	\$34,989 \$7,380 + \$720 travel	\$26,475 \$6,423 + \$720 travel	\$214,882 6124,400
Burke Cabarrus	181,468	17,410	\$13,841	\$12,127	\$121,400 \$160,000
Caldwell	101,400	17,410	ψ10,041	,ψ12,121	Ψ100,000
Camden	10,000	1,187	\$6,600 + \$2,800 travel + \$75-150/meeting	\$6,300 + \$2,800 travel + \$75-150/meeting	\$83,000 ¹
Carteret	66,469	15,208	\$6,600 + \$2,800 travel + \$75-150/meeting \$4,800 + \$3,456 travel + \$35/meeting	\$6,300 + \$2,800 travel + \$75-150/meeting \$3,600 + \$2,592 travel + \$35/meeting	\$131,950 + \$6,000 travel
Caswell				}	
Catawba	155,000	14,589	\$11,400 + \$3,000 travel	\$9,000 + \$3,000 travel	\$203,636 + \$12,000 travel
Chatham	63,000	no data	\$16,050 + \$6,000 travel + \$75/meeting	\$15,000 + \$6,000 travel + \$75/meeting	\$134,400 + \$6,000 travel
Cherokee Chowan	27,194 14,793	3,059 1,500	\$13,610 + \$3,600 travel + \$125/meeting	\$13,610 + \$1,200 travel + \$125/meeting	\$71,400 + \$3,600 travel
Clay	10,563	1,500	\$7,200 \$15,488	\$6,000 \$10,050	\$116,000 + \$7,200 travel :\$65,045
Cleveland	97,489	6,950	\$10,752 + \$7,200 travel	\$8,574 + \$7,200 travel	\$159,000 + \$7,200 travel
Columbus	57,712	3,800	\$16,234 + \$1,500 travel	\$13,361 + \$1,500 travel	\$95,880
Craven	103,505	9,670	\$12,792 + \$6,600 travel	\$11,544 + \$6,600 travel	\$140,000 + \$4,800 travel
Cumberland	319,431	19,544	\$27,355 + \$8,400 travel	\$20,492 + \$7,200 travel	\$198,468 + \$8,100 travel
Currituck	24,183	8,253	\$15,600	\$14,400	\$111,118 ²
Dare	34,307	16,895	\$9,256 + \$4,900 travel	\$8,544 + \$3,600 travel	\$239,794 ⁸
Davidson	162,697	no data	\$11,292 + \$6,000 meetings + \$2,700 travel	\$9,860 + +6,000 meetings + \$2,400 travel	\$133,661 + \$9,152 travel
Davie Duplin	41,552 60,329	3,877 3,839	\$6,098 \$9,000	\$4,052 \$9,000	\$113.039 + \$7,500 travel \$76,537
Durham	269,706	29,917	\$9,000 \$24,271 + \$3,000 travel	\$9,000 \$20,618 + \$3,000 travel	\$197,000 + \$7,200 travel
Edgecombe	56.552	2,903	\$6,981 + \$5,400 travel	\$5,278 + \$4,620 travel	\$117,260 + \$6,600 travel
Forsyth	355,000	34,016	\$23,114	\$19,838	\$169,645 + \$7,000 travel
Franklin	60,619	3,691	\$12,769 + \$3,600 travel	\$11,608 + \$3,600 travel	\$102,540 ²
Gaston	210,477	14,723	\$14,194 + \$6,300 travel	\$12,058 + \$5,700 travel	\$171,031 + \$7,200 travel
Gates	12,197	927	\$8,610 + \$1,500 travel	\$7,285 + \$1,200 travel	\$87,696 + \$2,500 travel
Graham	50.070		044 400 + 02 000 b	\$40,000 + \$2,000 t	0100 010 + 05 000 h
Granville Greene	59,976 21,000	3,602 998	\$11,400 + \$3,600 travel \$5,227 + \$1,800 travel	\$10,200 + \$3,600 travel \$4,535 + \$1,200 travel	\$122,318 + \$5,600 travel \$93,790
Guilford	495,279	45,380	\$24,300 + \$1,500 travel	\$20,700 + \$1,500 travel	\$183,200 + \$7,200 travel
Halifax	54,691	3,586	\$10,000 + \$3,000 travel	\$8,600 + \$2,700 travel	\$110,006 + \$7,200 travel
Harnett					
Haywood	57,000	6,542	\$13,949	\$12,205	\$125,742
Henderson	107,927	12,000	\$17,137 + \$75/meeting + \$3,650 travel	\$10,640 + \$75/meeting + \$3,650 travel	\$162,180 + \$7,800 travel
Hertford	24,669	1,468	\$12,600	\$12,350	\$97,810
Hoke					
Hyde	5,822	1083	\$5,493	\$4,120	\$85,000 ²
Iredell	158,153	21,000	\$10,917 + \$6,240 travel	\$10,137 + \$5,472 travel	\$129,995 + \$7,000 travel
Jackson	40,520	11,337	\$16,190 + \$50 per meeting	\$11,519 + \$50 per meeting	\$120,748 ¹
Johnston	172,178 10,180	no data 759	\$6,975 + \$6,000 travel \$10,488 + \$3,864 travel	\$5,131 + \$4,800 travel \$9,828 + \$3,864 travel	\$150,686 + \$6,000 travel \$80,701 + \$6,700 travel
Jones Lee	59,989	4,767	\$10,488 + \$3,864 travel	\$9,828 + \$3,864 travel	\$134,112 + \$9,000 travel
Lenoir	59,314	3,944	\$18,250	\$14,559	\$100,931
Lincoln	79,026	8,317	\$8,568 + \$3,600 travel	\$7,344 + \$3,600 travel	\$153,494
McDowell	45,000	3,036	\$10,210 ¹	\$10,210 ¹	vacant 2,3
Macon	34,074	9,236	\$11,269 + \$4,800 travel	\$9,672 + \$4,800 travel	\$133.900 + \$6,000 travel
Madison	21,193	1,860	\$7,702 + \$6,840 travel	\$5,269 + \$3,420 travel	\$74,134 + \$4,800 travel
Martin Mecklenburg	25,593 937.422	1,401 912,350	\$8,785 + \$6,000 travel \$28,801	\$7,781 + \$6,000 travel \$23,041	\$87,550 \$246,138
Mecklenburg Mitchell	937,422 15,687	;912,350 :1,715	\$28,801 \$4,500 + \$3,600 travel	\$23,041 \$3,000 + \$3,000 travel	\$246,138 \$64,728
Montgomery	27,800	2,889	\$8,460	\$8,460	\$90,000 + \$6,000 travel
Moore	89,352	11,116	\$6,360 + \$2,700 travel	\$4,680 + \$2,700 travel	\$133,956 ¹
Nash	96,116	6,627	\$10,080	\$8,737	\$145,410 + \$8,400 travel
New Hanover	no data	no data	\$24,234+ \$4,290 travel	\$16,446 + \$3,640 travel	\$156,550
Northampton	22,099	1,771	\$7,825 + \$3,985 meeting fee ⁵	\$6,933 + \$3,985 meeting fee ⁵	\$97,493 ⁵
Onslow	184,228	12,793	\$12,590 + \$4,800 travel	\$11,595 + \$4,800 travel	\$150,000 + \$5,400 travel
Orange	135,755	15,895	\$18,226 + \$3,300 travel	\$14,276+ \$2,700 travel	\$164,424 ¹

		Approx.			
	Est.	Valuation	Chair		
	Pop'n	2010-2011	Board of	County	County
County	2011	(Millions)	Commissioners	Commissioner	Manager/Administrator
County Pamlico	14,000	no data	\$4,152 + \$50 meeting + \$3,000 travel	\$3,540 + \$50 meeting + \$2,400 travel	\$79,798 + \$2,400 travel
Pasquotank	no data	no data	\$8,400 + \$25/\$50 per meeting	\$7,200 + \$25/\$50 per meeting	\$103.678 ¹
Pender	53,399	6,500	\$15,637 + \$4,800 travel	\$14,227 + \$8,400 travel	\$125,000 ²
Perguimans	13,486	1.746	\$4,800 + \$50 meeting fee	\$3,600 + \$50 meeting fee	\$79,332 + \$3,000 travel
Person	39,637	3,999	\$12,684	\$10,080	\$105,300 + \$7,500 travel
Pitt	170,263	11,301	\$11,427 + \$4,800 travel	\$11,427 + \$2,400 travel	\$162.652
20433	20,588	2,755	\$7.534	\$6.101	\$78,828 ²
Randolph	142,358	10,100	\$8,400 + \$3,000 travel	\$6,000 + \$1,800 travel	\$126.690
Richmond	46,500	2,700	\$10,380 + \$3,000 travel	\$9.719 + \$2.400 travel	\$133,236 + \$5,000 travel
Robeson	134,168	5.244	\$18,429 + \$8,400 travel	\$13,627 + \$700 travel	vacant ²
Rockingham	91.928	no data	\$9,401 + \$1,800 travel	\$8,201 + \$1,800 travel	\$137.533
Rowan	138,428	11,625	\$14,907 + \$3,600 travel	\$12,422 + \$3,600 travel	\$133,456 + \$4,200 travel
Rutherford					
Sampson					
Scotland	36,000	no data	\$9,636	\$6,276	\$95,016 + \$5,923 travel
Stanly	60,810	4,235	\$10,690 + \$6,000 travel	\$9,432 + \$6,000 travel	\$100,000 + \$6,000 travel
Stokes	47,401	3,639	\$4,614 + \$38.76/special meeting	\$4,186 + \$35.70/special meeting	\$65,000
Surry	73,673	5,256	\$8,388 + \$3,600 travel	\$7,548+ \$3,600 travel	\$91,000
Swain		1			
Transylvania	no data	no data	\$11,007 + \$400 travel	\$9,210	\$103,802 ¹
Tyrrell	4,364	635	\$5,400 + \$150 meeting fee	\$1,800 + \$150 meeting fee	\$30,987 ⁴
Union	205,717	23,585	\$10.074 + \$7.508 travel	\$8,685 + \$7,508 travel	\$159,395 + \$7,200 travel
45307	46,000	3,688	\$8,748	\$6,252	\$126,060 + \$7,200 travel
Wake	958,015	941,500	\$23,300	\$19,867	\$229,924 + \$6,000 travel
Warren	20,000	2,400	\$12,353	\$10,282	\$94,516 ¹
Washington	12,973	7,979	\$8,400 + \$2,700 travel/cell phone	\$7,200 + \$2,700 travel/cell phone	\$100,000 + \$3,600 travel
Watauga		1	· · · · · · · · · · · · · · · · · · ·		
Wayne	113,847	5,500	\$11,838 + \$4,671 travel	\$9,613 + \$4,671 travel	\$220,369
Wilkes	68,984	5,543	\$6,500 + \$3,000 travel	\$6,500 + \$2,400 travel	\$91,405
Wilson	no data	no data	\$7,800	\$6,600	\$153,432
Yadkin	38,576	2,798	\$9,300 + \$7,500 meeting + \$1,800 travel	\$7,200 + \$6,000 meeting + \$1,200 travel	\$89,500 + \$6,000 travel
Yancey	18,500	2,469	\$9,078	\$7,842	\$61,200
 Car available 					
2. Car assigned		i			
Also Economic Developn	nent Director			}	
4. Also finance officer and p		<u></u>			
Unspecified travel allowa	ince			}	




		Assistant Count	y Manager			Assistant to the Mar	nager		
County	Comments	Min.	Max.	Actual		Min.	Max.	Actual	
Iredell		87,601	135,870	113,539	17	31,137	48,294	41,583	
Jackson		n/a				n/a			
Johnston		70,082	118,957	vacant		n/a			
Jones		n/a				41,424	52,281	43,058	16
Lee		81,551	114,171	97,623	12	36,296	50,815	37,366	
Lenoir		54,602	96,351	91,708		n/a			
Lincoln		74,812	114,131	89,023		n/a			i
McDowell		n/a				37,668	55,353	99,312	5
Macon		n/a				n/a			-
Madison		n/a						35,000	
Martin		n/a				n/a			
Mecklenburg	6 positions	n/a				51,553	67,663	64,184	18
Mitchell	- F	n/a				n/a		1 .,	
Montgomery		n/a				n/a			
Moore		81,097	127,322	104,545	5	n/a			
Nash		82,298	131,677	109,023	8	n/a			
New Hanover	2 positions	102,161	156,720	123,125	19	n/a			
Northampton	2 positions	34,830	61,461	39,405	11	n/a			
Onslow	1 position	96,098	153,709	101,560	13	n/a			
Orange	3 positions	89,403	145,781	125,104	3, 5	66,477	108,397	85,435	
Pamlico	5 positions	n/a	143,701	123,104		n/a	100,597	00,400	
		57,815	90 044	81,941	5				
Pasquotank Pender		57,615 n/a	80,941	01,941		n/a n/a			
Perquimans		n/a	440.004	74 074		n/a			
Person	0 111	71,371	110,624	71,371	21	n/a			
Pitt	2 positions	101,841	160,957	144,816		n/a			
Polk		n/a			12	n/a			
Randolph		76,440	117,728	96,533		42,557	65,652	50,149	
Richmond			velopment director			n/a			
Robeson	1 position	79,424	95,309	vacant	3, 19	n/a			
Rockingham	1 position	73,882	110,824	102,406	22	n/a			
Rowan		n/a				n/a			
Rutherford									
Sampson									
Scotland		35,424	50,052	45,348	8	n/a			
Stanly		n/a				n/a			
Stokes		n/a				clerk to the board			
Surry	finance director					n/a			
Swain		n/a				n/a			
Transylvania		n/a				n/a			
Tyrrell		n/a				n/a			
Union		93,246	139,870	125,885	23	57,334	86,000	81,824	23
Vance		n/a				n/a			
Wake	2 positions	106,600	181,400	157,625	19	64,750	110,250	92,025	
Warren		n/a				n/a			
Washington		n/a				n/a			
Watauga									
Wayne		n/a				n/a			
Wilkes		n/a				n/a			
Wilson		56,244	95,052	76,908	8	n/a			
Yadkin			·····	89,500	12, 22, 24	n/a			
Yancey		n/a				24,086	36,008	30,538	

		Assistant Coun	ty Manager		 Assistant to the M	anager		
County	Comments	Min.	Max.	Actual	 Min.	Max.	Actual	
1. \$1,800 travel allowance								
2. \$7,200 travel allowance								
 \$7,200 travel allowance \$3,600 travel allowance 								
4. \$1,500 travel allowance								
4. \$1,500 travel allowance5. Car available								
6. \$3,000 travel allowance								
7. 83% assistant to county manage	ger, 17% clerk to the board							
8. also clerk to the board								
9. also planning director								
10. also DSS Director								
11. unspecified travel allowance								
11. unspecified travel allowance 12. also finance director								
13. \$5,400 travel allowance								
14. \$1,000 travel allowance								
15. \$7,500 travel 16. also clerk to the board and hur								
	man resources director							
17. \$6,072 travel allowance								
18. 6 positions								
19. 2 positions								
20. 3 positions								
21. also information officer								
22. also HR Director								
23. \$4,800 travel allowance								
24. \$6,000 travel								

TABLE III BOARD OF FI	ECTIONS, ELECTIONS DIRECTOR, AND ELECTIONS SP	ECIAL IST							{	
1/1/13	LEGITORO DIREGIOR, AND ELEGITORO OF	i i								
			i			i i	1			
	Board of Elections		Elections Dire			Elections S				
County	Chair	Member	Min.	Max.	Actual	No.	Min.	Max.	Actual	
Alamance	\$3,600 + \$400 travel	\$3,0000 + \$400 travel	\$39,926	\$63,879	\$58,000	- 1	\$30,660	\$49,053	\$32,796	
Alexander	\$300	\$300	35,677	49,180	41,374	1	26,529	36,570	28,568	
Alleghany Anson	\$35 per meeting \$3,200 + \$50 per meeting	\$35 per meeting \$3,200 + \$50 per meeting	32,060 34,032	48,089 50,255	32,060 36,644		n/a 28,516	42,605	28,863	
Ashe	\$3,200 + \$30 per meeting	\$35 per meeting	38,406	54,367	46,794	1	32,334	45,690	33,144	
Avery	\$4,200	\$4,200	32,706	45,608	35,735	1	27,957	38,985	28,516	
Beaufort	\$25 per meeting + \$7.00 per hour	\$25 per meeting + \$7.00 per hour	46,515	65,121	55,817	1	29,481	41,273	33,018	
Bertie	\$60 per meeting	\$50 per meeting	34,644	51,142	32,995		n/a			
Bladen	\$2,756	\$2,070	35,919	46,303	43,107	1	27,041	37,573	29,341	
Brunswick	\$50 per meeting	\$50 per meeting	44,915	71,863	63,602	1	25,206	40,329	30,003	
Buncombe	\$3,250	\$2,600	77,370	118,286	104,111	3	30,670	40,963	38,950	
Burke	\$3,369	\$2,621	36,016	55,824	36,448	2	24,376	37,785	25,902	
Cabarrus	\$75 per meeting	\$50 per meeting	52,697	81,352	80,151		29,337	45,302	35,668	
Caldwell	64 200 L 625 per des	\$000 \$25 per day	27,002	55,504	27.002					
Carden	\$1,200 + \$35 per day	\$900 + \$35 per day	37,002	63,008	37,002 51,411		n/a 25,530	40.040	26,400	
Carteret Caswell	\$100 per election day + \$35 per meeting	\$100 per election day + \$35 per meeting	39,300	03,006	01,411		∠⊍,530	40,848	∠U, 4 UU	
Catawba	\$75 per meeting	\$50 per meeting	53,352	82,786	72,733	2	25,646	39,817	31,117	
Chatham	\$3,900	\$3,300	49,359	76,506	55,033	1	28,859	44,732	33,710	
Cherokee	\$125 per meeting	\$100 per meeting	33,039	52,903	43,831		28,408	44,360	37,112	
Chowan	\$40 per meeting	\$40 per meeting	29,515	52,467	35,730	1	part-time		\$8.16/hr.	
Clay	n/a	n/a			39,975				24,219	
Cleveland	\$4,248 ¹	\$2,706 ¹	40,836	68,878	58,044	1	24,414	38,088	24,414	1
Columbus	\$45 per meeting	\$35 per meeting	33,106	67,215	48,194	1	18,667	37,157	19,109	
Craven	\$70 per meeting	\$70 per meeting	40,552	81,928	57,657	2	24,212	48,916	34,423	
Cumberland	\$5,033 + \$35 per meeting	\$35 per meeting	60,925	102,537	95,706		32,247	54,272	vacant	
Currituck	\$75 per meeting + \$8.00 per hour	\$25 per meeting + \$8.00 per hour	42,477	58,814	47,656		29,724	40,957	32,092	
Dare	n/a	n/a	47,412	75,859	75,859		28,013	44,821	37,785	
Davidson Davie	n/a \$360	n/a \$360	43,640 36,969	65,460 57,331	62,173 38,817		32,612 23,830	49,005 36,957	32,612 26,210	
Duplin	n/a	n/a	39,037	69,320	44,840		23,327	41,425	25,250	
Durham	\$100 per election day + \$50 per meeting	\$100 per election day + \$40 per meeting	62,791	108,096	80,000		n/a	41,425	25,250	
Edgecombe	\$40 per meeting	\$40 per meeting	34,053	59,012	43,878	3	21,951	38,039	23,780	
Forsyth	n/a	n/a	66,105	107,420	90,126	2			38,511	-
Franklin	\$25 per meeting	\$25 per meeting	40,919	58,456	46,781	1	32,524	46,463	41,211	3
						1	27,065	38,665	29,139	3
Gaston	\$3,708	\$2,473	50,981	79,024	64,583	2	25,781	39,962	29,496	
Gates	\$25 per meeting	\$25 per meeting	28,510	36,929	28,795	1	part-time		\$9.70/hr	
Graham										!
Granville	\$3,000	\$1,500	34,686	61,186	59,480		29,963	52,854	33,169	
Greene	\$25 per meeting	\$25 per meeting	32,265	45,003	45,003		n/a 29,338	40.075	00.400	
Guilford Halifax	no data \$50 per election day + \$25 per meeting	no data \$50 per election day + \$25 per meeting	70,606 35,081	120,030 56,949	97,372 ² 35,963	3	29,338 n/a	49,875	30,168	
Harnett	\$50 per election day + \$25 per meeting	\$50 per election day + \$25 per meeting	133,061	30,949	33,903		II/a			
Haywood	\$25 per meeting	\$25 per meeting	32,866	61,437	59,082		26,133	39,198	32,833	
Henderson	\$40 per meeting	\$40 per meeting	45,547	72,150	61,742	1	24,356	38,552	25,573	
Hertford	\$50 per meeting	\$50 per meeting	27,918	43,272	35,547		n/a			
Hoke										
Hyde	\$25 per meeting	\$25 per meeting		1	20,030	2	part-time		13,729	
Iredell	no data	no data	48,820	75,720	57,268	2	24,867	38,569	26,588	
Jackson	\$35 per meeting + \$10.00 per hour	\$35 per meeting + \$10.00 per hour	41,863	82,079	56,341		24,476	47,990	30,433	!!
Johnston	\$3,600	n/a	45,127	76,600	53,687		26,611	39,278	26,611	
Jones	n/a	\$25 per meeting	37,630	47,446	39,461	;1	part time		\$8.50/hr	!!
Lee	\$2,400	\$1,800	45,447	63,626	47,129	1	30,320	42,448	31,814	
Lenoir	\$3,919 \$2,800	\$2,953 \$2,400	37,814 55.627	66,728 84.863	48,406 58,461	3	20,814	36,728 51,789	25,992 41.412	
McDowell	\$2,400 + \$50 per meeting	\$2,400 \$2,400 + \$50 per meeting	3,768	55,353	41,592	1	22,908	33,674	25,620	
Macon	\$40 per meeting	\$40 per meeting	28,256	42,383	41,362		24,409	36,612	32,136	
Madison	\$2,400	\$2,400	125,200		36,865			55,512	36,681	
Martin	\$60 per meeting	\$60 per meeting	28,478	45,526	32,218		n/a			
Mecklenburg	n/a	:n/a	73,946	97,054	112,227	13	33,387	43,821	44,323	
Mitchell	\$2,450	\$2,400	26,193	51,704	36,195	1	part-time		25,189	
Montgomery	no data	no data	35,148	56,316	39,432	1	21,288	34,164	24,240	
Moore	\$2,400	\$1,800	40,959	64,306	61,768	1	30,565	47,987	38,572	
Nash	\$3,000 + \$50 per meeting	no data	42,690	68,304	51,835	2	26,269	42,030	28,372	
New Hanover	no data	no data	49,442	75,858	62,418	3	29,515	45,323	31,047	
Northampton	\$30 per meeting	\$25 per meeting	31,591	55,747	35,744		n/a			
Onslow	\$25 per meeting	\$25 per meeting	38,978	62,364	50,179	3	23,409	37,454	26,893	
Orange	\$60 per meeting	\$50 per meeting	66,477	108,397	79,787	3	31,693	51,678	44,683	- 1 - 1


	Board of Elections		Elections D	irector		Elections	Specialist			
County	Chair	Member	Min.	Max.	Actual	No.	Min.	Max.	Actual	
Pamlico	\$9.30 per hour	\$9.00 per hour	31,428	55,814	35,277		n/a			
Pasquotank	\$25 per meeting	\$25 per meeting	35,025	49,036	42,784	1	26,163	36,628	29,904	
Pender	\$35 per meeting + \$140 election day +	\$35 per meeting + \$140 election day +	46,749	74,798	46,749	1	33,223	53,157	33,555	
	\$75 canvass day	\$75 canvass day		· · · · · · · · · · · · · · · · · · ·						
Perquimans	\$50 per meeting	\$50 per meeting	28,278	42,826	33,555		n/a			1
Person	\$40 per meeting	\$40 per meeting	39,061	60,545	41,015	1	33,262	51,556	33,552	
Pitt	\$1,200 + \$50 per meeting	\$1,200 + \$50 per meeting	58,021	91,703	63,723		n/a			
Polk	\$35 per meeting + \$135 election day	\$35 per meeting	30,925	50,674	45,909	1	24,231	39,705	26,746	1
Randolph	\$2,100	\$1,200	46,925	72,280	47,736	2	28.808	44,366	29,734	
Randolph Richmond	\$2,304	\$1,608	35,673	51,931	40,875	1 1	28,232	41,082	30,282	-1
Robeson	no data	no data	45,235	58,090	48,853		n/a			-
Rockingham	\$3,300	\$2,400	45,489	68.248	47,319		n/a			
Rowan	\$1,846	\$1,404	48,381	76,800	52,080	2	24,305	42,571	28,253	-1
Rutherford										-
Sampson										1
Scotland	\$1,500 + \$25 per meeting	\$1,200 + \$25 per meeting	38,760	54,768	40.728	1	24,720	34,932	25,968	
Stanly	\$30 per meeting (less than 4 hrs),	\$30 per meeting (less than 4 hrs),	33,351	53,026	40,728 46,956	2	25,803	38,704	27,105	
	\$60 (more than 4 hrs) + \$720 per year	\$60 (more than 4 hrs)		-						1
Stokes	\$100 election/canvass - \$35 other meeting	\$100 election/canvass - \$35 other meeting	38,515	62,716	42,124	1	24,056	39,172	24,296	
Surry	\$50 canvass day + \$35 per meeting	\$125 election day + \$60 per seminar	35,532	59,520	45,216	1	28,728	47,328	34,776	
Swain	\$50 per meeting									1
Transylvania	\$26.52 per hour	\$22.11 per hour	48,339	72,508	61,800	3	29,211	43,816	32,996	1
Tyrrell	\$50 per meeting	\$50 per meeting			\$13.24/hr		n/a			-
Union	\$3,000	\$2,400	52,459	78,688	63,979	7	25,745	50,434	33,656	
Vance	\$3,060	\$1,740	34,536	60,792	46,392	1 1	25,380	44,678	31,140	
Wake	\$25 per meeting	\$25 per meeting	64,750	110,250	108,069	5	28,700	49,000	35,632	
Warren	\$25 per meeting	\$25 per meeting	34,101	54,722	46,575	1	23,080	37,034	30,450	
Washington	\$40 per meeting	\$40 per meeting	27,804	40,236	29,952		n/a			
Watauga	\$4,643									
Wayne	\$4,643	no data	47,456	74,015	49,858	2	26,425	41,214	27,795	
Wilkes	\$2,400	\$1,200	36,011	53,159	41,481	2	24,095	35,569	28,544	
Wilson	\$2,820	\$2,172	44,508	75,228	56,796	2	30,600	51,732	31,368	
Yadkin	\$55 per meeting	\$55 per meeting	33,960	50,940	38,354	2	23,338	46,371	26,151	
Yancey	no data	no data	30,740	45,957	33,891	1	part-time		9,901	
										4
Car available				j						+
\$3,600 travel allowa			<u></u>						}	
Unspecified travel al	lowance									
4. \$3,480 travel allowar	nce			1						

TABLE IV CLEBY T	TO THE BOARD OF COUNTY COMMISSIONERS	, , , , , , , , , , , , , , , , , , , ,	· · · · · · · · · · · · · · · · · · ·					
1/1/13	TO THE BOARD OF COUNTY COMMISSIONERS)						
	Clerk to the Board				Clerk to the Board			
County	Min.	Max.	Actual	County	Min.	Max.	Actual	·····
Alamance	\$32,037	\$51,261	\$42,000	Johnston	\$45,127	\$76,600	\$50,204	
Alexander	27,871	38,421	38,421	Jones	assistant to county manager			
Alleghany	assistant to county manager			Lee	39,712	55,596	53,589	
Anson	34,023	50,225	52,960	Lenoir	30,055	53,036	30,055	
Ashe	assistant to county manager			Lincoln	45,656	69,651	49,189	
Avery	31,448	43,854	33,039	McDowell	part-time			
Beaufort	assistant to county manager			Macon	county manager/HR director			
Bertie	assistant to county manager			Madison	contract attorney			
Bladen	assistant to county manager			Martin	31,098	49,711	36,965	
Brunswick	44,915	71,863	68,045	Mecklenburg	55,361	72,661	77,987	
Buncombe			104,519	Mitchell	human resources director		<u>j</u>	
Burke	36,016	55,824	43,500	Montgomery	27,468	44,088	39,600	
Cabarrus	45,520	70,272	45,520	Moore	35,000	54,950	50,242	
Caldwell				Nash	assistant county manager			
Camden	assistant to county manager			New Hanover			73,047	
Carteret	52,173	83,476	63,363	Northampton	assistant to county manager			
Caswell				Onslow	40,537	64,859	44,985	
Catawba	46,087	71,513	51,069	Orange	66,477	108,397	86,596	
Chatham	38,674	59,944	55,858	Pamlico	27,148	48,209	33,092	
Cherokee	county attorney			Pasquotank	32,493	45,491	46,800	
Chowan	35,730	63,629	37,485 ²	Pender	county manager			
Clay	county manager			Perquimans	29,551	44,753	33,396	
Cleveland	35,484	55,380	50,442	Person	42,330	65,611	47,112	
Columbus	28,618	58,030	49,373	Pitt	45,897	72,539	48,098	
Craven	46,672	94,300	83,889	Polk	32,472	53,209	36,739	
Cumberland	46,394	78,081	66,320	Randolph	assistant to county manager			
Currituck	50,153	69,563	62,534	Richmond	41,082	59,782	66,460	
Dare	41,074	65,718	57,644	Robeson	42,125	52,236	52,236	
Davidson	41,590	62,387	50,643	Rockingham	43,578	65,367	65,368	
Davie	33,532	52,001	49,359	Rowan	36,016	57,182	46,057	
Duplin	county manager			Rutherford				
Durham	51,534	88,718	83,762	Sampson				
Edgecombe	human resources director		04 707	Scotland	assistant to county manager			
Forsyth	55,236	89,759	61,797 46,759	Stanly	29,530 41,659	44,295	31,000 48,848	2.3
Franklin	34,053	48,647	50,655	Stokes		67,835	66,816	
Gaston Gates	admin asst. to county manager. \$7,651 stip	and for Clark rate	50,000	Surry Swain	31,320	51,864	00,810	-
	aumin asst. to county manager. \$7,051 Stip	end for Clerk fole			22 740	40.067	25 144	
Graham Granville	44,270	78,094	44,917	Transylvania Tyrrell	32,718	49,067	35,144 33,999	\ \
Greene	county manager	70,094	110,44	Union			76,791	
Guilford	58,088	98,749	77,850	Vance	34,536	60,792	56,088	
Halifax	assistant to county manager	30,149	11,000	Wake	JT,UJU	00,792	94,220	
Harnett	assistant to county manager			Warren	35,806	57,459	42,760	
Haywood	county manager	 		Washington	33,408	48,348	39,672	
Henderson	32,721	50,681	45,903	Watauga	55,700	40,040	,00,012	
Hertford	32,318	50,081	43,260	Wayne	39,042	60,892	60,892	-
Hoke	02,010	50,034	-10,200	Wilkes	40,276	62,428	44,850	
Hyde	assistant to county manager			Wilson	assistant county manager	02,720	177,000	
Iredell	48,820	75,720	68,190	Yadkin	30,914	46,371	33,838	4
Jackson	34,440	67,527	45,444	Yancey	part-time in role	70,071	12,129	2,3
	- ',	01,021	,	Lancey	Part 4		,	
Also assistant to c	county manager							
	ve assistant to county manager							
Also personnel off	licei							



				Amount as	<u>; .</u>	Services	Departments
	Full-time			Compared	Reason	Covered by	Served by
Comments	Salary	Retainer	Fees	with Past	if Higher	Retainer	County Attorney
no data							ABCDEFGILMOPRSTU
2 assistants	38,302	16,800	47,237	normal		ac	X
		\$200/hr	99,310	normal		abcdef	ABCDEFGIKLMPQSTUVW
			110,545 ¹	normal		acde	ABCDFGIJLMNOPQRSTUVW
			no data				X
		-					ADODEEOUUKDTAAK
	vacant						ABCDEFGHIJKPTVW
no data		<u></u>					ABCDEFGHILMOSTUVW
		<u> </u>	142,818	normal		acdef	ABCDEFGHIJKLMOPTVW
		16,775		higher	5	be	ABCDEFIJKLMOPSTVW
no data							
<u> </u>		12,000	54,511	normal		acdef	ABCDEFGHIJKLMUVW
		7,200	13,682	normal		bcdef	X
1 deputy position	151,341						ABCDFGIJKLMNSTW
, aspat, position	101,011		43,105	higher	4	acde	ABCDEFHIKMT
no data			45,105	riigrici		acue	ADODLITIKWI
no data	105 277			normal			ADCDEECH IZI MODDTVAV
	105,377	-		normal			ABCDEFGHJKLMOPRTVW
asst.—2 positions	85,795						ABCDEFGHJKLMOPRTVW
		18,000	\$60-\$150/hr.	normal		acdef	ABCEFGHIKLMORVW
	140,300						ABCDEFGIJLMQTUVW
asst.—2 positions	106,583	<u> </u>					
			10,751	normal		а	ABCDEFGHIKMOPRSTUVW
	123,600						ABCDEFGHIJKLMOQTVW
assistant	31,620						
addictant	137,700						Y
aget 2 positions	75,567						X
asst.—2 positions	75,507						A DOCTOUZI MDV
	05.570	no data	no data			acde	ABCEGIKLMRV
	85,579	i					ABCDEFHIJKLMORUVW
		:48,000	no data	normal		ac	ABCDEFGHIJKLMPTV
			22,715	normal		acdef	ABCDEFHIKLPRSTUVW
			\$150/hr.	normal			Χ
	128,744						ABCDEFGHILMOSTVW
1 assistant	84,426	·····					
		18,000	23,171	normal		acde	ABCDEFIJKMOPSTUVW
		15,000	4,191	lower		a	I
		7,000	25,000	normal		acdef	
	470.040						ADODEFOLIIKI MODDOTI NAM
	179,242		366,405	no data		acdef	ABCDEFGHIKLMOPRSTUVW
	115,954	<u> </u>					ABCDEFGIJLMOSTVW
1 assistant	83,394						
		15,996	149,898	normal		acdef	X
	<u> </u>	no data	no data			а	ABCDEFHIJKLMOPSTUVW
	80,632						ABCDEFGIJLMOPQSTV
1 assistant	38,239	<u>i</u>			†		ABCDEFGHIJLMOPQRSTV
. addition	.00,200	60,000	63,852	normal		bcdef	ABCDEFGHIKLMOPSTVW
	 						
		4,800	153,890	higher	1	acdef	ABCDEFGHIKLMOPSTUVW
		6,000	20,318	normal		acdef	ABCDEFGIJKLMOSTVW
		39,747	-	normal		acdef	ABCDEFHIKLMPRTVW
			\$85-\$250/hr	normal		bcef	ABCDEFGIJKLMPRTVW
		6,000	97,550	normal		acdef	ABCDEFHIJLMOSTUVW
 	166,795	10,000	07,000	noma		uouoi	ABCDFGHJKLMNOVW
and 10 positions	82,173						APODI GLIOVEININO VV
asst.—10 positions	02,173	4.000	90.407	norme!			ACDECCHIIZI MODET! NAM
		4,800	80,407	normal		ace	ACDEFGHIJKLMOPSTUVW
	87,204						no data
	98,675						X
		no data	no data	normal			X
						acdef	ABCDEFGIJKLMORUVW
· · · · · · · · · · · · · · · · · · ·				normal			X
	·····						ABCDEFIKLMPTUVW
		iio uata	iio uala				ADODE INCIVIL TOWN
rtments Served by County Al	torn		no data no data no data no data	no data	no data no data normal no data normal no data no data normal no data normal no data normal no data normal	no data no data normal no data	no data no data normal no data normal no data no data normal no data normal normal normal normal no data normal

					Amount as		Services	Departments
		Full-time			Compared	Reason	Covered by	Served by
County	Comments	Salary	Retainer	Fees	with Past	if Higher	Retainer	County Attorney
Board of Commission		Galary	retainer	1 003	With Last	ii iiigiici	recuire	County Attorney
B. General Administratio	n!							
C. Tax Supervisor								
D. Tax Collector								
E. Sheriff								
F. Register of Deeds								
G. Public Health								
H. Social Services								
I. Board of Elections								
J. Public Library								
K. Recreation								
L. Planning M. Inspections								
N. Mental Health								
O. Emergency Medical S	Non-door							
	Services							
P. Public Works								
Q. Airport Authority							}	
R. Water System								
S. Economic Developme	ent 							
T. Veterans' Service								
U. Agricultural Extension V. Animal Control	1							
V. Animal Control								
W. Landfill								
X. All Departments								
Codes for Reason if High					<u> </u>			
	mplex business transaction				<u> </u>			
substantial increase in	salary or retainer		<u> </u>					
revaluation year								
4. unusual number of tax	foreclosures							
additional services req	uested by board of commissioner	s						
payments to more thar								
7. also serves as county	manager							
qualified candidate								
Codes for Services Cove								
	ar and special meetings of the boa	ard of commissioners						
	sioners' meeting only on request							
		oners and county department heads						
d. drafting ordinances an	d resolutions for commissioners							
e. preparation of routine I	legal documents (deeds, simple co	ontracts, etc.)						
f. preparation of legal adv	vertisements		<u> </u>					
······ ·								
1. contract				······				



County Salaries in North Carolina 2013


	Finance Director			Purchasing Agent	1	1	Acc	untant			Acco	ounts Payable	Technician	1	Payro	II Technician		
County	Min.	Max.	Actual	Min.	:Max.	Actual	No.	Min.	Max.	Actual	No.	Min.	Max.	:Actual	No.	Min.	Max.	Actual
Rutherford	;		vacant	n/a			1	35,648	53,047	37,001		n/a		-	2	27,806	41,894	33,919
Sampson	:			1 1	1	1	1 1	1	1		1							
Scotland	:60768	;85,872	62,292	38,760	54,768	37,560	1 1	40,548	57,288	42,600	4	25,860	39,972	28,347	1	:25,860	;36,540	27,852
Stanly	:60,641	:90,961	64,217	n/a	1	1	11	38,677	:58,017	41,009	3	:26,989	40,484	31,759		:n/a	:	
Stokes	:45.057	73,368	57,210	32,923	53,610	43,501	1	35,610	57,985	41,341	1	24,056	39,172	27,652	1	26,020	42,369	31,123
Surry	55,596	94.872	88.440	30,012	49,572	34,776	1 1	n/a	1		1	32,616	54.300	37,872	1	32,616	54.300	37.872
Swain	33,533	49,416	37,802	n/a	1		1 1	n/a	;		2	20,663	30,451	23,457	1	36,619	53,963	52,530
Transylvania	64,771	97,156	80,249	29,211	43,816	30,710		n/a			1	26,500	39,741	31,493	1	29,211	43,816	34,988
Tyrrell	county manager	T		n/a		~~~	7	n/a						21,111	see hu	ıman resources dire	ector :	
Union	93.246	139.870	130,000	50,174	75,260	52,153	12	38,413	63,033	44,346	1 15	29,409	57,620	38,496	2	:32,162	:52,747	38,419
Vance	:58,560	:103,560	86,700	in/a				n/a			1	:25,380	44,676	26,652	1	:31,632	:55,668	49,764
Wake	:79,400	135,100	105,629	64,750	110,250	99,307	10	37,000	63,000	47,997	17	25,500	43,100	35,962	1	32,750	:55,750	38,542
Warren	55,545	89.133	:79.236	n/a	1		1 1	n/a	1		3	24,234	38,889	26,917]1	26,719	42.875	:37.413
Washington	54,264	78,624	:68,000	n/a				n/a			1	n/a			11	n/a		
Watauga	67,585	104,756	:72,100	n/a				n/a			3	29,285	51,798	:30,733	1	33,419	51,798	:48,258
Wayne	81,165	128,590	94,127	45,196	70,490	49,888	2	43,044	67,133	44,671		n/a				;n/a	1	
Wilkes	44,612	:85.639	65,025	26.014	47.920	33.691	1 1	n/a	1	1	2	25,888	49.053	31,300	1 11	:35,702	:55.338	32,056
Wilson	67,812	114,672	81,612	n/a				n/a			1	32,052	54,204	44,664	1	42,480	71,760	47,196
Yadkin	assistant county manager	1	1	in/a		:	1 11	42,915	64,373	51,498	1	25,643	38,465	30,772		accounts payab	le tecnician	1
Yancey	32,277	48,258	42,840	n/a	1			n/a			2	part-time		\$11.22/hr	1	part-time	1	21,561
								:			1				1 1 1 1 1 1 1 1 1 1 1 1 1 1 1 1 1 1 1 1			
Also assistant	county manager			7	1						1							
	s purchasing agent			7				1										
Also serves as		1				:	1 1				1	:					1	
 Also facility m 		:				:	1					:			1			
Also serves as	assistant county manager	:		11		:					7				-			
	f general administration			1				·						···	11			

1/1/13		·												
		\												
		<u> </u>												
	Human Resource	,		Human Resources Analyst					Human Resources					
County		Max.	Actual	Title	_	Min.	Max.	Avg.	Title	No.		Max.	Avg.	\rightarrow
Alamance		\$86,932 80,590	\$73,500	analyst II	1	\$36,561	\$58,498	\$43,056	specialist		\$33,480	\$53,568	\$49,488	
Alleghany	finance director	80,590	73,010		<u> </u>	n/a					n/a n/a			
Alleghany		}			- 	n/a								
Anson	n/a	}			- -	n/a					n/a			
Ashe	n/a 44,751	62,419	47,026		- <u>i</u>	n/a					n/a n/a			
Avery			47,020			n/a			technician II		11/a 37,998	E2 107	37,998	
Beaufort	assistant county n	nanager				n/a			HR officer		37,998 44,602	53,197	44,602	
Bertie Bladen	n/a 42,184	53,434	42,184	admin. asst. III	- 14	n/a 30,915	39,849	39,849	HK Ollicei			65,840	44,002	
Brunswick	62,832	100,532	vacant	analyst	1	39,540	63,263	43,933	toohniolon		n/a 37,748	60.207	40.000	
DIUIISWICK	02,032	100,532	vacani	i <u>-</u>		50,290	80,464	61,317	technician		31,140	60,397	40,000	
Dunoombo	100 705	154 012	120 022	ben. prog. mgr.	1				toobnicion II		26 624	56,002	47,574	
Buncombe	100,705	154,013	139,023	analyst II	1	43,668	66,763	40,627	technician II		36,624	49,029	40,627	
Burke	58,669	90,939	65,274	'on a sigliot	1	part time		28,926	technician		32,061 part time	49,029	26,789	
Cabarrus		114,456	114,456	specialist analyst	2		66,916	61,744	technician		33,949	52,425	49,941	
Caldwell		114,400	114,400	ananyou		43,337	00,810	01,144	IEGIIIIGAN	1		JZ,4ZJ	45,54 I	
	42 92F	64 252	vacant	enocialist		37002	55504	37002			n/a			
Camden Carteret		64,252 96,306	vacant 80,000	specialist		37002	55504	37002	Jacobstant		n/a 31,151	49,852	33,500	
Caswell	00,191	90,300	60,000			n/a			assistant	2	31,131	49,002	33,300	
Catawba	71,512	110,952	89,452	'mamt analyst	1	46,087	71,513	49,527	specialist	3	34,402	53,352	39,373	
Calawba	71,512	110,952	09,432	mgmt analyst HR analyst		41,804	64,864	48,974	specialist		34,402	33,332	39,373	
Chatham	62,996	97,644	71,634	HR analyst	1 1	44,771	69,395	44,771			n/a			
Chatham	02,990	97,044	71,034	 	1		49,316	37,850			II/a			
Charakaa	41,952	69,342	56,761	benefits manager		31,817	49,310	37,850		-	n/o			
Cherokee Chowan	n/a	09,342	30,701			n/a n/a					n/a n/a			
	n/a				- 	n/a					n/a			
Clay Cleveland		88,494	vacant	analyst benefits/payroll		37,194	58,044	39,906	sr. technician		33,882	52,860	39,951	
Columbus		85,896	63,057	analyst benefits/payroll	- -	n/a	30,044	59,900	HR technician		22,527	45,052	25,496	
Craven		143,798	106,055	asst director		51,262	103,568	64,806	technician II		32,074	64,805	33,615	
Cumberland	assistant county n		100,000	consultant II	3	48,539	81,691	69,073	HR rep.		38,734	65,189	44,111	
Cumbenana	assistant county ii	lanagei		consultant I	2	44,353	74,646	64,012	technician II		35,348	59,490	39,052	
1		}		analyst I	1	42,399	71,357	vacant	technician I		30,805	51,845	35,377	
Currituck	55,226	76,664	60,938	ianalyst		n/a	11,001	·····	assistant		35,190	48,510	36,544	
Dare		101,080	70,000	HR specialist	3	29,385	47,017	43,586	aosistant		n/a	70,010	00,044	
Davidson		87,703	82,414	analyst II	1	39,661	59,493	47,267	technician III		35,925	53,888	38,116	
1		0.,.00	02,	a.a.yot	- 		50,100		technician II		32,612	49,005	33,280	
						 			technician I		29,657	44,485	31,620	
Davie	n/a				1	38817	60198	40758			n/a	11,100	0.,020	-
Duplin		81,221	72,122	HR supervisor	1	37,520	66,631	44,840	HR clerk		27,331	48,537	27,331	
Durham		152,739	133,077	sr. analyst	3	49,052	84,444		technician		33,043	56,885	37,693	
		,		analyst	4	40,261	69,307	47,428						
Edgecombe	45,637	79,081	50,704			n/a					n/a			
Forsyth		141,942	106,621	senior consultant	5	46,404	75,407	51,992	technician		29,990	48,733	37,988	
· · · · · · · · · · · · · · · · · · ·				consultant	1	38,404	62,407	45,406						
Franklin	46,943	67,090	58,359			n/a			technician I	1	29,670	42,390	30,412	
Gaston		112,944	99,927	analyst I	1	36,847	57,115	41,341	technician		29,356	45,504	38,772	
Gates	n/a	}				n/a					n/a			
Graham														
Granville	44,270	78,094	44,917			n/a					n/a			
Greene	n/a	}:::::		<u>-</u>		n/a					n/a			
Guilford	n/a			analyst	3	47,789	81,241	59,672	specialist		37,444	63,655	43,277	
				HRMS analyst	1	50,178	85,303	56,370	officer		43,346	73,688	45,590	
		1		Pos Mgt/ER		55,322	94,047	65,520						
Halifax	52,206	84,474	59,850	sr. analyst	2	35,081	56,949	42,531		-	n/a			
		<u> </u>	1	analyst		31,763	51,561	33,866		-				-
Harnett		 			Ţ	†								
Haywood	48,842	73,263	59,829	benefits spec. II	1	34,345	51,518	42,814			n/a		····	
Henderson		94,907		analyst	1	43,017	66,690	63,608	specialist		32,721	50,681	50,466	
Hertford	45,476	70,487	82,070 vacant			n/a					n/a			
		<u> </u>			+	-								
Hoke	5													
Hoke Hyde	n/a					n/a					n/a			1


	Human Resourc	es Director		Human Resources Analys	st				Human Resources T					
County	Min.	Max.	Actual	Title	No.	Min.	Max.	Avg.	Title	No.	Min.	Max.	Avg.	
	}	}	ļ						benefits specialist	1	32,570	50,516	32,570	
Jackson	56,100	109,994	vacant			n/a					n/a			
Johnston	67,062	113,835	87,031	sr. analyst	1	51,497	87,413	72,895	technician	1	36,213	53,449	36,213	
				analyst	0	49,280	83,651				1			
		·		generalist	2	46,127	76,600	52,654						
Jones	assistant to coun	v manager				n/a		1			n/a			
Lee	62,265	87,170	71,650	analyst	1	39,712	55,596	41,000	assistant	1	31,715	44,401	32,666	
Lenoir	54,602	96,351	48,176	analyst	<u>!</u>	37,814	66,728	vacant	technician III	1	31,468	55,529	39,299	
Lenon	34,002	30,331	70,170	anaryst		37,014	00,720	Vacant	technician II		28,707	50,657	38,608	
Lincoln	61,402	93,673	66,153	analyst	1	37,472	57,166	40,731	lecillician		n/a	30,037	30,000	
Lincoln	01,402	93,073	00,100								II/a			
M.B	40.000	70.070	45.040	specialist	1	33,947	51,789	35,677			00.070	45.070	200.050	
McDowell	48,282	70,972	45,942			n/a			HR assistant	1	30,870	45,376	33,258	
Macon	39,758	59,640	55,694			n/a			specialist	1	32,710	44,065	40,888	
Madison	n/a	.}				n/a					n/a			
Martin	n/a					n/a					n/a			
Mecklenburg	107,442	141,017	143,032	consultant	12	44,237	58,061	55,840	specialist	7	35,116	46,090	43,161	
Mitchell	45,795	65,421	57,777			n/a					n/a			}
Montgomery	38,124	61,092	41,076			n/a					n/a	I		}
Moore	57,634	90,485	71,050		1	39,009	61,244	55,920	technician II	2	30,565	47,987	36,118	
Nash	68,225	109,160	90,867			n/a			specialist	1	33,915	54,264	41,017	
		1				1	1		technician	1	29,848	47,757	36,683	
New Hanover	93,674	143,716	100,344	sr. analyst	2	58,675	89,977	75,439	technician	2	32,365	49,691	28,667	
		1	1	analyst	1	49,442	75,858	52,025			1/			
Northampton	49,009	86,481	65,909			n/a			technician	1	27,290	48,156	27,971	
Onslow	70,196	112,314	91,000			n/a			technician III	3	30,804	49,287	37,592	
Orange	80,994	132,071	107,100	analyst	1	40,570	66,151	48,423	technician I	1	34,984	57,043	45,536	
Pamlico	33,000	56,546	35,337	alialyst		n/a	00,131	140,423	lecilliciani		n/a	37,043	45,550	
	35,025	49,036	42,534			n/a					22,365	31,311	24,923	
Pasquotank									accounting clerk					
Pender	54,117	86,588	64,000			n/a			technician		30,135	48,215	37,307	
Perquimans	clerk to the board					n/a					n/a			
Person	56,081	86,926	58,885	HR specialist		34,625	53,669	36,356			n/a			
Pitt	76,868	121,492	96,102	analyst I		41,789	66,048	51,327			n/a			
Polk	n/a	ļ				payroll technician					see payroll to			
Randolph	66,040	101,691	70,304	benefits coord.	1	40,539	62,421	50,149	technician	1	30,243	46,592	30,243	
Richmond	54,412	79,181	68,794			n/a					n/a			
Robeson	59,221	73,434	68,696	benefits spec.	1	34,356	42,601	38,478	. i . i		n/a			
			ļ	recruiting spec.	1	34,356	42,601	38,478						
Rockingham	assistant county	manager		analyst	2	43,578	65,367	53,060	specialist II	1	33,468	50,201	53,060	
Rowan	64,983	103,154	78,714	analyst II	1	46,057	73,114	55,794	benefits spec.	1	37,835	60,063	39,545	
	}								specialist I	1	29,589	46,966	34,801	
Rutherford		1									1			
Sampson		ļ	·····				-				·			
Scotland	n/a	1		manager	1	38,760	54,768	41,736	personnel tech.	2	25,860	39,972	28,923	
Stanly	52,987	79,481	67,802	coordinator	1	29,530	44,295	31,000	1 1		n/a	1		
Stokes	clerk to the board					n/a	+::: :== *				n/a			
Surry	48,444	82,524	66,816			n/a	+		technician	1	30,012	49,572	31,944	
Swain	70,777	,UZ,UZ	00,010				+		toonnolan		30,012	70,012	01,044	
Transylvania	58,760	73,444	68,382	analyet		24,024	36,055	26,979			n/a			
	JU, 1 UU	, 3,444	26,344	analyst			30,000	20,518			n/a n/a			
Tyrrell	00.424	400.050		- Inches		n/a	00.004					50.404	44.000	
Union	68,434	102,650	96,328	classification & comp.	1	40,176	60,264	57,738	employ. coord.	1	33,622	50,434	41,832	
									benefits spec.	1	35,165	52,747	47,278	}
Vance	53,628	94,404	61,224			n/a			finance/tech	1	28,392	50,976	32,664	
Wake	87,750	149,250	122,700	consultant	7	39,200	66,750	55,071	technician	6	25,500	43,100	34,483	
Warren	47,982	76,997	65,473			n/a			technician	1	25,446	40,832	28,000	
Washington	n/a			HR manager	1	30,612	44,280	34,728			n/a			
Watauga		}									1			
Wayne	81,165	126,590	89,591			n/a			admin asst.	2	27,746	43,276	30,151	
Wilkes	26,014	54,619	44,849			n/a			1 1		n/a			
Wilson	n/a			HR coordinator	1	†	1	58,656	personnel tech.	1	ţi		40,524	
Yadkin	assistant county	manager			-	n/a			F		n/a			
		ounty manager				n/a					n/a			

TARI F VIII PI ANN	IING DIRECTOR, COUNTY PLANNER, P	I ANNER AND SENIOR	PI ANNER			<u>-</u>							·····	
1/1/13	ing birector, coontractanter, r	LAMILK, AND SEMIOK	FLANNEN											
County	Planning Director Min.	Max.	Actual	County Planne Min.	Max.	Actual	Planner No.	Min.	Max.	Ανα	Senior No.	Planner Min.	Max.	Actual
County Alamance	\$43,599	\$69,758	\$55,252	n/a	Wax.	Actual	1	\$34,986	\$55,979	Avg. \$37,000	NO.	n/a	ividx.	Actual
Alexander	n/a	777,77	(***,***	37,483	51,671	41,374		n/a	777,7	***,***		n/a		-
Alleghany	n/a			32,060	48,089	32,060		n/a				n/a	1	
Anson	in/a			n/a				n/a				n/a		
Ashe	41,838	59,118	43,956	n/a				n/a				n/a		
Avery	46,551	64,914	56,075	n/a			}	n/a				n/a		
Beaufort	n/a		52,939	n/a			}	n/a				n/a		
Bertie Bladen	50,608 44,688	74,706 56,605	52,939	n/a n/a				n/a n/a				n/a n/a		
Brunswick	73,582	117,731	101,872	n/a				43,124	68,998	52,781		n/a		
Buncombe	assistant county manager	117,731	101,072				1	36,624	56,002	44,326	6	49 792	76,189	65,572
Burke	58,669	90,939	60,000	n/a n/a			1	36,016	55,824	38,307		n/a		
Cabarrus	77,859	120,186	77,859	n/a			1	41,290	63,723	43,146	1	47,785	73,766	49,586
Caldwell														
Camden	57,403	86,105	57,403	n/a				n/a				n/a		
Carteret	60,191	96,306	64,389	n/a			1	34,213	54,742	34,214		n/a		
Caswell														
Catawba	68,103	105,675	101,220	n/a			1	39,817	61,781	46,752	1	46,087	71,513	53,120
Chatham	69,453	107,652	78,030	n/a			1	47,008	72,863	47,008		n/a		
Cherokee Chowan	n/a :34,061	60,633	waant	n/a n/a				n/a n/a				n/a n/a		
Clay	n/a	,00,033	vacant	n/a				n/a n/a				n/a		
Cleveland	54,090	84,426	84,426	n/a			1	37,194	58,044	41,814		n/a		
Columbus	n/a		04,420	38,311	77,867	48,960		n/a	00,044	71,014		n/a		
Craven	71,179	143,798	137,213	n/a		1-,500	1	38,695	78,172	41,525	1	42,495	85,856	45,605
Cumberland	76,454	128,672	97,478	n/a			12	42,399	71,357	47 183	:6	48,539	81,691	66,743
Currituck	n/a			n/a			12 5	33,370	53,711	41,930	6 2	47,941	66,465	55,290
Dare	69,517	111,228	81,786	n/a				n/a				n/a		
Davidson	64,375	96,563	80,610	n/a n/a			1	39,661	59,493	50,455	1	n/a		
Davie	52,019	80,670	60,082				1	33,532	52,001	35,243		n/a		
Duplin	n/a			53,589	95,163	55,753		n/a				n/a		
Durham	n/a			n/a				n/a				n/a		
Edgecombe	47,916	83,035	54,571	n/a				29,416	50,976	31,297		34,053	59,012	37,359
Forsyth Franklin	n/a 64,773	92,532	71,454	n/a n/a			}	n/a 39,062	55,832	42,181		n/a 42,842	61,204	50,145
Gaston	72,864	112,944	98,143	n/a				n/a	55,632	42,101	1	54,401	84,325	70,526
Gaston	49,333	63,896	49,832	n/a				n/a				n/a	104,323	70,520
Graham	143,000		49,002	11/4								- IVa		
Granville	42,166	74,379	61,618	:n/a			1	31,470	55,514	45,353		n/a		
Greene	n/a			n/a				n/a				n/a		
Guilford	85,822	145,897	95,310	² n/a		1	2	41,282	70,179	41,282	2	45,513	77,372	47,821
Halifax	52,206	84,474	62,898	n/a				n/a				n/a		
Harnett									i i					
Haywood	48,842	73,263	70,363	n/a			1	37,505	56,259	46,728		n/a		
Henderson	65,930	98,729	83,420	n/a			2	38,240	59,300	41,096	1	41,379	64,155	49,228
Hertford	n/a			n/a				n/a				n/a		
Hoke Hyde	42,343	62,506	51,700	n/a			}	n/o				n/a		
lredell	63,942	99,175	81,238	n/a n/a				n/a 38,989	60,472	45,964	3	n/a 42,658	66,136	55,171
Jackson	56,100	109,964	85,029	n/a				32,800	64,311	vacant		n/a	00,100	33,171
Johnston	64,177	108,931	69,014	n/a			1	39,546	58,370	40,639	0	47,159	80,050	
Jones	n/a			n/a				n/a	,0.0			n/a		
Lee	;n/a			n/a		·		n/a			1	n/a	·	
Lenoir	n/a			n/a				n/a			7	n/a		
Lincoln	61,402	93,673	74,904	55,627	84,863	74,949	2	35,666	54,411	41,920		n/a		
McDowell	n/a			41,592	61,139	51,378		n/a			4	n/a		
Macon	43,834	65,752	58,579	31,152	46,727	39,452		n/a				n/a		
Madison	 		46,606	n/a				n/a			<u> </u>	n/a		
Martin	n/a			n/a				n/a				n/a		
Mecklenburg Mitchell	n/a n/a			n/a n/a			}	n/a n/a				n/a		}
	n/a n/a			n/a 45,396	72,720	wacont		n/a n/a				n/a n/a		
Montgomery Moore	63,542	99,761	74,215	n/a	12,120	vacant	5	39,009	61,244	49,692				
Nash	68,225	109,160	73,286	n/a			1	40,735	65,176	47.719		n/a n/a		
New Hanover	93,674	143,716	111,350	n/a			2	49,442	75,858	47,719 49,864	1	55,104	84,515	69,837
Northampton	42,335	7,476	50,321	n/a n/a n/a				n/a				55,104 n/a		
Onslow	70,196	112,314	80,000	n/a			2	37,478	59,965	44,937		In/a		
Orange	:80,994	132,071	110,564	n/a n/a			1	40,570	66,151	45,587	3	57,323	93,470	63,343
Pamlico	n/a						1	34,651	61,536	45,587 vacant		57,323 n/a		
Pasquotank	41,356	57,898	49,630	n/a				n/a				n/a		
Pender	62,648	100,236	62,648	n/a			1	38,460	61,536	43,500	1	42,402	67,844	46,163


	Planning Director	:		County Plan	ner		Pla	nner	·			Senio	Planner		
County	Min.	Max.	Actual	Min.	Max.	Actual	No		Min.	Max.	Avg.	No.	Min.	Max.	Actual
::: ?							1	1	34,885	55,815	34,885				
erquimans	n/a			40,217	60,902	56,588			n/a			1 :	n/a		
erson	51,750	80,213	63,492	n/a					n/a				n/a		
itt	80,559	127,323	101,841	n/a			3	III	48,098	76,022	54,330		n/a		
	!						2	II	43,794	69,216	37,310				
	:						2		39,875	63,021	43,053				
olk	32,472	53,209	40,553	n/a					n/a				n/a		
andolph	62,899	96,845	79,456	44,699	68,827	47,736			n/a				n/a		
ichmond	42,217	68,794	61,156	n/a					n/a				n/a		
tobeson	54559	67653	67653	n/a					n/a				n/a		
Rockingham	59,249	88,872	vacant	n/a			1		36,512	54,768	37,608	1	38,108	57,163	39,728
owan	61,865	98,209	72,770	n/a			1		36,016	57,182	40,135	1	43,847	69,605	45,828
utherford															
ampson	;														
cotland	:n/a			n/a					n/a				n/a		
stanly	50,657	75,987	66,891	n/a					n/a			1	35,351	53,026	46,976
tokes	41,659	67,835	54,498	n/a					n/a				n/a		
urry	48,444	82,524	58,164	32,616	54,300	38,798	3		n/a				n/a		
wain															
ransylvania	n/a			n/a					n/a				n/a		
/rrell	n/a			:n/a					n/a			7	n/a		
Inion	74,739	112,108	105,267	n/a					n/a			2	50,174	75,260	61,264
ance	58,560	103,080	58,560	:n/a					n/a				n/a		
/ake	71,600	121,900	93,189	n/a		·····	1		39,200	66,750	49,385	2	48,100	82,000	63,468
Varren	47,982	76,987	66,118	37,597	60,334	51,286			n/a			7	n/a		
/ashington	n/a			n/a					n/a				n/a		
/atauga						1	7					7		1	
/ayne	49,828	77,715	60,711	n/a					n/a			1	26,425	41,214	31,411
likes	31,131	59.763	56.684	n/a			1		32,945	51,065	35,549		n/a		
ilson	48,852	82,596	70,256	n/a			1		29,208	49,344	32,220	-11	n/a		
adkin	49.404	74.106	54,344	n/a			1		33,960	50.940	33.960		n/a		
ancev	n/a			part-time		25.507			n/a				n/a		




	Information	Technology Direc	tor	Systems A	Administrator			PC Consultant		;	
County	Min.	Max.	Actual	No.	Min.	Max.	Actual	No.	Min.	Max.	Avg.
Mitchell	n/a				n/a				n/a		
Montgomery	43,476	69,684	49,289		n/a				n/a		
Moore	57,634	90,485	90,188	2	43,008	67,522	48,787	2	37,152	58,329	44,043
Nash	68,225	109,160	75,000		n/a			2	40,735	65,176	42,964
New Hanover	93,674	143,716	135,237	3	49,442	75,858	50,260	6	41,621	63,814	47,556
Northampton	n/a			1	38,400	67,760	39,359		n/a		
Onslow	70,196	112,314	95,090	5	45,598	72,957	54,734		n/a		
Orange	80,994	132,071	102,025	2	51,931	84,680	59,140	2	42,622	69,501	53,854
Pamlico	n/a				n/a				n/a		
Pasquotank	40,090	56,126	49,773		n/a				n/a		
Pender	n/a			1	38,460	61,536	42,000	1	31,641	50,626	31,641
Perquimans	n/a				n/a				n/a		
Person	63,266	98,062	74,472	1	47,753	74,018	56,872	2	39,061	60,545	40,038
Pitt	assistant cou			1	66,782	105,550	82,504	3	41,789	66,048	47,623
Polk	39,470	64,676	45,773		n/a			1	25,442	41,690	30,243
Randolph	66,040	101,691	70,307	1	44,699	68,827	55,247	4	36,774	56,618	41,642
Richmond	54,412	79,181	68,794		n/a				n/a		
Robeson	43.680	54.163	45.427	2	42.125	52.236	50.551	2	39,019	48.383	43.701
Rockingham	67,673	101,510	83,860	1	43,578	65,367	54,354		n/a		
Rowan	75,310	119,555	114,386	1	58,895	93,496	81,840	4	31,079	49,336	32,811
Rutherford									-		
Sampson									1		
Scotland	44,364	62,676	50,184	1	25,860	36,540	26,508	1	25,860	36,540	26,508
Stanly	52,987	79,481	66,145	1	42,318	63,477	52,143			1	1
Stokes	43,325	70,549	56,678		n/a			2	n/a 31,656	51,547	41,413
Surry	46,224	78,660	vacant	1	38,796	65,208	58,164	3	31,320	51,864	36,556
Swain	1.2,==:							-	1		
Transylvania	55,952	83,928	69.494	1	43,846	65,769	55,963	1	36,067	54,100	38,100
Tvrrell	n/a				n/a				n/a		
Union	78,128	117,192	100,727	1	43,921	65,882	57,107	2	36,762	55,142	43,946
Vance	51,324	90,336	70,380		n/a				n/a		1 - 1 - 1 - 1 - 1 - 1 - 1 - 1 - 1 - 1 -
Wake	97,000	165,000	145,000	19	43,500	74,000	54,852	23	37,000	63,000	46,908
Warren	41,451	66,515	vacant 1		n/a				n/a		
Washington	n/a			1	27,804	40,236	39,276		n/a		
Watauga											
Wayne	81,165	126,590	87,406	5	35,412	55,231	41,240		n/a		
Wilkes	40,770	78,288	58,119	1	31,131	59,763	47,664		n/a		
Wilson	56.244	95,052	88.272	1	44.508	7.528	57.624	2	33,588	56,808	43.092
Yadkin	51,762	77,643	56,699	·	n/a			-	n/a		
Yancey	30,740	45,457	38,760		n/a				n/a	<u> </u>	
									†		
									1		
1. also GIS administrator									1		
2. network analyst									1		
3. web technician									-;		



	Tax Administrator		{	Tax Assessor			Tax Collector			Property/Revaluation Appraiser				
ounty	Min.	Max.	Actual	Min.	Max.	Actual	Min.	Max.	Actual	Class	No.	Min.	Max.	Actual
		7					1			real estate appraiser	2	33,947	51,789	35,688
cDowell	n/a			48,282	70,972	52,668	43,716	64,252	45,942	real property appraiser	3	29,370	43,171	29,370
acon	61,677	92,516	80,340	n/a			34,345	51,517	42,932	appraiser	3	28,256	42,383	35,319
		1					· · · · · · · · · · · · · · · · · · ·			prop transfer tech	1	26,910	40,366	33,638
ladison		1	50,500	· · · · · · · · · · · · · · · · · · ·		53,061	†		35,795	real property appraiser	1			29,000
lartin	n/a	1		42,297	67,619	50,864	35,486	56,730	42,230			n/a		
/lecklenburg	83,200	109,200	120,397	n/a			n/a			real property appraiser IV	12	49,098	64,441	62,625
		1					+			real property appraiser I	1	31,924	41,900	40,998
/litchell	n/a	f		49,530	70,758	55,917	42,339	80,485	47,420			n/a		
Aontaomon/	45,396	72,720	56,112	n/a		00,011	: :n/a	00,400		toy appraisor	}	38,124	61,092	42,600
lontgomery loore	58,100	94,700	94,693	n/a			in/a			tax appraiser real property appraiser		33,697	52,905	39,554
		34,700	(34,055	65,100	104.160	00 510					}		78,619	64,149
lash	n/a	ļ		05,100	104,160	86,516	n/a			real prop appraiser supv		49,137		
,,	89,914									real property appraiser	}1	37,089	59,342	45,421
lew Hanover	89,914	137,918	100,929	n/a			67,309	103,149	68,656	appraiser zone 2	2	36,650	56,202	48,142
		ļ		L						appraiser zone 1	6	35,214	54,018	39,315
Iorthampton	54,032	95,345	67,477	n/a			31,591	55,747	32,380	chief tax appraiser	<u>{1</u>	31,591	55,747	44,637
	<u>_</u>		}	l			i			tax appraiser	{1	30,087	53,092	34,040
nslow	70,196	112,314	80,518	n/a			n/a		1	tax appraiser	6	32,037	51,269	41,097
range	80,994	132,071	108,000	n/a	i		n/a			chief tax appraiser	1	57,323	93,470	68,850
		1	7				: :			appraiser I	2	38,615	62,965	39,981
amlico	44,227	78,542	48,829	n/a			n/a			appraiser	1	27,148	48,209	vacant
Pasquotank	47,686	67,827	56,502	n/a			n/a n/a			appraiser	1	27,429	38,401	32,916
ender	n/a	1-7	·	54,117	86,588	55,199	51,540	82,464	58,143	tax appraiser	1	33,223	53,157	37,000
erquimans	40217	60902	43283	n/a			; ;n/a			\	{	n/a		
erquimans	60,774	94,200	75,743	n/a	· 		36,045	55,869	37,847	property revaluation manager	{	47.753	56,869	37,847
		34,200		}				00,000	101,041			28,323	43,900	33,592
	76,868	121 102	86,464	55,827	83,494	68,396	52,827	83,494	59,422	senior appraiser	}!		43,900	33,392
olk		121,492	00,404				32,472	53,209	38,599	appraiser II	}	n/a 35,800		
	n/a			43,516	71,306	57,097		53,209	38,599		}1		58,662	46,973
tandolph	66,040	101,691	72,114	tax administrato	r		tax administrator			real property appraiser III	11	40,539	62,421	57,907
		1		<u> </u>						real property appraiser I	2	36,774	56,618	39,437
Richmond	43,061	62,618	51,931	n/a			39,188	57,033	43,061	appraiser	3	29,588	57,033	43,061
Robeson	88,748	110,048	88,748	n/a			32,801	40,675	36,737	division manager	2	45,235	56,090	54,281
	1	1	3						· ·	appraiser	7	35,910	42,601	40,220
Rockingham	67,673	101,510	81,500	43,578	65,367	43,579	34,976	52,464	41,723	appraiser supv.	1	51,944	77,916	52,823
		1					***************************************			appraiser I	1	33,468	50,201	33,468
Rowan	71,696	113,816	110,596	n/a			n/a			real & personal property mgr	1	50,819	80,673	62,175
				ļ			÷			appraiser I	4	34,293	54,437	39,405
Rutherford		·												
Sampson		· 		·				·		}				
Scotland	50.772	71.736	58,872	n/a			37,056	52,356	37.056	appraiser		37,056	52.356	37,056
		11,750	00,072	100			107,000	52,550		coordinator		32,376	45,756	34,020
Na		00.400	50.400		}				}		{:	42,318		
Stanly	55,424	83,138	58,188	n/a	}		in/a		}	real property appraiser supvr.			63,477	54,054
	-	1		ļ						real property appraiser	3	30,921	46,333	39,527
tokes	45,057	73,368	55,764	tax administrato	r :		tax administrator			real estate appraiser I	1	26,020	42,369	30,815
Surry	48,444	82,524	65,208	n/a			35,532	59,520	40,476	revaluation project manager		40,476	68,340	56,892
		1					.1			real estate appraiser II	2	31,320	51,864	35,532
Swain		1	}	L	1	1	.1							
ransylvania	64,771	97,156	84,616	n/a			n/a			asst. tax assessor	1	46,030	69,056	58,241
		}	}				1			property appraiser II	2	29,211	43,816	30,499
yrrell		1	41,407	n/a			n/a					n/a		
Inion	71,518	107,277	102,423	57,334	86,000	72,488	54,855	82,284	62,830	senior appraiser	2	40,176	60,264	45,497
/ance	56,040	98,640	72,432	n/a			n/a					n/a		
Vake	87.750	149,250	124.530	n/a			i in/a			senior appraiser	3	43.500	74.000	58.009
	31,100	1.10,200	724,000	11/4						appraiser	<u>-</u>	37,000	63,000	48.727
Varren	52.900	84.889	vacant	n/a		-	n/a			appraiser	5	n/a	03,000	70,121
	39,924	59,268	48,612	29,664	35,244	30,432		35,244	20.422					
Vashington	39,924	59,∠68	48,612	29,004	35,244	30,432	29,664	35,244	30,432		}	n/a		
/atauga		4		ļ			<u> </u>			ļ		{		
Vayne	57,683	89,965	83,542	n/a			n/a			chief appraiser	<u>}1</u>	47,456	74,015	55,034
		1	}							appraiser	[1	33,726	52,601	37,227
Vilkes	42,658	81,879	63,707	n/a			: in/a			real property appraiser	4	30,401	47,122	36,921
Vilson	56,244	95,052	73,404	n/a			in/a			real property appraiser supvr.	[1	35,220	59,556	38,808
			7				1 1			tax appraiser	1	32,052	54,204	32,832
/adkin	51,762	77,643	66,566	n/a			n/a			tax appraiser	1	39,073	58,610	54,626
'ancey	33,891	50,667	40,803	32,277	48,259	40,803	27,882	41,684	33,046	tax appraiser	1	26,555	39,699	29,974
		1,00.	,0,000	,			÷			appraison			00,000	
		}	{	·			÷			·				
			1											1



	Property Mapper			{	-	Busin	ess Personal Pr	operty Appraiser		Tax Cus	tomer Service R			Tax Tec			
County	Class	No.	Min.	Max.	Avg.	No.	Min.	Max.	Avg.	No.	Min.	Max.	Avg.	No.	Min.	Max.	Avg.
lash			:n/a	}		11	32,501	:52,202	34,949	7	24,125	38,600	28,048	1	n/a	1	
New Hanover	tax mapper	2	32,365	49,691	39,302		:n/a				n/a		{	·	n/a		
Vorthampton			:n/a		{		n/a			4	22,451	39,618	24,052		n/a		
Onslow	property mapper	3	30,804	49,287	40,947	2	30,804	49,287	36,027	3	23,409	37,454	29,891	5	30,804	49,287	35,727
Orange	GIS mapper II	1	34,984	57,043	40,410	1	44,781	73,020	54,060	3	30,165	49,190	31,181	3	33,297	54,293	35,034
	GIS mapper I	3	31.693	51.678	34.813									·			
Pamlico			:n/a			2	23,284	41,347	32,847	2	23,284	41,347	25,540	†	n/a		
Pasquotank			n/a				n/a			8	19,833	36,628	27,285	-	n/a		
Pender	tax mapper	2	27.333	43,733	30.662	1	28,700	45.919	30.732	4	26,031	41.650	26.096	 	n/a		
Perguimans	mapper	1	33,723	51,070	36,295		in/a	10,010	- 100,102	5	28,701	43,465	34,390	+	n/a		
Person	land records spec.		30.692	47.573	34,652	1	34,625	53,669	36,901		26,135	40,510	27.444	·	28,323	43.900	33,342
Pitt	ilana rossias spes.		n/a			1	41,789	66,048	52,246	4	26,148	41,328	27,121	+ -	n/a	+10,000	00,012
Polk			n/a				!n/a	,00,040	1	2	23,078	45,963	27,121	3	23,078	45,963	30 484
Randolph	GIS spec/mapper		33.342	51,355	40,435		35,027	53,934	41,392		27,435	42,245	27,888	i	35,027	53,934	30,484 36,858
Richmond	GIO specifiappei		n/a	31,333	40,433	2	23,415	34,049	31,728	6	21,308	31,013	25,073	3	20,344	29,588	21,140
Robeson	division manager		45,235	56,090	50,662	2	34,356	42,601	41,227		25,032	31,040	27,034	i ²	n/a	29,500	21,140
NODESUII	mapper	!	31.248	38.747	37,497	<u>2</u>	34,330	42,001	41,221		25,032	31,040	21,034				
Da akia ah am	inappei			30,747	31,491		40.570		42 570								
Rockingham			n/a 31,079	49,336	38,580		43,578 34,293	65,367 54,437	43,579 41,536		n/a 22,039	38,580	27,044		n/a n/a		
Rowan	sr. mapper		31,079	49,330	30,500		34,293	54,437	41,536	9	22,039	30,300	27,044		li/a		
Rutherford				}													
Sampson				00.070										·· 			
Scotland Stanly	mapper	1	28,296 n/a	39,972	30,468	1	33,684 28,231	47,856	35,580 37,697	6	23,640	34,932	26,038	1	24,720	34,932	27,288
				}	}			42,346				35,374	27,289				27,386
Stokes	app tech II		26,020	42,369	30,208		26,020	42,369	29,613		n/a			J	23,131	37,665	26,065
Surry	land records mgr.	1	34,020	56,892	42,228	1	28,728	47,328	33,300	8	23,544	37,872	26,264	i	n/a		
Swain																	
Fransylvania	mapper	1	26,500	39,741	34,286	1 1	26,500	39,741	35,350	4	22,893	34,339	27,803	ļ	n/a		
yrrell	i		in/a	}			n/a			2			42,512	I	n/a		
Jnion	GIS senior specialist	1	40,176	60,264	43,651	3	32,162	48,244	35,592	2	25,745	38,618	25,875	1	28,113	42,171	33,147
/ance			n/a			.1	n/a			3	23,244	40,908	24,524	2	26,532	46,680	31,422
Nake	mapping supv.	2	48,100	82,000	53,629	3	43,500	74,000	58,009	36	28,700	49,000	35,048	36	28,900	49,000	35,048
	mapping technician	7	28,900	49,000	42,720					}							
Varren			n/a				n/a			2	23,080	37,034	23,080	tax custo	omer service rep	resentative	
Vashington			n/a	1			n/a			2	22,224	32,160	23,340		n/a		
Vatauga												· · · · · · · · · · · · · · · · · · ·					
Vayne	sr. mapper	1	33,726	52,601	36,319	1	30,590	47,710	33,766	4	22,827	35,602	22,827	7	n/a		
	mapper	1	26,425	41,214	26,425									1		1	
Vilkes	GIS map specialist	1	28,054	43,484	31,240	1	28,054	43,484	31,783	1	n/a			3	23,889	37,028	25,778
Vilson			:n/a			1	36,900	62,364	41,712	6	26,592	44,976	30,258	1	n/a		
/adkin			n/a			:1	25,643	38,465	28,559		n/a				n/a		
/ancev			n/a				n/a				n/a			1	n/a		




	GIS Administrat	or			GIS Analyst				GIS Techn	ician		
County	No.	Min.	Max.	Actual	No.	Min.	Max.	Avg.	No.	Min.	Max.	Avg.
ladison		n/a			1			44,835		n/a		
1artin		n/a				n/a				n/a		
1ecklenburg	1	46,960	61,635	65,722	5	52,155	68,454	64,230	15	31,924	41,900	40,939
Mitchell		n/a				n/a			1	29,748	40,707	29,748
Nontgomery		n/a				n/a			1	27,468	44,068	33,432
loore	1	57,634	90,485	82,985	3	40,959	64,306	44,868		n/a		
lash	1	49.137	78.619	55.539	1	38.869	62,190	59.567	1	31,146	49,834	39,646
lew Hanover		n/a				n/a				n/a		
lorthampton	1	31,591	55,747	48,069		n/a			2	24,753	43,679	30,922
Onslow	1	49,319	78,910	73,455		n/a			3	30,804	49,287	41,427
)range	1	57,323	93,470	80,919	1	47,048	76,715	64,087	2	40,570	66,151	50,719
Pamlico	1	27.148	48.209	42.810		n/a	70,713	04,007	1	22.826	40.145	24,823
Pasquotank	4	40,090	56,126	51,522		n/a			1	26,163	36,628	29,155
Pender		44,522	71,236	48,517		n/a				n/a	30,020	28,100
Perquimans		n/a	11,230	40,017		n/a				n/a		
		n/a n/a			1	45,872	71,102	53,616	1	31,951	49,524	43,884
Person Pitt		n/a 60,807	96,102	80,559			/ 1, 102	00,010			49,524	43,004
	} 1		90,102	00,559		n/a				n/a	50.074	25.004
Polk		n/a	20 404			n/a	50.010	45 400		30,925	50,674	35,864
Randolph		40,539	62,421	52,605	1	36,774	56,618	45,490		35,027	53,934	35,984
Richmond		n/a				n/a			1	28,232	41,082	33,247
Robeson	1	45,235	58,090	54,281		n/a			1	35,910	44,528	43,092
Rockingham	1	45,496	68,248	50,454		n/a			2	34,976	52,464	41,426
Rowan	1	43,847	69,605	52,852	1	39,740	63,090	42,370		n/a		
Rutherford												
Sampson												
Scotland		n/a				n/a				n/a		
Stanly	1	44,264	66,397	46,956		n/a			1	32,310	48,465	34,418
Stokes		see tax admi	nistrator		1 1	28,143	45,826	34,000		n/a		
Surry	1	35,532	59,520	43,188	1	32,616	54,300	37,872	1	30,012	49,572	vacant
Swain						3						}
ransylvania		n/a				n/a				n/a		
yrrell		n/a				n/a)	1	also asst. ta	collector	5,744
Jnion	1	43,921	65,882	57,107	2	40,176	60,264	47,315		n/a		
/ance	1	37,716	66,372	38,472		n/a				n/a		
Vake	1	79,400	135,100	116,340	6	52,900	90,100	67,772	7	28,900	49,000	42,720
Varren	see IT director					n/a				n/a		
/ashington	1	34,332	49,680	36,996		n/a				n/a		
/atauga		T										
/ayne	1	43,044	67,133	52,444		n/a				n/a		
/ilkes	1	38,690	59,970	43,374		n/a				n/a		
/ilson	 	n/a		\(1.2.2.1.1.1.1.1.1.1.1.1.1.1.1.1.1.1.1.1	1	35,220	59,556	36,900	1	32,052	54,204	35,880
adkin	1	37,285	55,928	42,627		n/a		00,000		n/a		
ancey	 	27.882	41.689	31.472		n/a				n/a		
шносу		21,002	41,000	01,412		a				li/a		}

		7		;	7	;								
1/1/13				+									+	
	Library Director			Ť	Public Health			1	Social Service					
County	Min.	Max.	Actual	Counties	Min.	Max.	Actual	Counties	Min.	Max.	Actual	Counties		
Alamance Alexander	\$56,778 45,670	\$90,844 62.957	\$65,100 46,812	2		\$129,191 93.459	\$102,500 91,179	1	\$64,793 67,797	\$103,669 93.459	\$85,644 86.786	1		
Alleghany	n/a	02,937	40,012	 -	see Wautaga	93,459	91,179		57,575	86,381	57,575			
Anson	n/a				:n/a				55,743	82.288	68,530			
Ashe	see Wautaga				see Wautaga				79,317	112,074	109,341	1		
Avery	regional system			†	regional systen	' 1			52,364	73,022	60,075	1		
Beaufort	n/a	1		·		90,956	77,963	1	64,969	90,956	81,081	1	1	 ~~~~~~~
Bertie	n/a				see Pasquotan				vacant					
Bladen	47,192	59,774	53,481	1		74,048	74,048	[1	58,459	74,048	71,450	1		
Brunswick	62,832	100,532	99,449			129,199	118,091	1	78,958	129,199	vacant	1		
Buncombe	96,382	147,427 82,481	132,716			154,013	133,925		109,991	168,303	153,896	1		
Burke Cabarrus	53,214 74,147	114,455	59,237 83,344		67,917 n/a	105,273	70,000		67,917 85,828	105,273 132,494	72,055 109,543	1		
Caldwell		114,455	03,344		ilia	}			05,020	132,434	109,545			
Camden	see Pasquotank				see Pasquotan	k			no data					
Carteret	n/a					110,679	102,195	1	69,174	110,679	87,316	1		
Caswell					1								1	
Catawba	68,103	105,675	84,565	1	78,845	122,328	110,668	1	86,931	134,869	126,550	1		
Chatham	62,996	97,644	70,240	1		118,686	95,146	1	76,752	118,688	91,901	1		
Cherokee	n/a					95,671	81,600	1	57,255	95,671	66,300	1		
Chowan	see Washington				see Pasquotan	K	73,914				77,197			
Clay Cleveland	n/a 47,044	73,368	60,834		78,672	122,826	73,914 109,224		78,672	122,826	72,344 90,576	1		
Columbus	40,226	81,783	54,445	- 14		104,547	73,045	1	53,040	104,547	vacant		+	
Craven	n/a	101,700	07,770	- 		173,558	134,071		81,928	165,604	124,929	 i		
Cumberland	73,041	122,928	102,250			154,425	114,444	 1	91,756	154,425	126,488	1		
Currituck	n/a				see Pasquotan				64,333	89,416	82,353	1		
Dare	n/a					106,032	106,032	1	66,269	106,032	106,032	1		
Davidson	58,468	87,703	69,011	:1		106,509	vacant	;1	71,006	106,509	87,858	1		
Davie	49,542	76,829	52,019	1	66,392	102,958	80,598	1	60,219	93,386	80,642	1		
Duplin	43,960	78,067	43,960	:1		95,163	73,563	1	58,005	103,008	91,469	1		
Durham Edgecombe	84,444 n/a	146,377	106,700	- [168,595 128,815	146,986 82,592		97,930	168,595 122,681	129,000 vacant			
Forsyth	82,255	133,665	120,328			209,182	134,992		102,328	166,283	148,242	····-		
Franklin	56,435	80,621	63,326	· ˈgˈ · · · · · · · · · · · · · · · · ·		101,433	84,110		71,003	101,433	86,246	···/i		
Gaston	68,283	105,843	96,643	2	82,969	128,607	108,482		82,969	128,607	114,120	1	+	 ~~~~~
Gates	n/a				n/a				59,714	77,344	59,714	1	1	
Graham														
Granville	40,157	70,838	65,575	1	see Vance				51,239	90,384	89,308	1		
Greene	n/a					69,550	61,999	1	49,796	69,550	57,028	1		
Guilford	n/a					177,339	152,246	(1	104,317	177,339	125,778	1		
Halifax Harnett	49,675	80,638	61,355	;1 	66,928	108,648	75,782		66,929	108,648	78,782	1		
Haywood	51,040	76,561	65,078	4	67,379	101,068	96,259		67,379	101,068	97,101	1		 95197
Henderson	63,687	98,729	91,971	1		111,092	98,880	1	71,663	111,092	99,447	1	+-+	 33137
Hertford	authority	00,120			authority	,002			63,989	99,182	73,542	···· i		
Hoke					1									
Hyde	n/a				59,300	87,538	78,132	1	59,300	87,538	80,956	1		
Iredell	61,130	94,813	94,813	1		124,182	100,713	1	80,066	124,182	96,292	1		
Jackson	49,163	72,636	48568	3		127,332	84,010	1	64,943	127,332	106,545	1		
Johnston	n/a		58,544			240,572	203,702	1	79,974	135,749	115,899	1		
Jones	n/a 59,526	02 226	71,748	14		80,701 104.348	63,349 78.280	11	66,498 74,534	84,680 104,348	66,498 89.590	1		
Lee Lenoir	59,526 n/a	83,336	/ 1,/46	÷!		104,348 96,351	79,080		74,534 54,602	104,348 96,351	79,080			
Lincoln	61.402	93,673	73.060	1		103,397	74,858	1	67.776	103,397	86.891	 		
McDowell	48,282	70,972	51,378	· ir	see Rutherford				58,902	86,561	70,092	 i		
Macon	n/a	1		+		97,144	89,981	···: 1	64,762	97,144	94,480	1	+	
Madison		1	40,703	1		78,185	54,610	1	54,069	78,185	66,660	1		
Martin	regional system	1			see Washingto				57,608	92,096	71,943	1		
Mecklenburg	112,800	148,050	138,000	j1		148,050	175,200	1	112,800	148,050	vacant	1		
Mitchell	n/a	ļ		4	n/a	67.776			57,945	82,778	59,394	1	I	
Montgomery	n/a					91,116	62,500	1	54,912	91,116	vacant	1		
Moore Nash	n/a n/a	ļ				109,985 119,891	103,019	7 9	70,054 74,392	109,985 119,891	83,048 83,883			
Nasn New Hanover	n/a 89,914	137,918	99,018			119,891	131,121		97,477	119,891	119,033	1		
Northampton	see Hertford	018,101	99,010			115,893	86,170		54,032	95,345	67,477			
Onslow	67,496	107,994	vacant	1		121,479	112,058		75,924	121,479	75,924	 i		
Orange	73,377	119,649	87,516	11		132,071	119,340		80,994	132,071	113,595	<u>1</u>		
Pamlico	n/a	1		+		86,588	vacant	1	51,197	90,917	68,220	1	+	
Pasquotank	53,223	79,010	65,527	2		152,712	148,987	4	60,347	84,486	72,422	1		
Pender	56,823	90,917	63,784	1	65,780	105,248	83,000	1	65,780	105,248	85,325	1		
Perquimans	see Washington			<u> </u>	n/a	{			54,730	82,883	60,340	1		
Person		80,213	54,348	11		98,062	71,460	[1]	39,061	60,545	51,708	1		
Pitt	n/a	1			117,220	185,267	183,071	1	84,426	133,435	97,174	1		

	Library Direct	ctor			Public Healt				Social Serv	vices Director				
County	:Min.	Max.	Actual	Counties	Min.	Max.	Actual	Counties	Min.	Max.	Actual	Counties	1 1	
Polk	41,442	67,908	54,375	1	see Rutherfor	'd			50,375	82,545	73,002	1		
Randolph	62,899	96,845	65,333	1	72,800	112,112	89,690	1	72,800	112,112	85,467	1		
Richmond	n/a	1		1	65.635	95,652	96,716		59,782	86,958	82,984	1		
Robeson	n/a				82,531	102,340	102,340	1	79,424	98,486	98,486	1		
Rockingham	59,249	88,872	61,365	:1	73,882	110,824	97,645	:1	73,882	110,824	107,308	1		
Rowan	64,983	103,155	75,687	1	75,310	119,555	100,152	1	75,310	119,555	92,587	1		
Rutherford					1									
Sampson					1									
Scotland	46,404	65,568	53,808	1	66,492	93,948	67,320	1	66,492	93,948	69,864	1		
Stanly	52,987	79,481	56,078	1	n/a	1			66,349		89,842	1		
Stokes	n/a				48,735	79,357	65,036	1	48,735	79,357	61,880	1		
Surry	n/a				76,836	132,792	84,444	1	70,044	120,468	97,044	1		
Swain)							:						
Transylvania	58,760	88,129	71,261	11	64,771	97,156	79,230	1			78,281	1		
Tyrrell	see Washing	ton			see Washing	on					50,338	1		
Únion	62,434	102,650	77,197	1	85,370	128,056	98,001	1	74,739	112,108	76,549	1		
Vance	46,992	82,716	66,292	1	78,876	126,020	:87,013	2 :	: 61,200	107,700	vacant	1		
Wake	74,400	135,100	103,272	11	106,600	181,400	163,618	11	106,600	181,400	163,618	1		
Warren	47,982	76,997	65,990	1	61,238	98,268	:66,900	1	61,238	98,268	vacant	1		
Washington	n/a				n/a	1		1	: 360,192	82,908	84,924	1		
Watauga					1			:						
Wayne	63,595	99,187	80,025	1	77,300	120,562	83,244	1	63,595	99,187	87,666	1		
Wilkes	n/a			1			85,827	1			75,750	1		
Wilson	48,852	82,596	75,348	11	1		92,978	:1	1 1	1	122,172	1		
Yadkin	n/a				56,385	85,253	76,627	1	56,835	85,253	71,800	1		
Yancev	n/a				n/a				52.577	78.601	65.000	1		

TABLE XIII. LIBRAR	IAN, LIBRARY	BRANCH M.	ANAGER, AND	LIBRARY ASSISTA	NT			1					}	
1/1/13														
C	Librariar No.		Min.	Max.	A-6		y Branch Manag Min.	er Max.	A -4:1	Library A	Assistant :Level	Min.	Max.	A
County Alamance	NO.	Level	\$34,986	\$55,979	Actual \$34,992	No. 2	\$30,660	\$49,053	Actual \$35,820	NO. 4	Level	\$22,530	\$36,045	Avg. \$22,810
Alexander	1		45,670	62,957	46,812		27,871	38,421	27,872	3		24,032	33,128	26,748
Alleghany	\'		n/a	02,331	40,012		:n/a	50,421	21,012		+	n/a	33,120	20,740
Anson	1		27,698	40,887	27,700		n/a			3		25,511	37,659	25,512
Ashe			n/a				n/a				·	n/a		
Avery			n/a				n/a					n/a		
Beaufort			n/a				n/a				1	n/a		
Bertie			n/a				n/a					n/a		
Bladen	2		24,656	34,402	30,779	[1]	32,167	40,746	40,746	6		22,644	28,057	25,228
Brunswick			n/a			5	39,540	63,263	44,946	11		25,206	40,329	27,863
Buncombe			n/a			12	35,063	53,548	40,673	9		24,616	37,708	28,181
Burke	2 5		34,301	53,166	35,981	2	37,815	58,616		6		22,109	34,270	23,360 35,152
Cabarrus	5		41,290	63,723	48,107	Z	50,186	77,477	63,081	13		29,337	45,302	35,152
Caldwell Camden			n/a		}		n/a					n/a	}	
Carteret			n/a		}		n/a					n/a	}	
Caswell														
Catawba	7		37,915	58,834	41,261	2	34,402	53,352	38,149	9		23,266	36,116	27,227
Chatham	3		36,831	66,089	42,891	2	30,303	51,782	34,269	12		23,741	46,969	27,403
Cherokee			n/a				n/a				1	n/a		
Chowan			n/a				n/a					n/a		
Clay			n/a				n/a				:	n/a		
Cleveland	1		30,858	48,132	38,994		25,590	39,906	29,424	4 5		25,590	39,906	28,092
Columbus			n/a			6	24,762	49,727	28,239	5		19,562	38,988	21,104
Craven			n/a				n/a					n/a		
Cumberland	14		40,524	68,202	42,582	10	44,353	81,691	50,209	24		23,443	39,455	24,298
Currituck Dare	3		n/a 32,336	62,647	37.412	3	29,724 28,013	43,510 47,017	33,161 38,038	6 8		26,082 24,270	35,894 38,833	27,719 38,038
Davidson			37,734	56,600	41,050	3	37,734	59,493	42,462	40		17,239	25,858	18,365
Davie	2 2		36,969	57,331	39,834		n/a	39,493	42,402	2		25,022	38,805	31,863
Duplin			n/a	37,331	33,034		n/a			8		21,550	44,840	23,780
Durham	27		36,472	62,791	42,474	6	49,052	84,444	76,492	14		24,567	42,298	30,237
Edgecombe			n/a				n/a					n/a		
Forsyth	25 2		34,206	55,584	36,084	16	37,626	61,143	52,442	37		25,538	41,500	27,040
Franklin			37,329	53,326	39,321	1	34,053	48,647	38,802	4		29,670	46,463	33,463
Gaston	6		35,670	55,291	42,091	5	33,427	51,815	41,616	6		23,388	36,253	31,351
Gates			n/a				:n/a					n/a		
Graham														
Granville	{1	_	31,470	55,514	39,000		33,036	58,274	44,644	1		24,644	43,473	27,252
Greene			n/a	}			n/a					n/a		
Guilford Halifax	3		n/a 24,775	40,218	26,365		n/a n/a					n/a 19,364	31,370	22,431
Harnett	Ş		24,773	40,210	20,303		II/a			-		19,304	31,370	22,431
Haywood	3		37,505	61,437	45,988		39,193	58,790	54,101	9	asst/tech	20,066	39,197	28,010
Henderson	6		36,797	57,018	42,667	6	26,891	41,652	36,461	12	3000 10011	22,971	35,627	26,559
Hertford			n/a					n/a		: 		n/a	}	
Hoke											1			
Hyde			n/a				n/a	<u>-</u>				n/a		
Iredell	4		37,274	57,812	52,176	2	32,570	50,516	38,493	8		23,773	36,873	27,727
Jackson	1		33276	49163	33000	1	44447	59758	36358	20		part-time		\$10.36/hr
Johnston	2		36,213	53,449	38,549		n/a			6		22,313	32,939	22,141
Jones			n/a	50.450	40.70		n/a					n/a	05.400	07.040
Lee	1		41,538	58,153	42,784		n/a			2		25,329	35,460	27,216
Lenoir			n/a		}		n/a 35.666	54 444	35 666	40		n/a	36 652	25.072
Lincoln McDowell	1		n/a 29,370	43,171	33,672	2	35,666 32,442	54,411 47,686	35,666 29,736	10 5		24,025 19,734	36,652 29,009	25,073 19,734
Macon			n/a	43,171	33,012		n/a	77,000	23,130			n/a	29,009	15,134
Madison			n/a	 		1	11114		27,198	9		184		16,596
Martin			n/a				n/a		,.50	<u>-</u>		n/a		,
Mecklenburg	59	+	41,160	54,023	50,671	26	50,081	65,731	65,956	77	†	24.630	32,326	29,746
Mitchell			n/a				n/a					n/a		
Montgomery			n/a			1	24,480	30,264	31,140	4		21,288	34,164	21,864
Moore			n/a			1	32,093	50,386	37,483	8	· · · · · · · · · · · · · · · · · · ·	22,808	35,809	27,778
Nash			n/a				n/a					n/a		
New Hanover	6		49,442	75,858	53,777	2	58,675	89,977	63,295	12		29,515	45,323	33,705
Northampton			n/a				n/a					n/a		
Onslow	4		42,158	67,453	55,487	3	38,978	62,364	45,248	15		20,810	33,297	26,647

	Librarian	1			{	Librar	Branch Manag	er		Library	Assistant		1	
County	No.	Level	Min.	Max.	Actual	No.	Min.	Max.	Actual	No.	Level	Min.	Max.	Avg.
range	3		44,781	73,020	47,082	1	38,615	62,965	42,160	3	· · · · · · · · · · · · · · · · · · ·	27,330	44,562	35,794
amlico			n/a				n/a					n/a		
asquotank			n/a				n/a			9		21,099	31,311	24,425
Pender			n/a			1	44,522	71,236	46,748	1		27,333	43,733	28,426
erquimans			n/a				n/a					n/a		
Person	2		36,045	55,869	38,023	1	36,045	55,869	42,804	1		28,323	43,900	29,760
itt			n/a				n/a					n/a		
'olk	0		26,716	43,777		4	24,231	39,705	30,468	5		19,936	32,667	24,350
Randolph	5		36,774	56,618	36,605	2	42,557	65,562	43,347			part-time		\$10.27/hr.
Richmond			n/a			2	28,232	41,082	32,494	7		22,306	32,494	22,306
Robeson			n/a		· · · · · · · · · · · · · · · · · · ·		n/a					n/a		
Rockingham	2		38,108	57,163	46,384	3	39,881	59,823	48,222	6		22,469	33,704	23,407
Rowan	3		37,835	60,063	39,353	7	36,016	57,182	38,452	6		22,039	34,968	24,336
Rutherford														
Sampson														
Scotland	1		37,056	52.356	37,980		n/a			4		21.600	33.396	21,420
Stanly	3		36,977	55.467	46.664	4	30.921	46.333	34.112	12		22,546	33,819	29,153
Stokes			n/a				n/a					n/a		
Surry			n/a				n/a					n/a		
Swain			n/a				n/a					n/a		
ransylvania	5		34,361	51,524	43,641		n/a	<u>-</u>		4		26,500	39,741	27,562
vrrell			n/a				n/a					n/a		
Ínion	7		32,162	57,620	42,444	: :6	33,622	57,820	41,186	26		24,617	50,434	32,803
ance	2		33,048	60,792	38,376		n/a			6		21,288	46,680	28,162
/ake	67		35,500	60,500	44,771	29	43,500	74,000	57,301	44		23,050	38,950	33,429
Varren			n/a				n/a			3		24,234	38,889	26,005
/ashington			n/a				n/a					n/a		
/atauga														
Vayne	3		35,412	55,231	36,297	2	35,412	55,321	36,297	8		25,167	39,252	27,210
Vilkes			n/a				n/a					n/a		
/ilson	2		44,508	75,228	48,012	5	25,392	42,912	28,268			n/a		
adkin			n/a				:n/a					n/a		
ancey			n/a				n/a	:				n/a		




	Register of I	Deeds		Assist	ant Register of	Deeds			Deputy	Register of Deeds	S		
County	Min.	Max.	Avg.	No.		Min.	Max.	Avg.	No.		Min.	Max.	Avg.
Harnett							{						
Haywood	42,799	64,200	64,200			n/a			3	deputy	23,931	35,896	28,341
Henderson			65,453	1	assistant	29,055	45,065	42,647	3	deputy II	26,891	41,652	32,968
									0	deputy I	24,843	38,552	
Hertford	39,283	60,889	54,007	0		25,323	39,250		2	deputy	21,874	33,906	22,093
Hoke				1									
Hyde	38,924	57,458	47,877	1	assistant	25,546	37,711	30,270		·	n/a		·····
redell	55,872	86,657	59,912	1	chief ROD	35,635	55,270	46,649	3	deputy II	28,459	44,140	33,165
				1	assistant	31,137	48,294	42,000	4	deputy I	26,011	40,343	31,155
lackson	43956	86183	53,582	1	assistant	29,751	58,332	35,555	3	deputy II	25,700	50,389	32,402
lohnston	51,497	87,413	76,003	2	assistant	31,734	46,840	37,222	4	deputy	29,061	42,893	29,586
lones	41,424	52,281	41,424	1	assistant	23,993	29,663	23,993		doputy	n/a	12,000	20,000
_ee	71,727	32,201	65,551	1	assistant	33,174	46,444	34,169	2	deputy	27,712	38,798	31,172
-enoir	43,400	76,583	56,944	1	assistant	25,010	44,134	28,297	3	deputy	21,791	38,452	21,790
				1		33,947	51,789						
incoln	61,402	93,673	66,153	1	assistant	33,947	51,789	45,739	3	deputy III	30,755	46,918	39,712
				ļ				45.040	2	deputy I	26,520	40,458	29,598
/lcDowell	n/a			1	assistant	43,716	64,252	45,942	2	deputy II	22,908	33,674	23,196
				ļ						deputy I	20,742	30,485	20,742
Macon	36,063	54,095	53,134	1	assistant	25,629	38,445	26,398		deputy	21,085	31,627	vacant
/ladison			43,746	1	assistant			30,478	1	deputy			27,117
Martin	40,490	64,728	57,209	2	assistant	23,870	38,162	27,080	1	deputy	21,863	34,953	21,863
Mecklenburg	78,973	103,652	91,312	1		n/a			1	dep div dir	62,832	82,467	77,755
/litchell	45,795	65,421	46,948	1	assistant	27,504	65,421	46,948	1	deputy	27,504	39,292	27,504
Montgomery			57,828	1	assistant II	22,620	36,300	24,480			n/a		
					assistant I	21,288	34,164	21,288					
Moore	59,100	92,787	84,079	1	chief asst.	35,383	55,551	41,946	3	deputy III	29,110	45,702	36,491
				1	assistant	32,093	50,386	40,283	4	deputy II	26,403	41,453	32,972
Nash	51,496	82,394	55,693	1	assistant	29,848	47,757	29,848	2	deputy I	25,174	40,278	29,669
New Hanover	49,442	75,858	57,039	2	assistant	41,621	43,814	45,521	11	deputy-zone 1	29,515	45,323	34,199
Northampton	40,320	71,148	58,395	3	assistant	22,451	39,618	24,439			n/a		
Onslow	42,158	67,453	42,158	1	sr. asst.	29,620	47,392	30,579	1	deputy	26,332	42,131	26,333
				5	assistant I	27,385	43,816	33,090					
Orange	73,377	119,649	74,845	2	assistant	38,615	62,965	40,110	10	deputy II	30,165	49,190	32,679
Pamlico	33,000	56,546	42,689	1	assistant	23,284	41,347	24,466		- dopaty	n/a		
Pasquotank	46,420	64,988	53,229	1	assistant I	27,429	34,856	31,316	3	deputy II	23,631	33,083	26,783
Pender	46,749	74,798	54,000	1	assistant II	30,135	48,215	30,135	1	deputy II	26,031	41,650	26,031
Ciluci	40,743	14,730	34,000	2	assistant I	28,700	45,919	28,987		ideputy II	20,031	41,000	20,031
	36,827	55,771	51,819	1	assistant	23,714	35,914	31,023	1	donuty	21,716	32,888	24,541
Perquimans	49,712			<u> </u>						deputy			
Person	49,712	77,053	55,044	1	assistant	29,484	45,700	36,744	2	deputy	27,207	42,171	32,598
Pitt			58,368	1	assistant II	38,048	60,136	40,837	2	deputy IV	31,540	49,855	35,979
<u></u>									2	deputy II	26,148	41,328	27,749
Polk	34,096	55,870	50,616	ļ		n/a			1	deputy II	24,231	39,705	31,018
				J					1	deputy	part-time		\$13.39/hr
Randolph	54,330	83,658	72,114	1	assistant	33,342	51,355	47,736	6	deputy II	28,808	44,366	29,914
Richmond	49,538	72,097	49,538	.1		n/a			3	deputy	22,306	32,494	28,683
Robeson	57,667	71,507	71,507	2	assistant II	31,248	38,747	37,497	1	deputy III	25,032	31,040	29,037
				1					2	deputy I	21,923	27,187	24,554
Rockingham	54,251	81,377	68,917	1	assistant II	32,018	48,027	33,357	4	deputy II	26,845	40,267	31,663
					assistant I	30,600	45,901	30,602	2	deputy I	23504	35257	23506
Rowan	56,070	89,009	56,625	2	assistant	29,589	46,966	35,428	6	deputy	24,305	38,580	27,848
Rutherford													:
Sampson													
Scotland	44,364	62,676	51,444	1	assistant	25,860	36,540	27,852	1	deputy	25,860	36,540	26,508
stanly	46,300	69,449	48,614	1	assistant	28,231	42,346	28,704	3	deputy	22,546	33,819	23,673
Stokes	45,057	73,368	53,895	1	assistant	25,019	40,739	28,822	1	deputy	23,131	37,665	25,822
Surry	48,444	82,524	60,900	1	assistant II	28,728	47,328	42,228	4	deputy II	23,544	37,872	30,675
	,	, , , , ,	,	1	assistant I	26,508	43,188	vacant	2	deputy I	21,612	34,776	26,244
Swain				 	accident i	20,000	70,100	vacant		Jupaty 1	21,012	0-1,770	20,277
ransylvania	50,752	76,128	60,266	1	assistant	32,214	48,301	33,964	2	deputy	25,233	37,849	27,706
Tarisylvariia	50,752	70,120	40,984	 		JZ,Z 14	70,001	27,373		Lactury	n/a	07,040	21,100
	E0 174	75 200	ranconalaraciones reconoceranos reconoceranos reconoceranos reconoceranos reconoceranos reconoceranos reconocer	1	assistant	25 105	E2 747	43,072		idonuty !!!		42 474	22.020
Jnion	50,174	75,260	74,261	2	assistant III	35,165	52,747		3	deputy III	28,113	42,171	32,929
	1	1	1	1	assistant I	29,409	44,144	35,815	1	deputy I	24,617	36,926	vacant

County Salaries in North Carolina 2013

	Register of	Deeds		Assis	stant Register of I	Deeds			Deput	y Register of Deeds			
County	Min.	Max.	Avg.	No.		Min.	Max.	Avg.	No.		Min.	Max.	Avg.
/ance	43,044	75,744	44,400	1	assistant	27,720	48,780	29,796	2	deputy	23,244	40,908	26,304
Vake			124,292	1	assistant	48,100	82,000	77,287	26	deputy	25,500	43,100	30,878
Narren	43,521	69,840	48,275	1	assistant	24,234	38,889	vacant	1	deputy	21,982	35,273	21,982
Washington	36,216	52,368	47,472	1	assistant	23,148	33,504	26,856			n/a		
Watauga													
Nayne			57,400	2	assistant	26,426	41,214	36,438	4	deputy II	25,167	39,252	22,011
									2	deputy I	21,740	33,407	21,740
Vilkes	43,646	67,651	60,789	1	assistant	25,888	40,126	30,412	3	deputy	22,044	34,168	24,527
Vilson			74,142	1	assistant II	37,664	65,388	48,216	3	deputy IV	26,592	49,976	32,334
/adkin	42,915	64,373	46,322			n/a			2	deputy	28,159	42,239	36,919
Yancey	43,255	64,666	61,038	1	assistant	25,290	37,809	26,789	1	deputy	25,290	37,809	29,215

TABLE XV. PARKS	AND RECREATION	N POSITIONS (A)		T										
1/1/13														
	Dorko and E	Recreation Director		Boores	tion Drogram S			Sonior Con	ter Supervisor		Nutrition De	Aurom Cunominor		
County	Min.	Max.	Ava	No.	tion Program S Min.	Max.	Avg.	Min.	Max.	Ava	Min.	ogram Supervisor Max.	Ava	
County Alamance	n/a	IVIAA.	Avg.	NO.	n/a	Wax.	Avy.	n/a	IVIAA.	Avg.	n/a	IVIAA.	Avg.	
Alexander	35,675	49,180	37,482	2	25,250	34,807	25,881	n/a			n/a			
~~~~~	33,663	50,494	33,663		n/a	34,007	25,001	n/a			n/a			
Alleghany						40.000	24 020		50.040	45.400		40.050	24 240	
Anson	45,379	66,988	52,125	1	32,652	48,200	34,938	40,110	59,210	45,480	31,336	46,258	31,340	
Ashe	41,838	59,118	41,088	3	28,948	40,904	29,948	n/a	50.057	54.004	n/a		00.077	
Avery	36,790	51,304	40,198	1	29,075	40,546	38,615	38,262	53,357	51,991	17,234	24,033	20,677	
Beaufort	n/a				n/a			n/a			n/a			
Bertie	39,310	58,029	39,310	1	26,911	39,726	26,911	37,690	55,637	39,358	20,904	30,859	22,945	
Bladen	43,434	55,019	51,160	1	27,159	34,402	26,367	32,167	40,745	32,168	37,175	49,378	49,378	
Brunswick	55,665	89,066	76,070	5	37,748	60,397	46,086	n/a			n/a			
Buncombe	n/a				n/a			n/a			n/a			
Burke	48,266	74,812	52,785	1	32,666	50,633	34,752	43,778	67,857	46,563	20,055	31,085	28,726	
Cabarrus	58,101	89,676	83,344	1	39,325	60,693	39,325			\$12.78/hr			\$12.11/hr.	
Caldwell														
Camden	47,225	70,838	47,225		35,240	52,861	35,240	33,562	50,343	33,562	n/a			
Carteret	45,327	72,523	65,000	1	31,151	49,842	31,151	41,270	66,032	46,675	n/a			
Caswell					i			T			T i			
Catawba	n/a				n/a			25,646	39,817	27,602	43,894	68.103	54,538	
Chatham	57,139	88,566	63,586	2	36,831	57,089	39,139	n/a			n/a			
Cherokee	34,340	55,315	45,724		n/a			33,039	52,903	36,000	22,187	33,659	27,048	
Chowan		00,010	45,671	1	28,141	50,001	35,730	37,485	66,778	41,255	n/a			
Clay			41,174		n/a	30,001	33,730	57,405	00,770	31,203	11/4		17,797	
	n/o		71,174					n/o		31,203	n/o		17,757	
Cleveland	n/a	70.504	40.005		n/a			n/a			n/a	55.050	20.005	
Columbus	34,757	70,591	40,905		n/a	74 500	40.500	n/a	70 470		27,264	55,259	38,895	
Craven	51,262	103,568	72,886	2	36,924	74,592	40,596	38,695	78,172	53,724	n/a			
Cumberland	n/a				n/a			n/a			n/a			
Currituck	46,118	63,913	53,767	2	29,724	40,957	33,320	40,655	56,263	45,623	n/a			
Dare	60,226	96,358	90,589	3	39,155	68,938	50,294	45,198	72,316	61,888	n/a			
Davidson	50,511	75,768	66,401		37,734	56,600	43,460	34,237	51,356	35,631	28,209	42,314	31,573	
Davie	n/a				n/a			38,817	60,198	47,949	21,614	33,521	35,982	
Duplin	36,064	64,042	37,520		n/a			43,690	78,067	54,660	34,662	61,555	35,355	
Durham	n/a				n/a			n/a			n/a			
Edgecombe	n/a				n/a			30,887	53,525	32,862	n/a			
Forsyth	79,698	129,510	87,194	1	31,200	50,700	31,200	n/a			43,715	71,037	62,587	
Franklin	44,855	64,079	47,127		n/a			n/a			part-time		\$7.47/hr.	
Gaston	54,401	84,325	75,950	2	36,847	57,115	39,318	44,772	69,399	49,682	n/a			
Gates	n/a				n/a			38,246	67,468	65,072	n/a			
Graham														
Granville	n/a				n/a			38,246	67,466	62,720	n/a			
Greene	30,727	42,849	30,727		n/a			32,265	45,003	33,748	n/a			
Guilford	n/a	.=,5 +0		+	n/a			n/a	10,000	55,. 40	n/a			
Halifax	n/a				n/a			n/a			n/a			
Harnett	ıııd				illa !			ıı/a			ıııa			
	27 E0E	EG 2E0	46 004		20 520	42 000	27 000	n/o						
Haywood	37,505	56,259	46,991	1	28,539	42,808	37,000	n/a			n/a	04.455	50.005	<del>-</del>
Henderson	48,399	75,036	68,338	4	32,721	50,681	41,208	n/a	F0 22.	40.4:0	41,379	64,155	58,065	
Hertford	n/a				n/a			32,318	50,094	46,143	n/a			
Hoke								<del></del>			<del>}</del>			
Hyde	n/a				n/a			27,606	42,791	22,625	n/a			
Iredell	55,872	86,657	77,652		n/a			n/a			n/a			
Jackson	53,428	104,756	89,408	2	36,869	78,171	50,068	31,239	61,249	31,863	41,863	82,079	47,144	
Johnston	n/a				n/a			n/a			n/a			
Jones	part time		31,292		n/a			n/a			n/a			
Lee	56,908	79,672	65,378	3	36,296	50,815	37,386	n/a			n/a			
Lenoir	n/a			T	n/a			n/a			n/a			
Lincoln	61,402	93,673	66,153		n/a			39,369	60,060	42,415	33,947	51,789	34,801	
McDowell	43,716	64,252	36,738	1	24,378	35,386	25,620	35,832	52,669	42,642	32,442	47,686	32,850	
L	36,063	54,095	45,515	1	25,629	38,445	32,036	n/a	,000		n/a			<del>-</del>

	Parks and R	ecreation Director		Recre	ation Program S	Supervisor		Senior Cent	ter Supervisor		Nutrition Pr	ogram Superviso	r
County	Min.	Max.	Avg.	No.	Min.	Max.	Avg.	Min.	Max.	Avg.	Min.	Max.	Avg.
Madison			34,901		n/a		<del>-</del>			44,095	n/a		
Martin	n/a				:n/a			33,957	54,287	36,568	20,929	33,460	22,539
Mecklenburg	112,800	148,050	156,600	37	33,387	43,821	37,556	n/a			n/a		
Mitchell	39,146	55,922	39,145	1	n/a			40,712	58,160	43,864	n/a		
Montgomery	n/a				n/a			n/a			n/a		
Moore	45,158	70,899	56,395		n/a			n/a			27,723	43,526	32,380
Nash	42,690	68,304	48,411	3	31,146	49,834	32,576	33,915	54,264	35,611	29,848	47,757	32,383
New Hanover	79,558	122,078	115,967		n/a			67,309	103,149	67,988	n/a		
Northampton	34,830	61,481	43,495		n/a			n/a			n/a		
Onslow	n/a			1	49,319	78,910	49,319	43,844	70,151	47,759	n/a		
Orange	73,377	119,649	94.993	2	38,615	62.965	41.991	47,048	76,715	55,998	33,297	54,293	46,241
Pamlico	28,507	50,624	47.651	1	23,749	42,174	27,560	34,651	61,536	37,507	n/a		
Pasquotank	n/a				n/a			n/a			n/a		
Pender	n/a			1	n/a			n/a			n/a		<del> </del>
Perquimans	36,827	55,771	42,632	1	28,278	42,826	31,177	27,061	40,983	31,327	part-time		\$8.01/hr.
Person	53,872	83,501	56,568	1	40,663	63,028	44,604	n/a			n/a		
Pitt	n/a				n/a			n/a			n/a		
Polk	30,925	50,674	41,590		n/a			30,925	50,674	43,696	21,978	36,014	24,867
Randolph	n/a	00,011	,000		n/a			n/a	00,0.1	10,000	n/a	00,011	2.,00.
Richmond	32,494	47,275	34,049		n/a			31,013	45,113	36,280	21,308	31,013	30,282
Robeson	51,451	63,799	59,683	1	34,358	42,601	38,478	n/a			n/a	01,010	00,202
Rockingham	n/a	00,700	100,000	+	n/a	72,001	00,470	n/a			n/a		
Rowan	56,070	89,009	64,660		n/a			n/a			n/a		
Rutherford		00,000											
Sampson				+									
Scotland	46,404	65,568	53,808	1	33,864	47,856	39,276	n/a			n/a		
Stanly	n/a	00,000	00,000		n/a	,555	00,2.0	48,429	72,645	59,729	29,530	44,295	41,398
Stokes	n/a			+	n/a			n/a	12,0.0	00,120	30,439	49,566	39,862
Surry	46,224	78,660	59,520		n/a			n/a			n/a	40,000	00,002
Swain											1 1		
Transylvania	50,752	76,128	64,381	3	32,214	48,301	34,514	n/a			n/a		
Tyrrell	n/a	70,120	04,001		n/a	140,001				27,546	senior cente	r sunervisor	
Union	59,922	89,884	68,926		n/a			n/a		2.,0.0	29,409	44,114	30,871
Vance	n/a	00,001			n/a			37,716	66,372	37,716	n/a		
Wake	71,600	121,900	81,488		n/a			n/a	00,012	07,710	n/a		
Warren	39,476	63,348	51,724		n/a			34,101	54,722	42,000	24,234	38,889	24,234
Washington	26,892	38,892	38,892		n/a			23,148	33,504	33,324	n/a	00,000	24,204
Watauga	20,002	00,002	23,002	++	100			120,140	00,004	00,024	100		
Wayne	n/a				n/a			39,042	60,892	51,226	n/a		·····
Wilkes	41,927	64.987	53,120		n/a			n/a	00,032	31,220	n/a		
Wilson	n/a	04,307	00,120	+	n/a			29,208	49,344	38,172	n/a		
Yadkin	n/a				n/a			n/a	75,577	50,172	n/a		
Yancey	27.882	41.684		1	25.290	37.809	33.966	n/a			n/a		
rancey	21,002	41,004			20,280	31,009	33,300	ilva			IIIa		
													+
	n Program Director							<del>  </del>					



	Parks	Maintenance St	upervisor		Parks	Maintenance Te	chnician		Natura	al Resources Conser
County	No.	Min.	Max.	Avg.	No.	Min.	Max.	Avg.	No.	Min.
Haywood		n/a			2	part-time		\$10.00/hr	1	34,345
Henderson	1	30,992	48,069	35,630	4	24,502	38,002	28,236	1	29,055
Hertford		n/a				n/a			1	32,318
Hoke										
Hyde		n/a				n/a			2	31,553
Iredell	1	34,068	52,839	42,853	4	28,459	44,140	32,799		n/a
Jackson	1	34,440	67,527	41,160	3	22,201	43,528	21,405		n/a
Johnston		n/a				n/a				n/a
Jones		n/a				n/a			1	34,336
Lee	1	33,174	46,444	41,266		n/a			1	34,700
Lenoir		n/a				n/a			2	27,416
Lincoln	1	35,666	54,411	37,020	3	24,025	36,652	24,630	1	30,755
McDowell		n/a			1	21,798	32,042	23,484	1	26,592
Macon	1	25,629	38,445	32,036	1	19,126	28,687	23,906		n/a
Madison		n/a	i			n/a			2	
Martin		n/a				n/a			1	32,507
Mecklenburg	14	34,313	45,036	43,488	39	23,083	30,297	31,245	19	part-time
Mitchell		n/a				n/a				n/a
Montgomery		n/a				n/a				n/a
Moore		n/a			1	20,688	32,479	24,148	2	39,009
Nash		n/a			1	25,174	40,278	26,433	3	33,915
New Hanover	6	41,621	63,814	43,670		n/a				n/a
Northampton		n/a				n/a			1	34,830
Onslow	1	33,318	53,309	33,319	14	23,409	37,454	26,405	1	37,478
Orange	1	38,615	62,965	48,085	3	31,693	51,678	34,463	3	44,781
Pamlico	1	23,749	42,174	26,399	1	22,826	40,145	22,826	3 2	23,749
Pasquotank		n/a				n/a	7,	,,,,,,,,,,,,,,,,,,,,,,,,,,,,,,,,,,,,,,,		n/a
Pender		n/a				n/a				n/a
Perquimans		n/a			1	18,210	27,576	20,077	1	24,781
Person	1	44,065	68,301	46,268	1	29,484	45,700	31,236		n/a
Pitt		n/a	00,001	.0,200		n/a	,	0.,_00	2	39,875
Polk	1	30,925	50,674	40,577	2	25,442	41,690	31,536	2	25,442
Randolph		n/a		10,011		n/a	11,000	01,000	1	33,342
Richmond		n/a				n/a			1	26,928
Robeson	1	34,356	42,601	41,227	2	23,477	29,112		1	32,801
Rockingham	1	n/a	72,001	71,441		n/a	20,112		1	45,498
Rowan	1	34,293	54,437	51,821	4	23,143	40,527	28,042	1	70,700
Rutherford	1	07,230	, <del>,,,,,</del> ,,,	01,021		20,170	70,321	20,042	+	
Sampson										
Scotland	1	37,056	52,356	40,908		n/a			1	37,056
Stanly		n/a	02,000	40,300		n/a			1	n/a
Stokes		n/a			1	18,281	29,768	20,396	1	30,439
	4	11/a 24,492	39,588	30,012		n/a	29,700	20,390	1	28,728
Surry Swain	1	24,492	39,300	30,012		II/a			1	20,120
		2/0			1	21 001	32,701	33,502	4	43,846
Transylvania		n/a			1	21,801	32,701	აა, <del>ა</del> 02	1	
Tyrrell	}	n/a				n/a				n/a

	Parks	Maintenance S	upervisor		Parks	Maintenance To	echnician		Natura	al Resources Conse
County	No.	Min.	Max.	Avg.	No.	Min.	Max.	Avg.	No.	Min.
Union	1	35,165	52,747	40,249	2	29,409	44,114	31,508		n/a
Vance		n/a				n/a				n/a
Wake	9	32,750	55,750	41,836	6	23,050	38,950	29,328	2	43,200
Warren		n/a			1	24,234	38,889	24,234	1	30,931
Washington		n/a				n/a				n/a
Watauga										
Wayne		n/a				n/a			3	29,134
Wilkes		n/a			3	29,204	45,266	25,769	1	38,690
Wilson		n/a				n/a			1	32,052
Yadkin		n/a			2	26,861	40,292	34,625	1	40,954
Yancev		n/a				n/a				n/a

vation Technician	,
Max.	Avg.
48,200	31,097
49,797	39,133
43,854	35,189
45,247	34,680
47,012	33,833
,	,
54,664	43,514
<del>-</del>	
50,633	46,219
57,801	48,495
64,864	51,561
75,506	44,573
50,001	35,730
	00.404
45,942	29,424
74,139	46,726
74,592 65,189	47,793
56,263	44,328 49,833
	49,000
59,166	36,534
69,307	53,144
48,549	34,880
52,373	45,219
	39,407
53,524	39,439
33,665	31,714
70,838	47,117
45,003	31,527
85,303	65,091
44,420	30,732
	{

vation Technici	~~~ <del>~</del> ~~~~~~~~~~~~~~~~~~~~~~~~~~~~~~~~
Max.	Avg.
51,518	48,120
45,065	39,780
50,094	43,074
46,549	38,719
	30,713
43,058	37,630
48,580	40,738
53,036	34,239
46,918	31,528
39,098	29,736
l ⁻	
	41,307
51,968	47,079
	15,604
61,244	46,936
54,264	43,781
61,461	36,591
59,965	vacant
73,020	62,781
42,174	28,362
172,174	20,302
	00.074
37,528	26,671
63,021	44,851
41,690	33,560
51,355	33,342
39,188	28,893
40,675	
68,248	56,889
00,2.0	36,000
	00,000
50.050	07.000
52,356	37,980
49,566	37,513
47,328	31,944
65,769	49,666
<del>-</del>	
L	

vation Techr	nician
Мах.	Avg.
72,200	58,636
49,636	31,861
45,439	39,397
59,970	46,410
54,204	44,268
61,431	42,886

TABLE W// OUEDIE	FIG OFFICE DOOL	TIONS (A)		·,···											-,	
TABLE XVI. SHERIF 1/1/13	F'S OFFICE POSI	HONS (A)				-										
		1		<u> </u>		-					· <del> </del>				+	-
	Sheriff			Chief Deputy and Deputies					Detention/Correctional Positions					Policy Data		
County	Min.	Max.	Actual	Title	No.	Min.	Max.	Avg.	Title	No.	Min.	Max.	Avg.	Avg Hrs/Wk	Court Time	Cars
Alamance	\$67,709	\$108,332	\$89,763	chief major	2	\$51,992 47,611	\$83,189 76,180	\$73,150 58,619	detention admin. detention shift supvr.	4	\$47,611 39,926	\$76,180 63,879	\$59,670 42,355	40	paid	yes
		1		captain	2	43,599	69,758	59,365	detention officer III	56	33,480	53,568	34,633	·	†	
				lieutenant	11	39,926	63,879	:49,073	detention officer II	8	32,037	51,261	32,751			
		<u> </u>		sergeant	24	36,561	58,498	43,384	detention officer I	23	30,660	49,053	31,275	<u> </u>	<u> </u>	_
				corporal	16	34,986 33,480	55,979 53,568	40,403 37,473								{
				deputy III	67	32,037	51,261	35,307	····							{
		+		deputy I	66	30,660	49,053	33,116			†					
Alexander	55,644	76,706	69,492	chief chief	1	39,380	54,286	46,811	detention admin.	1	29,282	40,366	38,421	42	comp time	yes
				captain	<u>1</u>	33,958	46,812	44,557	detention officer	7	24,032	33,128	26,728			
				sergeant	4	29,282 32,321	40,366 44,555	33,161 37,327	detention lieutenant	¦1	27,871	38,421	27,870		- <del> </del>	
		+		detective/investigator DARE officer	3	29,282	40,366	33,958			+				<del>-  </del>	+
				deputy	11	29,282	40,366	:30,273								
Alleghany	47,366	71,050	48,313	5 chief	1	32,060	48,090	42,548	detention admin.	1	30,533	45,799	30,533	no data	paid	yes
				lieutenant	1	30,533	45,799	31,144	detention officer I	2	20,665	30,998	20,665		1	
				sergeant		27,694	41,541	28,248	detention officer II	6	22,784	34,176	23,316	. <del> </del>	<u> </u>	- <del></del>
				detective/investigator deputy		27,694 25,120	41,541 37,679	28,248	}							}
Anson	58,085	85,744	75,516	* major	2	49,270	72,732	49,270	detention admin.	1	47,285	69,801	47,284	42	paid	yes
		1		captain	2	47,285	69,801	47,284	detention shift supvr.	5	28,861	42,605	28,863		1	1
		1		lieutenant	2	40,110	59,210	40,112	detention officer	6	27,698	40,887	28,090		1	
				patrol shift supvr.	4	34,023	50,225	34,758	admin. officer	2	32,652	48,200	34,592			
		+	+	detective/investigator	<u>}1</u>	32,652	48,200	35,949			÷					-}
····		+		investigator deputy	13	34,023 28,861	50,225 42,605	34,758 30,295								
		+		investigationc commander	1	34,023	50,225	34,592			+					
Ashe	67,155	94,887	79,827	5 major	1	51,933	73,383	71,592	detention admin.	1	40,083	56,637	45,351	48	paid	yes
				captain	<u>}1</u>	45,630	64,476	62,901	detention shift supvr.	1	32,334	45,690	39,396			
				lieutenant	3	41,932	60,557	51,352	jailer	17	29,688	41,949	30,134			
				sergeant detective/investigator	6	35,241 36,017	49,797 50,892	40,348 38,508						<del> </del>		
		+		deputy	9	32,334	45,690	32,784			<del></del>			+	+	-
Avery	52,364	73,022	55,652	chief	1	38,262	53,357	:48,396	detention admin.	1	36,790	51,304	46,534	:48	paid	yes
		1		lieutenant	1	35,375	49,331	40,585	detention shift supvr.	2	30,238	42,167	33,039		Ĭ	
				sergeant	2	32,706	45,608	35,189	detention officer	20	26,882	37,488	27,320		1	
		. <del> </del>		detective/investigator	5	31,448 27,957	43,854 38,985	37,938			. <del> </del>			<del> </del>	. <del> </del>	
Beaufort	74,906	104,868	93,966	deputy 5 chief	13	60,710	84,995	30,533 :76,932	detention admin.	1	46,515	65,121	52,020		paid	VPS
Deadlort	74,500	104,000	35,500	major	1	50,774	71,083	65,008	detention officer	18	30,900	43,260	33,685		ipaid	yes
		†		captain	2	46,515	65,121	57,494		1	1				1	
		1		llieutenant	3	45,095	63,133	46,455			1				1	
				sergeant	8	37,998	53,197	41,158								
				DARE officer corporal	\ ¹	37,998 33,740	53,197 47,235	:45,175 :35,588	}							
				detective/investigator	11	33,740	47,235	:36,751	}		+					
		·		deputy	14	32,320	45,247	33,997			·				1	-
Bertie	55,054	81,271	63,296	5 chief	1	44,602	65,840	:54,135	n/a					:42	comp time	yes
		1		lieutenant	∖1	41,000	60,523	42,596			1				1	
				sergeant	3	41,000	60,523	41,532								
				corporal school resource officer	8	36,136 34,644	53,343 51,142	36,136 34,644							-}	
				deputy	9	31,847	47,012	32,200	}						}	
Bladen		<del></del>	70,499	5 chief	1	42,166	53,416	54,344	detention admin.	1	39,669	50,255	45,394	42	paid	yes
[				captain	1	38,409	48,664	45,261	jailer III	1	29,658	37,565	34,267		1	
				lieutenant	3	35,912	45,504	38,962	jailer II	3	25,902	32,803	29,157			
		<del>. }</del>		sergeant	7	34,652	43,913	38,128	jailer I	7	24,635	31,209	25,906		·	-}
		·}		corporal investigator	7	33,415 34,652	42,326 44,686	36,619 38,021			·}					
<b></b>		<del></del>	+	deputy	20	29,658	37,565	30,702	<del>  </del>	+	÷			<del></del>	+	+
Brunswick	69,999	111,998	94,456	5 chief	1	55,665	89,066	89,895	detention admin.	1	48,499	77,598	63,048	40	paid	yes
		1	J	captain	4	48,499	77,598	67,666	detention lieutenant	2	37,748	60,397	41,238		]	
				lieutenant	5	43,124	68,998	60,381	jailer II	5	30,581	49,928	35,171			_}
		<del> </del>	+	sergeant	12	37,448	60,397	43,985	jailer I	55	28,790	46,064	31,383		+	-
		<del></del>		detective/investigator deputy	22 52	37,748 32,373	60,397 51,797	42,798 35,717			· <del> </del>					
		+		DARE officer	3	32,373	51,797	34,077			· <del> </del>			***************************************		
Buncombe			114,924	5 chief	<u>}</u> 1	62,080	94,913	94,913	detention admin.	1	62,080	94,913	94,913	40	paid	yes
				major	3	62,080	94,913	94,913	detention shift supvr.	14	38,265	58,498	42,248			
				patrol shift supvr.	5	38,265	58,498	53,556	detention officer	113	32,061	49,029	37,788			
				captain	5	52,074	79,590	71,171	ļļ						-}	
		<del>- }</del>		patrol commander investigations commander	\1 \1	52,074 52,074	49,590 49,590	71,171			÷					+
		·		lieutenant	13	45,590	69,733	:54,571			·					
		†	+	sergeant	4	38,265	58,498	43,320			†				1	7
				detective/investigator	22	38,265	58,498	43,238							.)	
		1		deputy	77	33,502	51,267	40,175							1	4
Burke	61,602	95,484	67,606	5 major	{1	48,266	74,812	51,584	detention officer IV	(1	37,815	58,616	40,951	43	paid	yes

	Sheriff			Chief Deputy and Deputies					Detention/Correctional Positions					Policy Data		
County	Min.	Max.	Actual	Title	No.	Min.	Max.	Avg.	Title	No.	Min.	Max.	Avg.	Avg Hrs/Wk	Court Time	Cars
				captain	3	43,778	67,857	44,470	detention officer III	/1	29,630	45,926	29,985			
				lieutenant	}8	37,815	58,616	40,252	detention officer III	- 31	28,218	43,740	30,015			
				sergeant	10	34,301	53,166	36,470	detention officer I	6	26,875	41,656	27,534			
				detective/investigator	12	32,667	50,634	34,753								
				deputy	35	29,830	45,927	32,720			.1	i				
Cabarrus	77,859	120,186	100,319	chief	}1	64,050	98,873	61,594	detention officer	100	32,339	49,941	38,344	no data	no data	no data
				captain	3	50,187	77,477	70,231		]						
				lieutenant	12	45,520	70,272	58,694			<u> </u>			1		
		!		sergeant	34	41,290	63,723	47,590						. i		
				detective/investigator	8	41,290	63,723	44,804								
				deputy	128	33,949	52,425	38,672						7	}	
				DARE officer	2	33,949	52,425	38,957	{							
Caldwell				]	}	7		-						-		
Camden	57,403	86,105	57,403	5 chief		49,587	74,380	49,587	see Pasquotank		Ţ			42	paid	yes
				lieutenant		42,835	64,252	46,000								
				sergeant		38,852	58,279	40,000			1			1	7	1
				investigator	1	33,562	50,343	35,623						1		
				deputy		31,964	47,946	:34,000								
Carteret	69,174	110,679	77,386	5 chief	2	57,319	91,710	58,423	detention admin.	1	39,380	63,008	42,500	40	comp time	ves
				captain	3	43,252	69,203	47,553	detention shift supvr.	4	:31,151	:49,842	26,533			
				detective/investigator	5	37,577	60,124	39,283	senior detention officer	3	28,255	45,160	27,947	***************************************		
		·		lieutenant	8	35,856	60,124	:41,553	detention officer	21	25,530	40,848	25,996	· <del>†</del>	<del></del>	
				sergeant	7	32,647	52,235	:36,753			+			-:		
		·		deputy	11	29,715	47,544	32,902	<u> </u>		<u> </u>	·		†	·	-
Caswell						+:=::::::::::::::::::::::::::::::::::::			<u> </u>		· <del> </del>			·	+	
Catawba	71,512	110,952	101,300	5 major	{	58,834	91,284	71,000	detention admin.		50,815	78,845	55,406	42	paid	ves
	1,514	110,332	101,000	cantain	{:	50,815	78,845	:52,032	detention admin.		36,115	56,024	38,143	+ <del>/************************************</del>	Para	703
				captain lieutenant	·{ <del>6</del>	46,087	71,513	50,238		36	31,198	48,400	31,514			
					9				detention officer	30	01,100	10,400	01,014	+		
				sergeant detective/investigator		41,804	64,864 64,864	43,972 42,786	·							{
				*	, jo				{							{
				corporal	<u>}/</u>	36,115	56,024	38,917			<del></del>			- <del></del>	<del>- į</del>	
				investigator	}′	37,915	58,834	39,680			<u> </u>					{
				deputy	80	34,402	53,352	37,522			4		}			
Chatham	84,420	130,851	92,513	chief	}1	66,146	102,526	72,487	detention admin.	;1	54,419	84,349	57,687	44	paid	yes
				investigations commander	}1	54,419	84,349	59,636	detention shift supvr.	5	38,674	59,944	39,640			
				patrol commander	/1	54,419	84,349	57,687	detention officer dual cert.		33,408	51,782	33,408			
				captain	<u> </u> 4	54,419	92,994	58,038	detention officer	13	31,817	49,316	33,447			
				lieutenant	8	47,008	72,863	:49,447								
		_ i		sergeant	9	40,608	62,943	44,445		i	i				. ]	1
				detective/investigator	14	40,608	62,943	41,705						1	3	3
				patrol shift supvr.	4	40,608	62,943	41,705	{ }					1	3	
				corporal	4	36,831	57,089	37,358	{							
			1	deputy	26	29,436	43,491	30,862	{							
Cherokee			62,200	5 chief	}1	38,669	63,271	50,275	detention admin.	1	37,200	60,512	49,833	40	both	yes
				lieutenant	2	35,776	57,883	40,212	detention shift supvr.	4	28,408	44,360	29,826	1	1	
				sergeant	3	33,039	52,903	42,656	detention officer	:18	26,426	:40,926	27,524			
				corporal	2	30,587	48,317	31,341			-					
				detective/investigator	7	29,454	46,292	:37,890			÷			1		
		}		deputy	9	29,454	46,292	30,946	}				{	1		}
Chowan			83,002	chief	1	35,730	63,629	60,633	detention admin.	1	34,061	60,633	vacant	40	paid	ves
				lieutenant	1	32,472	57,777	50,001	detention captain	1	30,956	55,055	35,730	· <del> -  -  -  -  -  -  -  -  -  -  -  -  -  </del>		
		<del></del>		sergeant	1	32,472	57,777	47,652	detention sergeant	2	25,587	45,414	28,828	÷	<del>†</del>	-
				DARE officer	3	30,956	57,777	:34,088	jailer	4	25,587	55,055	28,828			
				deputy	9	30,956	57,777	33,938	<del> </del>	·	÷-74571		<del>  :</del>	1		
Clav			42,200	patrol commander	<del></del>	150,000	0.,	42,975	detention admin.	1	<del></del>		31,598	42.5	paid	ves
:::/				detective/investigator		+		33,291	detention admin.	13			25,048	- <del> -  -  -  -  -  -  -  -  -  -  -  -  -  </del>	· italia	
				DARE officer		· <del> </del>		28,893			·†				- <del>{</del>	
					·····	· <del>{</del>		:29,137			÷					
Cleveland	62,244	97,182	92,736	deputy 5 major		51,612	80,574	73,368	detention admin.	1	42,792	66,798	54,090	42	comp time	yes
ncvcialiu	02,244	31,102	02,100	investigations commander		42,792	66,798	59,400	detention admin.	10	29,424	45,942	34,680		comp time	yes
				patrol commander	}	42,792	66,798	59,400	detention shift supvr.	:46	29,424	45,942	34,680	. <del>j </del>		{
						35,484	55,380		determon onicer	40	120,092	172,042	31,304	· <u></u>		
				patrol shift supvr.	, d			41,814	·		<u> </u>			· <del> </del>		
				lieutenant		35,484	55,380	40,836	<u></u>		<u> </u>					}
		. <del></del>		sergeant	15	32,310	50,442	37,194	<del>  </del>		<u> </u>	<del></del>				
				detective/investigator	2	30,858	48,132	35,484	}}							
		{		DARE officer		29,424	45,924	38,088	ļ <del> </del>						-‡	{
				deputy	42	29,424	45,942	32,310	<u> </u>		<u> </u>			4		
Columbus	53,865	107,661	69,550	chief captain	<u>{1</u>	41,408	82,212	54,183	detention admin.	<u> 1</u>	35,774	72,685	42,800	40.25	paid	yes
					3	35,774	72,685	45,014	chtef jailer		32457	65877	35106			
				lieutenant	4	32,457	65,897	38,383	squad leader	4	26,729	54,175	29,926	<u>. j </u>		
		1		patrol shift supvr.	5	29,452	59,146	34,407	asst. squad leader	4	25,465	51,588	26,722			}
				DARE officer	}1	29,452	59,746	36,342	detention officer	28	24,262	49,227	26,018			
				sergeant	6	28,087	56,892	31,881		)					_1	
				detective/investigator	10	28,057	56,892	31,203		7	1	-	1			1
		1		deputy	32	26,452	59,146	34,407		7	T	1		1		7
raven			93,130	ichief :	[1	48,916	98,822	78,172	detention admin.	1	59,008	119,240	63,323	40	comp time	yes
				captain	3	46,672	94,300	66,970	jailer II	6	30,608	61,840	33,408	1	7	
				lieutenant	8	40,552	81,828	43,226	jailer I	34	27,866	56,303	29,828	:		
				sergeant	11	35,229	71,178	:40,777	· · · · · · · · · · · · · · · · · · ·	·····	Ť	- <del> </del>		-:		
			~- <del>f</del> ~~~~~	investigator	8	35,229	71,178	38,859			÷			·		
							11 1, 170	:00,000	; (							
			·	zone deputy		33,615	67,919	36,652			- ;					

	Sheriff			Chief Deputy and Deputies		Min.		<u>.,</u>	Detention/Correctional Positions	Ţ		<u></u>		Policy Data	<u> </u>	
County	Min.	Max.	Actual	Title	No.	Min. 32,074	Max. 64,805	Avg. 36,134	Title	No.	Min.	Max.	Avg.	Avg Hrs/Wk	Court Time	Cars
Cumberland	96046	161646	161,482	deputy transport chief	1	76,454	128,672	85,645	detention admin.	1	66,713	112,278	81,232	42.5	comp time	ves
		+101010	1.0.,.02	major	-{:	66,713	112,278	79,568	detention shift supvr.	4	46,394	78,081	57,298		i comp amo	300
		+	†	captain	5	58,218	97,981	76,405	detention sergeant	20	38,734	65,189	45,961		†	
		1		lieutenant	5 22	53,181	89,504	64,441	detention corporal	34	35,348	59,490	41,017	Ţ	1	-}
		1	1	sergeant	54	44,353	74,646	55,265	detention officer	106	32,247	54,272	33,616	Ĭ	1	
				corporal	31	38,734	65,189	46,117						.i		
		-		detective/investigator	40	40,524	68,202	46,691		<del>-</del>		-	ļ	ļ	<u> </u>	
				deputy	166	35,348 53,181	59,490 89,504	40,700 64,683					·	<u> </u>	4	-}
				patrol shift supvr.		66,713	112,278	73,179	{			· <del> </del>	·	÷	· <del> </del>	-{
			+	investigations commander	-{:	66,713	112,278	79,939			+	·		÷	+	
Currituck		·	81,304	5 chief	1	50,153	69,563	65,575	detention admin.	1	44,298	61,365	54,645	42	paid	ves
		1		captain	1	47,941	66,465	65,124	detention shift supvr.	1	38,833	40,957	32,092			
	]			lieutenant	{1	46,118	63,913	56,984	detention sergeant	6	:33,370	46,062	39,103	<u> </u>		
				sergeant	10	42,477	58,814	45,083	intake officer	4	29,724	40,957	32,857		<u> </u>	
				detective/investigator	3	38,833 35,190	53,711	45,083	detention officer	18	27,904	38,409	29,511			
Doro	es 201	107,582	00 711	deputy	45	54,673	53,711 90,211	76,065	detention admin		43,873	72,391	53,000		hold	
Dare	65,201	107,562	90,711	s chief major	2	43,873	72,391	67,782	detention asst. admin.	-11	41984	69274	58743	40	paid	yes
				captain	2	49,735	79,576	58,412	detention shift leader	4	36,792	60,705	41,410	<u> </u>	+	
			·	lieutenant	3	41,984	69,274	54,818	detention asst. shift leader	6	36,792	60,705	37,584	†	<del></del>	- <del></del>
			1	sergeant	6	36792	60705	47583	detention officer	35	29,523	48,713	36,980		-	
		T		corporal	24	33,690	55,590	42,505		T	1	Ï		İ	1	1
		1		deputy	26	30,853	50,906	42,233					1		1	.}
Davidson			85,671	chief	.}1	55,695	83,543	68,778	detention captain		53,640	65,460	50,323	45	no	yes
				major	2	53,044	79,565	63,160	detention lieutenant	. 4	41590	62387	39661	ļ		
				captain	5	48,101	72,151	52,928	detention officer II	16	32,612	49,005	33,471	<del></del>	·	- <del>}</del>
			-	lieutenant	14	41,500 37,734	62,387 56,600	45,513 41,364	detention officer I	13	31,103	46,654	31,103	<u> </u>	·{	
				sergeant detective/investigator	10	35,925	53,888	39,355			+	· <del> </del>	·	<u> </u>	· <del>{</del>	-{
		†	1	corporal	23	34,237	51,356	39,404		+	†	†	-	†	†	†
				deputy II		32,612	49,005	36,227						·		
				deputy I	20	31,103	46,654	31,636		7	1	1	1	1		
Davie	57,351	88,939	74,609	chief	{1	49,542	76,829	57,221	detention admin.	1	44,936	69,686	52,408	40	paid	yes
		1	1	captain	3	44,936	69,686	51,556	asst.detention admin.	11	38,817	60,198	42,700	<u> </u>	<u> </u>	1
				lieutenant	8	38,817	60,198	43,414	detention sergeant	4	33,532	52,001	36,007	ļ		
		- <del></del>	ļ	detective/investigator	7	33,532	52,001	37,847	detention officer II	4	31,935	49,525	34,979	ļ	<u> </u>	
				sergeant DARE officer	9	33,532 31,935	52,001 49,525	36,157 38,556	detention officer I	15	28,966	44,921	31,052	<del>ļ</del>	<del>. }</del>	
				corporal	5	31,935	49,525	33,521					-}	<u> </u>	· <del>{</del>	-{
			·	deputy	14	28,966	44.921	31,056		- <del> </del>	<del></del>	÷	- <del></del>	†	<del>†</del>	- <del></del>
Duplin	58,005	80,500	70,707	5 captain	2	43,960	78,067	50,498	detention admin.	1	32,023	56,868	37,520	42	paid	yes
		T		lieutenant	7	39,037	69,320	40,899	detention shift supvr.	4	27,331	48,537	28,347			
		1		sergeant	6	34,662	61,555	35,846	jailer I	8	24,268	43,099	24,450	X	1	
		1		detective/investigator	5	33,316	59,166	34,972			1	1	1			4
			.4	deputy	22	29,083	52,537	30,105			4	ļ		4	4	
Durham			123,648	5 chief major	<u>1</u>	62,791 54,143	108,096 93,210	86,342 83,122	detention admin.	. 1	59,763 44,439	102,888 76,502	86,398 63,262	42	paid	yes
		+	<del></del>	captain	6	51,534	88,718	72,322	detention shift supvr. detention staff sergeant	10	40,261	69,307	54,988	<del> </del>	<del></del>	
				lieutenant	12	46,687	80,374	64,529	detention sergeant	29	38,319	65,968	51,584	<u> </u>	·	-{
		†	-	sergeant	15	40,261	69,307	58,172	detention officer II	26	33,043	56,885	52,564	†	†	1
				corporal	15	36,472	62,791	:51,771	detention officer I	121	29,933	51,534	34,625	·	†	
				deputy	108	33,043	56,885	40,701		1	Ĭ	]	1	J	I	
				investigator	5	33,043	56,885	36,248					1		1	
Edgecombe	55,306	86,259	91,000	chief	<u>}1</u>	47,656	74,326	48,847	detention admin.	11	38,117	59,450	38,117	40	paid	yes
			.4	lieutenant	4	44,237	68,994	45,343	detention lieutenant	1	35,383	55,185	37,731	. <del> </del>		
			·	sergeant	16	38,689 35,914	60,342 56,013	36,470	detention corporal	,p	32,359 30,038	50,469 46,849	32,884 30,037	<del></del>	<del>-}</del>	
		<del>-</del>	+	detective/investigator corporal	5	35,914	51,996	36,470	detention corporal	33	27,065	42,212	27,065	<del> </del>	<del></del>	+
				deputy	20	30,488	47,551	31,453	detention officer					÷	·	
Forsyth	99,182	161,170	119,954	5 ichief	1	75,715	123,037	93,683	detention admin.	1	67,780	110,143	84,573	43	paid	yes
		1	1	captain	5	56,742	92,206	74,214	detention lieutenant	5	51,722	84,048	61,341	:	Ţ	- <del></del>
		I	1	lieutenant	12	51,722	84,048	62,055	detention shift supv.	2	51,722	84,048	61,341	L	J	
				sergeant	25	46,955	76,302	53,056	detention sergeant	20	46,955	76,302	53,871	Į		]
		1	1	corporal	23	39,053	63,462	44,282	detention corporal	21	39,053	63,462	43,463		1	
				detective/investigator	18	36,518	59,342	41,082	detention officer	183	32,486	52,789	35,747	ļ	ļ	
F10:-		00.000	76,904	deputy 5 chief	118	32,485	52,789	34,909	{		39,082	55,832	40.070			{
Franklin	67,816	96,882	76,904		1	46,963	67,090	55,768	detention admin.	17			40,976	42	paid	yes
			<del></del>	captain sergeant	7	44,855 37,329	64,079 53,326	48,199 47,259	detention shift supvr. detention officer	21	32,524 29,670	46,463 42,390	34,000 29 151	<del></del>	<del></del>	
			-	investigations commander		40,919	58,456	42,844	actorition onicei	-15	20,070	172,000	29,151	÷	<del></del>	
		†	+	investigations commander	13	37,329	53,326	39,937		†	†	†		†		+
		†	1	deputy	31	34,053	48,647	36,730		1	†	1		;		
Gaston	77,752	120,521	105,255	3 chief	1	68,283	105,842	79,978	detention officer	74	31,326	48,557	33,647	43	no	yes
		1		major	2	59,967	92,952	74,085		1			7	1	1	7
		I		captain	10	50,981	79,024	59,898	I	J	1	I	<u> </u>	Ĭ	1	1
		1	.]	sergeant	22	40,617	62,958	46,764		.]	1		]			
			4	detective/investigator	33	35,670	55,290	41,026	_	4	ļ	ļ	4	ļ	4	
				patrol shift supvr.	21	44,772	69,399	59,509	{			.ļ	.}	<u> </u>		-{
		.1		DARE officer	57	38,063 59,967	59,000 92,952	47,304 66,820						<u> </u>	1	
				investigations commander	6											

	Sheriff			Chief Deputy and Deputies					Detention/Correctional Position					Policy Data		
County	Min.	Max.	Actual	Title	No.	Min.	Max.	Avg.	Title	No.	Min.	Max.	Avg.	Avg Hrs/Wk	Court Time	Cars
Gates	54,182	70,182	64,812	5 chief	<u>}1</u>	39,180	50,571	40,772	n/a		1			42	paid	yes
				captain	{1	35,716	46,262	39,848			<u> </u>					
				sergeant		34,088	44,154	34,088								
				deputy	}6	29,819	38,622	31,193								{
Graham		1									.i					
Granville	56,489	99,644	86,881	chief	{1	42,166	74,379	57,640	detention admin.	1	36,430	64,263	56,056	no data	no	yes
				lieutenant	}3	38,246	67,466	55,527	detention shift supvr.		31,470	55,514	45,384		}	}
		1		sergeant	9	33,036	58,274	47,305	relief sergeant	4	27,164	47,916	30,604	1		
				detective/investigator	10	33,036	58,274	41,847	shift sergeant	4	28,535	50,334	35,438	. J	}	
		_1		corporal	9	31,470	55,514	39,171	transportation officer		29,963	52,854	35,437			
		1		deputy	22	29,963	52,854	35,070	detention officer	14	25,890	45,668	28,600			
Greene		1	54,000	⁵ major	}1	33,843	47,215	40,528	detention admin.	]1	32,265	47,215	32,265	40	no data	yes
		1		captain	<b>1</b>	32,265	45,003	33,748	jailer	17	21,970	37,106	22,668			- {
				lieutenant	1	30,727	42,849	30,727						1		
		1		sergeant	{1	29,280	40,827	32,036	}					1	1	}
		1		deputy	13	26,620	45,003	28,412	{							
Guilford	104,317	177,339	136,493	chief	}1	81,735	138,950	111,769	detention admin.	4	64,042	108,871	86,344	40-42	paid	yes
		I.	]	major	2	70,606	120,030	99,182	detention shift supvr.	24	52,687	94,047	61,969			
		7		captain	9	64,042	108,871	82,001	detention corporal	24	45,513	77,372	53,473	-		7
				lieutenant	9	55,322	94,047	71,724	detention officer II	4	39,316	66,837	49,879	1		
				sergeant	24	52,687	89,568	63,836	detention officer I	237	33,963	57,737	36,172	1		
				investigations commander	7	52,687	89,568	:60,466			1			1		
			3	DARE officer	}14	39,316	66,837	55,334							[	{
			.1	patrol commander	9	64,042	108,871	81,775			1					
				detective/investigator	19	39,316	77,372	48,174			1			1		
		1		corporal	79	39,316	66,837	50,731						1		1
		1		deputy	135	33,963	57,737	41,523	[ ]					7	}	}
Halifax	57,660	93,601	90,177	chief	1	54,865	89,063	63,685	detention admin.	1	30,223	49,061	36,868	;55	comp or pay	yes
		7	7	major	2	52,206	84,474	:57,660	chief jailer	1	30,223	49,061	38,258	7		
		Ţ	7	captain	<u>}1</u>	47,267	76,729	47,267	detention shift supvr.	5	28,752	46,683	30,008	1		
		T	7	lieutenant	8	35,081	56,949	34,975	jailer	15	26,038	42,267	31,129	1		7
		-1		sergeant	5	33,381	54,187	37,227					}			
				investigator	4	33,381	54,187	43,365	· ·		†					
		+	+	patrol shift supvr.	8	30,223	49,061	32,147			†			· :		
				detective/investigator	4	33,381	54,187	43,365	<u></u>		÷					
		· <del></del>	· <del>/</del>	deputy	fi	<del> </del>		28,568	<del></del>		<del></del>	~ <del> </del> ~~~~~		·		4
Harnett						· <del> </del>			<u>}</u> }					·		
Haywood	55,739	83,607	74,285	5 chief	{1	40,959	61,437	53,110	detention sergeant		27,309	40,964	34,005	42.5	paid	Ves
,				captain	{ <del>;</del>	37,505	56,259	47,248	detention officer	22	25,008	37,512	26,660	+12.0	Paid	
				lieutenant		34,345	51,518	40,079	detention officer intern	······ <del>[</del>	20,970	31,455	25,252			}
		+	+	i de la companya de	- 6	28,539	42,808	35,591	determion officer intern		20,370	31,433	25,252	<del></del>		-
				sergeant detective/investigator		32,866	49,299	36,171	}{							
					9	28,539	42,808	32,073	{				}	· -	{	{
Llandaman			00 740	deputy	20		90,043	81,600	detention admin	·····	45,885	71,136	50,939	140	noid	
Henderson		<del>)</del>	88,740	5 chief	{:	58,115 49,650			detention admin.		40,789	63,253	52,478		paid	yes
		<del>-</del>		major	{1		76,960	71,604	shift sergeant	10				<del></del>		
				captain		45,885 45,885	71,136 71,136	52,749 63,240	detention officer III		33,530 32,240	54,059	38,002 32,400			
				investigations commander	}!		71,136		detention officer I	23	30,992	48,069	30,992			
				patrol commander		45,885		65,280	detention officer i	3	30,992	48,069	30,992	÷		
				lieutenant	} <del>o</del>	42,453	65,790	59,620	{							{
			- <del> </del>	sergeant	}6	39,250	60,819	49,965			<del></del>		}			
				patrol shift supvr.	5	40,789	63,253	53,240	<u> </u>							
				corporal	22	34,902	54,059	41,869	<u> </u>							
		1		deputy II	8	32,240	50,003	32,475		l	1		{			
Hertford	70,547	109,348	88,580	5 chief	1	39,283	60,889	49,558	detention admin.	11	32,318	50,094	31,379	36	paid	ves
		· · · · · · · · · · · · · · · · · · ·	+,	<del>  </del>	}:	4			·	<del>\</del>				+		- <del></del>
				major captain	}]	37,413	57,990	45,995	detention lieutenant		27,918	43,272	29,625			{
		·			{1	35,631	55,229	42,017	detention sergeant	14	25,323	39,250	26,203	<del>-</del>		<del></del>
		·		lieutenant	<u>~</u>	33,934	52,598	40,693	detention officer	19	22,299	34,564	33,789			
				sergeant	<u>3</u>	30,779	47,709	34,107	<b>;</b> }							
				detective/investigator	(3	30,779	47,709	35,491	ļ}		ļ					
				deputy		27,918	43,272	31,764			<u> </u>					}
Hoke		<del>.</del>		<u> </u>	}	<u>}</u>					<b></b>					
Hyde		4	67,139	5 chief	<u>}1</u>	38,924	57,458	40,495	detention admin		34,304	50,640	41,637	42.75	paid	yes
				sergeant	<u>}1</u>	34,304	50,640	43,114								}
		1	1	corporal	<u>}1</u>	31,533	46,549	38,496			1					_{
			. J	deputy	}9	30,234	44,631	32,500			1					
Iredell	66,883	103,737	101,688	² chief	<u>{1</u>	55,872	86,657	78,040	jailer III	9	32,570	50,516	38,518	42	paid	yes
		.1		major	{1	48,820	75,720	62,025	jailer II	20	31,137	48,294	33,104	J		}
				captain	7	44,620	69,207	57,698	jailer I	29 9	29,677	46,170	32,020			
		1		lieutenant		40,782	63,253	53,179	bailiff	9	31,137	48,294	35,835	1		
		.1		detective/investigator	22	35,635	55,270	40,969			1					
		1	7	sergeant	29	35,635	55,270	41,641		7	T	1	1			
				DARE officer	0	31,137	48,294				†					
				deputy	47	31,137	48,294	35,666			÷			· <del>†</del>		
Jackson	61850	121268	105,571	5 chief		47,638	82,939	70,787	detention admin.	<del></del>	35,548	61,890	47,843	40	paid	Ves
	0.1000	121200	100,071	major	}	45,369	78,969	56,411	detention admin.	!	129,245	50,917	31,042	·+~	para	
		· <del> </del>		lieutenant	6	39,191	68,234	53,888	detention officer I	15	27,853	48,492	29,362	÷		
		<del>.                                    </del>				35,548	61,890		, determination of the	10	21,000	70,702	25,502	+		
				sergeant	10			50,044	<del> }</del>		÷				}	}
		÷	- <del> </del>	corporal	¹⁰	32,243	56,136	37,311	<del>  </del>		<del></del>	<del></del>		. <del> </del>		
				detective/investigator	4	32,243	56,136	37,849	}}							
		1	[	deputy	17	29,245	50,917	31,107	<u> </u>		.i	1	1	1	1	}
				DARE officer		35,548	61,890	42,483								

	Sheriff			Chief Deputy and Deputies					Detention/Correctional Position			<u></u>		Policy Data		
ounty	Min.	Max.	Actual	Title	No.	Min.	Max.	Avg.	Title	No.	Min.	Max.	Avg.	Avg Hrs/Wk	Court Time	Cars
nston	70,082	118,957	105,731	5 captain	5	47,159	80,050	57,466	detention admin.	1	51,497	87,413	63,125	40	paid	yes
				lieutenant	}7	41,325	70,148	48,249	detention officer II	21	3,036	44,824	33,127			
				sergeant	²	36,213	53,449	40,474	detention officer I	17	29,061	42,893	29,184			
				detective/investigator	20	37,841	55,855	42,284								
				deputy	61	34,652	51,152	37,475								
	40.047		57.470	-}	}	44.404	50.004									{
nes	49,817	63,349	57,473	major		41,424	52,281	41,424	detention admin.		29,883	37,630	29,883	48	paid	yes
				captain		37,630	47,446	37,630						<del></del>		
				lieutenant		34,336	43,058	34,336								
				sergeant detective/investigator	\Z	32,807 32,807	41,424 41,424	32,807 32,807								
						28,486	36,930	28,486								
				deputy DARE officer		28,486	35,930	28,486	{}							
20			92,585	5 chief		56,908	79,672	67,640	detention admin.		45,447	63,626	48,703	43	paid	woo
		{		captain	3	47,539	66,554	54,424	detention admin		33,174	:46,444	35,590		paiu	yes
				major	{ <del>5</del>	47,539	66,554	56,265	detention officer	19	31,715	44,401	33,321	·		
				lieutenant	5	41,538	58,153	44,885	, determent officer				00,021			
				sergeant	12	39,712	55,596	40,903								}
				patrol shift supvr.	3	41,538	58,153	42,784			~÷~~~~	<del> </del>			<del></del>	
				detective/investigator	5	39,712	55,596	40,903								
				deputy	17	34,700	48,580	35,741	<del></del>							
enoir	54,602	96,351	94,000	5 chief	{;;'	41,452	73,146	70,000	detention admin.		36,117	63,733	53,616	40	paid	ves
				captain	·····}i·····	36,117	63,733	:51,032	jailer II	32	26,185	46,207	26,186			
				investigator	8	31,468	55,529	133,887	jailer I	8	25,010	44,134	25,010	+	+	
				lieutenant	·····{7	32,947	58,138	44,310		<del> </del>						
				detective/investigator	3	31,468	55,529	33,887								
				sergeant	§	30,055	53,036	36,619								
				deputy	32	27,416	48,378	30,262								
incoln	74,812	114,131	78,624	* chief	1	61,402	93,673	64,530	detention admin.	1	41,362	63,100	46,833	43	paid	yes
	<del> </del> <del></del>			lieutenant	6	41,362	63,100	49,413	asst detention admin.	<del> </del>	39,369	60,060	40,359			
				sergeant	4	39,369	60,060	42,175	sergeant	4	35,666	54,411	36,563			
		+		corporal	14	35,666	54,411	37,684	senior detention officer	5	29,273	44,658	32,744			
				investigator	15	32,312	49,294	40,898	detention officer	24	27,862	42,506	29,913			
				sr. deputy	10	32,312	49,294	36,363								
				deputy	52	30,755	46,918	33,731								
cDowell	56,046	82,369	61,140	chief	1	48,282	70,096	58,176	detention admin.	····· <del>i</del> 1	35,832	52,669	38,136	48	paid	ves
JOWEII				detective/investigator	5	30,870	45,376	31,254	jail lieutenant	1	33,255	50,115	32,040			
				captain	2	38,610	56,747	44,814	jail sergeant	71	30,890	45,376	30,870			
				lieutenant	5	34,950	51,376	39,090	iailer II	1	30,108	45,376	30,870			
				investigations commander	2	39,576	58,174	41,592	jailer I	12	26,592	39,098	27,948			
				patrol commander	1	32,442	36,282	36,282	***							
				patrol shift supvr.	1	39,576	58,174	41,592	· i · · ( · · · · · · · · · · · · · · ·							
				investigator	1	37,668	55,353	:40,566								
				DARE officer	1	32,442	47,686	36,282								
		1		deputy	23	27,948	41,079	27,948			1					
lacon	61,677	92,516	80,340	5 chief	1	36,063	54,095	48,294	detention admin.	1			34,300	no data	no data	yes
Madison		1	61,004	5 chief	1	1		52,520	detention shift supvr.	1	1		29,694	42	paid	yes
				captain	<b>1</b>			49,440	detention officer IV	8			29580			
		1		detective/investigator	3	]		39,643	detention officer III	}1			29287			
				sergeant	2			37,774	detention officer II	3	1		26,295			
				deputy	10			33,741	detention officer I	2			24,024			
lartin	52,723	84,284	64,237	5 chief	1	38,763	61,965	47,229	n/a					42.75	paid	yes
				lieutenant	2	354,869	56,730	:39,170								
		T.		sergeant	4	31,098	49,711	35,952								
				corporal	7	32,507	51,968	31,296	1 1						. 3	
				detective/investigator	5	32,507	51,968	34,036	[ ]							
				DARE officer	<u>}1</u>	28,478	45,526	30,667				L				
		-X	3	deputy	}15	28,478	45,526	30,070				X				
ecklenburg	112,800	148,050	169,596	5 chief	}1	94,800	124,425	128,990	detention admin.	}1	94,800	124,425	128,990	43	paid	yes
				major	(5	61,600	80,850	97,839	detention captain	17	57,380	75,311	85,691			
				captain	[17	57,380	75,311	83,956	detention sergeant	60	47,853	62,807	63,742			]
		.1		sergeant	25	47,853	62,807	64,593	detention officer	552	32,800	43,050	41,893		1	
				deputy	211	32,800	43,050	44,641	detention officer trainee	36	32,800	43,050	35,631			
itchell	no data			chief	}1	44,033	62,905	41,936	n/a					:36	no	yes
				captain	[1	37,640	53,772	36,540	i I							
		_1		lieutenant	2	34,801	49,715	33,622		I						
		.1		detective/investigator	4	34,801	49,715	33,460								
				deputy	8	30,938	44,198	31,202								
ontgomery			63,444	5 chief	<u>}1</u>	35,148	56,316	45,000	detention admin.	]1	29,748	47,676	29,786	42	paid	yes
				major	{1	33636	53916	38695	detention shift supvr.	2	26,436	42,408	27,060			
				captain	3	32,292	51,792	37,152	jailer II	4	23,520	37,728	23,825			]
				sergeant	3	31,008	49,680	33,964	jailer I	12	21,780	34,968	22,956			
				detective/investigator	}4	29,748	47,676	30,750								
		7		DARE officer	1	31,008	49,680	33,576								
		7		deputy		26,436	42,408	27,935		<u>-</u>	T	1		1		
oore	70,000	115,180	113,477	chief	<u>{1</u>	57,634	90,485	80,866	detention admin.	1	47,416	74,443	65,841	40	paid	yes
				major	1	54,890	86,177	69,020	detention shift supvr.	6	32,093	50,386	36,993			
		1		captain	6	47,416	74,443	65,254	detention officer	26	29,110	45,702	32,483		7	
				lieutenant	4	43,008	67,522	51,042							;	
				sergeant	11	37,152	58,329	44,789	7-1							
	1															{
		5		:detective/investigator	14	37,152	58,329	43,783	1 1				1	:	1	5


	Sheriff	-	7	Chief Deputy and Deputies		<del>-,</del>		<del></del>	Detention/Correctional Positions	<del></del>	+	·		Policy Data	7	<del></del>
County	Min.	Max.	Actual	Title	No.	Min.	Max.	Avg.	Title	No.	Min.	Max.	Avg.	Avg Hrs/Wk	Court Time	Cars
Nash	68,225	109,160	71,590	5 chief	1	59,273	94,837	63,357	detention admin.		51,496	182,394	55,376	42	paid	yes
		· ·		captain	1	53,968	86,349	:60,743	asst. detention admin.	2	42,690	68,304	50,025	1		
			1	lieutenant	5	51,496	82,394	56,431	detention shift supvr.	4	37,089	59,342	41,126	-		
		1		sergeant	6	42,690	68,304	50,576	senior detention officer		31,146	49,834	35,135	J	J	7
		]		detective/investigator	3	42,690	68,604	42,448	detention officer	38	28,604	45,766	32,091			
				corporal	7	39,089	59,342	44,235			<u> </u>	.ļ				
				investigator		37,089	59,342	51,059			ļ					
Na 11			440.000	deputy	39	33,915	54,264	37,876	d-44i	-	14.004	00.044	40.044	140		
New Hanover			113,322	chief major		79,558 69,579	122,078 106,699	102,470 88,310	detention sergeant detention corporal		41,621 35,214	63,814 54,018	42,314 37,490	. 42	no	yes
				captain	2	58,822	90,272	74,707	detention officer	55	32,365	49,691	33,490			{
				lieutenant	21	49,525	75,982	59,347	determent officer		02,000	140,001	55,450	+		
		·		sergeant	40	45,906	70,429	52,148		+	<del></del>	÷				
		Ť		detective/investigator	45	41,621	63,814	44,910		1	İ	†	1	1		1
		1		corporal	23	38,085	58,344	42,243						-	- 1	
				deputy	177	35,485	54,413	37,743			1	]				
Northampton	54,032	95,345	78,344	5 chief	<u></u> 1	40,320	71,148	vacant	detention admin.	]1	40,320	71,148	51,611	40	no	yes
		4		detective/investigator		38,571	64,534	43,470	detention sergeant	3	28,654	5056+4	33,613	1		
				patrol shift supvr.	}1	38,571	64,534	40,416	detention officer	13	24,753	46,679	27,456			{
				investigator DARE officer	3	33,171	58,534	36,382			. <del> </del>			. <del></del>	-}	}
<u> </u>		<del></del>	. <del> </del>	deputy		36,571 34,830	64,534 61,461	43,479 33,465			<del> </del>	. <del> </del>	- <del> </del>	÷		- <del></del>
				deputy (trainee)	10	34,630	01,401		}		÷	+		+		
Onslow	70,196	112,314	97,472	s chief	1	64,900	103,841	64,900	detention admin.	1	55,477	88,763	56,763	42	paid	yes
		+	+	major	4	55,477	88,763	61,701	detention lieutenant	5	42,158	67,453	44,008	† <del></del>	1	- <del> </del>
		1	†	captain	8	45,598	72,957	50,546	detention 1st sergeant	5	38,978	62,364	40,927			
		1	]	lieutenant	6	42,158	67,453	52,650	detention sergeant	11	34,851	55,441	36,384		- T	1
			]	patrol shift supvr.	5	40,537	64,859	45,215	detention officer	84	27,385	43,816	29,292	Ĭ	_1	
		1		sergeant	14	38,978	62,364	43,550								
				detective/investigator	15	38,978	62,364	40,405								
			100 500	deputy	66	32,037	51,259	35,904				1		+		<del></del>
Orange	80,994	132,071	123,562	major	}1	62,272 51,931	103,173	71,135	detention officer	32	31,693	51,678	33,277	:40	paid	yes
				captain lieutenant	\ <del>2</del>	47,048	84,680 76,715	57,570			<del></del>					
				sergeant	12	42,622	69,501	47,426	{		· <del> </del>		}	÷		{
				linvestigator	8	42,622	69,501	53,607				·		· <del>†</del>		
			·	investigations commander	1	44,781	73,020	54,289		<del></del>	·	÷	-	+	+	-
				deputy	36	34,984	57,043	:37,308	}		÷			1		
Pamlico	44,227	78,542	67,575	5 captain	2	31,428	55,814	44,563	detention admin.	1	27,148	48,209	42,153	no data	no data	yes
				investigator	1	25,856	45,916	43,431	asst. jail administrator	1	23,546	41,347	3,060			
				detective/investigator	2	24,710	43,879	33,603	shift sergeant	4	23,546	41,347	26,397	I	1	
				DARE officer	{1	24,710	43,879	37,205	detention officer	16	23,546	40,145	24,136			
				deputy	}7	23,749	42,174	27,583								_
Pasquotank	57,815	79,168	72,446	5 chief	1	41,356 37,558	57,898 52,581	52,131 47,540	n/a		<del> </del>	ļ		<del>4</del> 0	no	yes
				lieutenant sergeant	{Z	35,025	49,036	44,475								
		+	-	investigator	0	35,025	49,036	44,347			<del> </del>	<del></del>		÷		
				deputy	23	31,227	45,491	36,838			<del>}</del>	÷		+		
Pender	69,069	110,510	86,000	* major	1	54,117	86,588	55,199	detention admin.	4	49,086	78,538	51,540	40	comp time	ves
		111717.15	122222	captain	3	49,086	78,538	50,068	detention sergeant	11	40,383	64,613	40,383			
		1		patrol commander	1	49,086	78,538	50,068	detention shift supvr.	2	36,629	58,606	36,812	1		
		1		investigations commander	1	49,086	78,538	50,068	detention shift leader	4	31,641	50,626	31,720	1	1	
		. [	]	lieutenant	7	42,402	67,844	43,070	detention deputy II	1	33,223	53,157	37,381			
				detective sergeant	6	40,383	64,613	40,383	detention officer	9	28,700	45,919	28,775		1	
				sergeant	6	36,629	58,606	36,937								
			ļ	detective/investigator	2	38,460	61,536	38,460			ļ	. <del> </del>			<del></del>	
			{	deputy II	<u>3</u>	33,223	53,157	35,069	{		<del>}</del>	÷				
				deputy I	26	30,135	48,215	30,295						J		
Perquimans	45,894	69,502	58,574	detective/investigator	1	33,723	51,070	38,110	n/a					43	no	yes
#iii		- <del></del>	1	sergeant	2	32,271	48,871	34,732		1	† 	†		1		
		7	T	deputy	8	29,392	44,512	30,713		1	T	7	1	†	1	7
Person	65,860	102,083	77,484	chief	1	53,872	89,501	59,184	detention admin.	1	44,085	68,301	49,044	42	paid	yes
		1	1	captain	3	47,753	74,018	54,416	detention shift supvr.	4	31,951	59,524	36,194			
				lieutenant	2	40,663	63,028	47,957	detention lieutenant	1	36,045	55,869	40,008			
			4	sergeant	9	37,523	58,161	46,054	senior detention officer	3	29,484	45,700	33,090			_
				detective/investigator	7	36,045	55,869	41,113	detention officer	21	28,323	43,900	29,824			
Ditt			94 304	deputy	16	33,262	51,556	36,800	detention admin		62 722	100 716	60.000	ino data	no data	no data
riu			84,304	chief captain	3	66,782 55,363	105,550 87,502	74,228 57,848	detention admin. detention officer advanced	1	63,723 38,408	100,716	69,989 44,174	no data	no data	no data
				lieutenant	<u>8</u>	50,408	79,669	:54,318	detention officer intermediate	11	36,305	57,380	41,009		}	
		+	+	advanced sergeant	8	43,794	69,216	50,798	detention officer basic	84	34,644	54,752	37,216	†	+	
		+	-	intermediate sergeant	2	41,739	66,048	49,875			1.25.	1	<del> </del>	÷		
				basic sergeant	1	39,875	63,021	42,797	{		†	-				
		†	1	deputy advanced	15	38,048	60,136	46,179		1	†	1		-		1
		·	†	deputy intermediate	5	36,305	57,380	42,892			÷	1				-
		7		deputy basic	37	34,644	54,752	39,073			T	7	1	:		7
		1		DARE officer	1	36,305	57,380	44,851	3		1			1	J	
Polk	43,516	71,306	61,487	chief	1	39,470	64,676	48,090	senior detention officer	1	part-time	I	25,000	36-48	comp time	yes
		.1	.)	captain	1	34,096	55,870	43,594 2	detention officer BLET	2	28,050	45,963	29,839			
			1	lieutenant	3	30,925	50,674	37,680	detention sergeant	1	25,442	41,690	28,186	1		
	,	1		sergeant	{	29,454	48,264	1	detention officer sr.	1	25,442	41,690	37,816	1	1	}

	Sheriff			Chief Deputy and Deputies					Detention/Correctional Positions					Policy Data	{	
County	Min.	Max.	Actual	Title	No.	Min.	Max.	Avg.	Title	No.	Min.	Max.	Avg.	Avg Hrs/Wk	Court Time	Cars
				patrol shift supvr.	4	29,454 29,454	48,264 48,264	32,551 33,595	detention officer I	4	23,078	37,816	25,481			
				detective/investigator deputy	11	29,454	48,264 45,963	33,595								}
) and alah	70.012	1100 507	02 000		{!!	57,595	89,336	70,113	datastian admin		E4 042	85,093	60,466	40.5		
Randolph	70,013	108,597	93,808	chief major	2	54,912	85,093	60,466	detention admin.		54,912 45,427	70,013	49,962	42.5	comp time	yes
				investigations commander	····· <del>/</del>	49,962	77,189	52,395	detention captain	4	39,416	60,466	44,127		<del>{</del>	
				patrol commander	1	49,962	77,189	54,912	detention sergeant	4	34,195	52,395	37,814			
				captain	4	52,395	81,037	55,583	detention corporal	5	32,656	49,962	36,371			
		1		patrol shift supvr.	4	45,427	70,013	50,263	jailer	39	29,723	45,427	32,913	1		
		1		investigator	10	45,427	70,013	48,576	1 3							3
				lieutenant	4	43,347	66,664	49,601		)						
		-4	{	DARE officer	{1	35,838	54,912	40,372	}						}	
		<del></del>		sergeant	15	35,838	54,912	39,881			<del>-</del>			<u> </u>		
				detective/investigator	13	34,195	52,395	37,662								}
				corporal	18 85	34,195 31,158	52,395 49,962	37,401 34,297	<del></del>		· <del> </del>				{	
Richmond	791,814	115,633	83,640	deputy 5 chief	1	41,082	59,782	51,931	no data		÷			:45	paid	
Robeson	82,531	102,340	102,340	5 major	3	51,451	63,799	61,741	detention admin.		51,451		56,567	:40	paid	ves
				captain	2	43680	54163	54163	jailer II	7	31,248	38,747	37,497			
				lieutenant	12	40,572	50,308	48,686	jailer I	20	29,693	36,820	30,881	7		}
				sergeant	16	35,910	44,528	43,092	Ť (* * * * * * * * * * * * * * * * * * *		1	1				
		1		detective/investigator	25	35,910	44,528	:43,092	:		-			1	7	
			3	deputy	60	31,248	42,601	36,737		)	1		3			(
				investigator	1	34,356	42,601	37,106								
Rockingham	70,660	88,325	91,117	⁶ major	1	54,251	81,377	62,118	jailer II	38	32,018	48,027	33,384	42	no data	yes
		4		captain	3	49,728	74,591	54,497	jailer I	2	30,600	45,901	32,793			
				lieutenant	6	43,578	65,367	45,760								
				sergeant	6	39,881	559,823	42,685	<del>-</del>		<del>-</del>		}			
Rowan	71,697	113,817	92,140	investigator chief	13	34,976 58,895	52,464 93,496	39,248 87,281	detention admin.		46,057	73,114	67,266	36-48	noid	woe.
Rowan	/1,09/	113,817	92,140	captain		46,057	73,114	62,841	detention shift supvr.		36,016	57,182	44,804	36-48	paid	yes
		<del>-                                    </del>		lieutenant	7	39,740	63,090	53,103	master detention officer	9	31,079	49,336	33,528		<del>}</del>	
			{	sergeant	10	36,016	57,182	46,718	detention officer	55	29,589	46,966	30,894			
				detective/investigator	16	32,644	51,821	39,450	- Cottoniaen emeel		20,000					
				deputy	41	29,589	46,966	33,065	†					1		}
Rutherford						1		1						1		
Sampson		_1		1 1		I		I			I			T		
Scotland	55,548	78,480	71,100	5 chief	}1	46,404	65,568	59,400	detention admin.	]1	33,864	47,856	39,276	42	paid	yes
		T		captain	3	38,760	54,768	44,240	asst. jail administrator	<b>1</b>	32,376	45,756	33,192			
				detective/investigator	5	38,364	47,856	36,478	detention sergeant	4	27,048	38,220	29,148			}
				lieutenant	5	32,376	45,756	36,499	detention officer II	7	25,860	36,540	26,508			
			{	patrol shift supvr.	}4	32,376	45,756	33,819	detention officer I	10	24,720	34,932	25,157			}
				deputy	16	27,048	41,820	28,323			¥					
Stanly	60,641	75,802	66,417	5 chief		48,429 42,318	72,645	51,557 47,597	detention admin.		42,318 30,921	63,477 46,333	44,450 36,885	42	paid	yes
				captain lieutenant	4	38,677	63,477 58,017	41,412	detention shift supvr.	4	128,231	42,346	37,588		{	
		+			7	33,796	50,695	40,032	detention officer	24	26,989	40,484	28,424	<del>-</del>	<del></del>	
				sergeant detective/investigator	{ <u>′</u>	33,796	50,695	38,602	determon onicer		20,303	740,404	20,424			}
				DARE officer	}i	29,530	44,295	34,260			÷					
				deputy	26	29,530	44,295	33,102	†					·		
Stokes	52,711	85,832	\$68,274	⁶ chief	1	41,659	67,835	52,895	jail captain	1	38,515	52,716	38,900	42	paid	yes
				lieutenant	4	35,610	57,985	39,228	detention shift supvr.	4	27,060	44,063	29,472	1	Ť	
				sergeant	4	28,143	45,826	31,970	jailer	12	26,020	42,369	27,458			
				corporal	4	27,060	44,063	29,531								
				detective/investigator	8	28,143	45,826	29,491								
				deputy	11	26,020	42,369	27,765	<del></del>		. <del> </del>					}
		}		DARE officer	1	35,610	57,985	37,800								
Surn	58,164	99,312	78,660	Deputy II/SRO 5 chief	1	26,020 44,172	42,369 75,120	28,329 58,164	detention admin.		37,104	62,280	49,572	ino data	paid	ves
Juny	00,104	33,312	70,000	lieutenant	6	35,532	59,520	43,870	detention admin.	4	32,616	54,300	38,367	ilo uata	paiu	yes
				sergeant	6	32,616	54,300	40,406	detention officer II		26,508	43,188	29,656			
				sr. deputy	5	31,320	51.864	40,150	detention officer I	14	25,500	41,352	27,234	*		
				detective/investigator	8	32,616	54,300	37,797	T 1		1	<del></del>		·	<del> </del>	
				deputy II	8	30,012	49,572	37,340	1		7					}
				deputy I	15	28,728	47,328	32,927	1 1		T			.i		
				DARE officer	1	28,728	47,328	31,944			1			1		
				deputy	6	27,600	45,216	29,914								
Swain				<u></u>		ļ									}	}
Transylvania	64,771	97,157	70,977	5 chief	<u></u>	50,752	76,128	62,660	detention admin.		46,030	69,056	58,813	42	paid	yes
				captain	<u>}1</u>	46,030	69,056	58,813	detention sergeant	4	16.52	24.77	17.11			
				investigations commander	1	19.12	26.68	57,009	detention corporal	4	14.98	22.47	16.30			}
				patrol shift supvr.	4	19.12	26.01	23.46	detention officer	14	14.27	21.40	14.87			
				lieutenant	4	19.12 17.34	28.68	23.46								}
		<del></del>		detective/investigator	- 4		26.01	46,983			÷			<del></del>		
				investigator sergeant	5	17.34 17.34	26.01 26.01	42,901 20.97	++					+	{	
				DARE officer	7	14.98	22.47	16.88	<del></del>		+					
		+		deputy	11	14.98	22.47	16.38	<del></del>		÷			<del></del>		
Tyrrell			47,641	deputy 5 chief		14.30	22.41	133,147	detention admin.		·÷	{	26,746	varies	comp time	Ves
7				sergeant	\ <del>\</del>	<del></del>		31,359	detention admin.	<del>\'</del> 3	÷		25,133	, ranco	Comp une	yes
		†		deputy	·	· <del> </del>		30,725	Setember emecralspater.	F						
	,															

·	Sheriff			Chief Deputy and Deputies					Detention/Correctional Positions		1			Policy Data	1	
County	Min.	Max.	Actual	Title	No.	Min.	Max.	Avg.	Title	No.	Min.	Max.	Avg.	Avg Hrs/Wk	Court Time	Cars
				captain	3	50,174	75,260	64,019	detention officer master	2	35,165	52,747	40,896			
				lieutenant	14	45,905	68,857	58,124	detention officer II	3	33,622	50,434	35,789	1	1	
				sergeant	22	42,023	63,033	:49,756	detention officer I	24	32,162	48,244	33,600			
			7	corporal	4	38,416	57,620	44,123			Ť	7			1	7
				detective/investigator	8	35,165	52,747	39,644		}	1		}			{
				investigator	4	35,165	52.747	41.806			1			·	· ·	
				deputy	129	32,162	52,747	36,374			†			·	·	
Vance	58,560	103,080	97,000	major	1	44,976	79,152	vacant	detention admin.	7	41,164	65,892	46,212	48	paid	ves
		1.111	1	captain	1	43,044	75,744	64,440	detention operations supvr.	1	36,084	57,744	53,796	1	1	7
				lieutenant	5	37,716	66,372	53,134	detention supervisor		33,048	:58,176	35,312			
				sergeant	8	33,048	58,176	41,991	detention shift supvr.	7	28,968	46,332	29,421	- <del></del>		
				detective/investigator	6	31,632	50,604	37,044	detention officer	24	25,380	40,608	26,625	+		
				deputy	17	28,968	46,332	32.313	dotomion omoci	- <del>{-i</del>						
Wake		<del></del>	144,932	5 chief	1	79,400	135,100	112.681	detention admin.	<del>-  </del>	71,600	121,900	95.759	56	paid	VAC
vvanc			177,002	major		71.600	121.900	91.992	detention lieutenant	22	42.300	72.200	47.870		paid	yes
				captain	<del> </del>	58,500	99,500	78,596	detention sergeant	37	37,000	63,000	39,885	÷	<u> </u>	
				lieutenant	12	48,000	82,000	68,179	detention master deputy	184	28,900	49,000	33,974	· <del>!</del> ·····	+	
			-{	sergeant	37	42,300	72,200	:56,057	detention master deputy	164	28,900	49,000	29,852		-}	}
				detective/investigator	18	37,000	63,000	45,421	determion officer		20,300	45,000		- <del> </del>	. <del></del>	
					52	32,750	55,750	37,106			÷				- {	
Marron	EE E 4 E	89,133	74.660	deputy	32		63,348		detention admin		25 906	E7 450	20.100	42 5	- Incid	
Warren	55,545	09,133	74,662	5 captain lieutenant	1	39,476 35,806	57.459	43,703 35,840	detention admin.	1	35,806 29,457	57,459 47,271	39,189 30,477	43.5	paid	yes
		-4	-4	sergeant		35,806	52.116	35,840	detention shift supvr. detention officer	. jo	29,457 25,446	47,271	25,446			}
		- <del>-</del>		sergeant	0				vuetention officer	a	∠0,440	40,832	25,446	<del>-</del>	<del></del>	
				1 1	4	32,477	5,216	32,477	}		<del> </del>	<del>.</del>				
				deputy	14	29,457	47,271	29,457	}		ļ				- <del> </del>	
		<del></del>		patrol shift supvr.	6	32,477	52,116	32,477	}	4	<del> </del>		-4			
				patrol commander	2	35,806	57,459	35,840	{		<del> </del>	4				
Washington	50,172	72,612	60,888	chief		38,040	55,080	43,056	detention admin.		30,612	44,280	31,368	:40	no	yes
				lieutenant	}1	35,244	51,036	38,724	detention corporal	4	24,060	34,860	26,238			{
				sergeant	1	33,408	48,348	35,076	certified detention officer	3	24,060	34,860	24,484			
				corporal	2	32,436	46,992	33,690	uncertified detention officer	3	23,148	33,504	23,158			
				investigator	4	34,332	49,680	35,661	}		<u> </u>					
				deputy	{11	37,804	40,236	28,380	}		<u> </u>					
Watauga				<u>[</u>		. [			}					. J	. 3	
Wayne			104,250	major	2	43,044	67,133	49,916	detention admin.	11	43,044	67,133	62,340	40	paid	yes
		1		captain	}1	37,183	57,992	47,597	detention shift supvr.	2	30,590	47,710	33,967	<u> </u>	.1	
				lieutenant	}8	35,412	55,231	43,145	detention officer III	12	26,425	41,214	29,186	<u>.i</u>		
		i		sergeant	15	33,726	52,601	:41,091	detention officer I	37	25,167	39,252	27,780			
				corporal	8	29,134	45,439	36,383	}						1	1
				patrol shift supvr.	4	32,210	50,096	37,250							1	
				detective/investigator	4	32,210	50,096	35,454							1	
				deputy	23	27,746	43,275	32,981			}	-		-	7	
Wilkes	60,193	93,299	79,627	5 chief	1	47,298	73,312	:57,269	detention supervisor	1	32,945	51,065	37,061	43	paid	yes
			1	major	2	43,646	67,651	51,473	detention shift supvr.	9	28,054	43,484	31,912	1	1	
				captain	2	41,927	64,987	45,784	detention officer	17	25,888	40,126	27,745	1		
				lieutenant	5	35,702	55,338	39,545								
				sergeant	7	31,647	49,053	35,336			1	-				
				detective/investigator	11	31,647	49,053	34,205			÷			1	1	
				deputy	34	28,054	43,484	31,334	}		†			1		
Wilson			144,517	major	1	51,216	86,568	71,940	detention admin.	1	38,664	:65,388	53,952	no data	paid	yes
				captain	3	38,664	65,388	55,039	detention shift supvr.	3	33,588	56,808	37,974	· ·	7	
		1	1	lieutenant	7	36,900	62,364	44,620	detention sergeant	6	32,052	54,204	34,053	Ť	<del>†</del>	
				sergeant	7	35,220	59,556	:70,977	detention officer II	10	30,600	51,732	35,547		7	-
				detective/investigator	12	33,588	56,808	37,492	detention officer I	23	29,208	49,344	29,744	†	1	
				deputy	36	30,600	51,732	33,430			÷	+		†	†	-
Yadkin	56,835	85,253	76,768	f Imajor		42,915	64,373	53,183	detention admin.	11	32,411	48,617	39,955	42.5	comp time	ves
				captain	<del>\\\\\\\\\\\\\\\\\\\\\\\\\\\\\\\\\</del>	39,073	58,610	48,138	detention officer	<del> </del>	28,159	42,239	29,874	- <del>∤:≣:</del> ĭ	- <del> </del>	
				lieutenant	1	35,577	53,366	vacant			7-7,100			· <del>†</del>		
			+	sergeant	5	32,411	48.617	36.022		- <del>†</del>	<del>†</del>	+			+	
~~~~		+	+	detective/investigator	4	30.914	46,371	33,013	{	+	<del></del>	÷		- <del> </del>	- <del> </del>	
		{		deputy	19	29.483	44.225	30.692	{	}	÷		}		- {	{
Yancev	52,576	78,601		f lieutenant	3	30,140	45,957	40,470	detention admin.		26,555	39,700	35,643	44	haid	
rancey	52,5/6	10,001		detective/investigator	2	29,276	45,957		shift supervisor		26,555	41,689	35,643		paid	yes
			-4					37,325							·-}	}
		. 		deputy	16	25,290	37,809		detention officer	a	25,290	37,809	28,567			4
				ļ <u>ļ</u>					}		ļ					
					}										1	
7 B. W. 7				 		ļ				4	ļ				. 	
Position functions		ervisor		<u> </u>	}				}							
2. Also \$16,656 trave				<u> </u>	}						1				<u>į</u>	
 Also \$5,700 travel 				J J		J			1		1					
. Also \$9,000 travel	l allowance			J	}	1					1	.1		.1		
. Assigned car		1]	3	1]	1	1	1		1	
	ravel allowance			·												

1/1/13	IFF'S OFFICE POSITIONS (B)		1						1		
	Telecommunications					Telecommunications					
County	Title	No.	Min.	Max.	Avg.	County	Title	No.	Min.	Max.	Avg.
Mamance	telecommunicator supvr.	1	\$34,986	\$55,979	\$57,956	Johnston	sr. telecommunicator	9	\$30,366	\$44,824	\$34,678
	shift supvr.	4	32,037	51,261	40,708		telecommunicator	1	29,061	42,893	29,061
	telecommunicatorEMD	19	29,338	46,941	30,599	Jones	n/a				
Alexander	telecommunicator supvr.	1	37,483	51,671	40,341	Lee	telecommunicator	4	30,320	42,448	31,733
	shift supvr.	2	27,871	38,421	30,747	Lenoir	telecommunications supvr.	:1	31,468	55,529	35,792
Alleghany	telecommunicator telecommunicator	, j	24,032 23,923	33,128 35,885	25,504 23,923		shift supvr. telecommunicator	16	29,504 25,811	48,378 44,134	29,524 28,396
Anson	telecommunicator supvr.		35,452	52,334	37,371	Lincoln	telecommunications supvr.	10	41,362	63,100	48,011
	sr. telecommunicator	3	28,861	42,605	28,863		shift supvr.	 i	33,947	51,789	39,405
	telecommunicatorEMD	6	27,698	40,887	27,700		sr. telecommunicator	3	29,273	44,658	36,369
Ashe	chief telecommunicator	1	36,792	51,987	38,655		telecommunicator	15	26,520	42,506	29,753
	assistant chief	1	33,777	47,724	36,372	McDowell	telecommunications supvr.	1	42,642	64,252	48,282
·	telecommunicator	6	30,993	43,791	32,794		shift supvr.		31,644	47,686	39,576
Avery	telecommunicator supvr.	(1	36,790 29,075	51,304 40,546	40,198 30,547		telecommunicator II	:1	27,948 27,948	41,079 41.079	33,258 31,254
	dispatcherEMD trainers	3	26,882	37,488	29,109		telecommunicator I telecommunicator trainee		24,378	35,386	24,378
	dispatcherEMD	5	25,848	36,045	26,316		telecommunicatorEMD	15	26,592	39,098	26,592
Beaufort	telecommunicator supvr.	1	36,578	51,209	36,576	Macon	n/a				
	telecommunicator	10	28,061	39,285	31,291	Madison	telecommunicator III	2	Ť		28,172
Bertie	telecommunicator supvr.	1	31,847	47,012	31,847		telecommunicator II	2	1		26,649
	telecommunicator II	1	25,801	38,088	27,950		telecommunicator I	1			22,058
	telecommunicator I	5	25,801	38,088	25,801	Martin	telecommunicator supvr.	[1	28,265	43,584	43,584
Bladen	telecommunicator supvr.	1	27,159	37,656	32,957		telecommunicator III	1	26,094	41,715	32,586
	telecommunicator II	1	27,147	34,398	30,162		telecommunicator II	3	24,962	39,904	27,592
Drugowiek	telecommunicatorEMD	9	24,635	31,209	25,991	Mecklenburg	telecommunicator I	4	22,837 27.606	36,507 36,233	22,837 37,175
Brunswick Buncombe	n/a telecommunicator supvr.	<u>\</u>	41,787	63,878	46,190	Mitchell	telecommunicator telecommunicator supvr.		42,339	60,485	48,691
	telecommunicator II	4	32,061	49,029	36,947	Montgomery	n/a		742,555	00,403	40,001
	telecommunicator I	13	29.379	44,939	32.533	Moore	telecommunicator supvr.	1	29.120	45,718	44,103
Burke	telecommunicator	8	25,596	39,674	28,982		telecommunicator	5	26,395	41,433	33,574
Cabarrus	n/a					Nash	n/a				
Caldwell						New Hanover	telecommunications supvr.	1	55,104	84,515	55,900
Camden	n/a						shift supvr.	4	41,621	63,814	42,058
Carteret	telecommunicator shift supv.	2	32,626	52,235	34,169		telecommunicatorzone 2	48	29,515	45,323	30,080
	telecomm. asst. supvr.	4	29,715	47,544	29,605	No all accounts	telecommunicatorzone 1	2	30,098	46,176	37,627
Caswell	telecommunicatorEMD	16	23,206	37,130	26,249	Northampton	telecommunications supvr. telecommunicatorEMD	1 4	24,753 25,990	43,679 45.863	32,439 28,726
Catawba	telecommunicator supvr.	 4	50,815	78,845	57,750	Onslow	telecommunications supvr.		60,004	96,007	64,264
	shift supvr.	3	34.402	53,352	41.865	Olisiow.	shift supvr.	4	30,804	49.287	35,731
	telecommunicatorEMD	23	29,707	46,088	32,370		telecommunicatorEMD	20	24,345	38,952	26,419
Chatham	telecommunicator supvr.	1	54,419	84,359	60,135	Orange	telecommunications supvr.	1	44,781	73,020	69,975
	shift supvr.	4	31,817	49,316	36,737		shift supvr.	4	38,615	62,965	58,282
	telecommunicator	12	28,859	44,732	30,223		asst. supervisor	8	34,984	57,043	46,596
	telecommunicatorEMD	16	28,859	49,316 40,926	31,851		telecommunicatorEMD	20	33,297	54,293	34,647
Cherokee Chowan	telecommunicatorEMD telecommunicator supvr.	9	26,426 34.061	60,633	31,450 vacant	Pamlico	system coordinator telecommunicator		23,546	41,347 40.145	29,046 24.999
Cilowali	shift supvr.	I	25,587	45,414	31,903	Pasquotank	telecommunications supvr.		38,824	54,353	44,373
	dispatcher	5	24,400	46,414	25,118	i asquotank	shift supvr.	2	27,429	38,401	35,428
Clay	telecommunicator supvr.	1			36,000		telecommunicator II	4	30,566	35,043	33,375
	telecommunicatorEMD	8			25,552		telecommunicator I	11	26,163	38,401	29,316
Cleveland	shift supvr.	4	33,882	52,860	38,088	Pender	telecommunications supvr.	1	40,383	64,613	40,383
	telecommunicator	12	28,092	43,482	32,310		shift supvr.	2	31,641	50,626	31,641
Columbus	n/a		00.00:		10.100		asst. 911 director	1	33,223	53,157	33,555
Craven	communications supv.	1 3	36,924 30,608	74,592 61,840	42,496 35,024	Porreimona	telecommunicatorEMD	13	28,700 28,985	45,919 42,826	28,998 38.844
	telecommunicator II telecommunicator I	J Q	30,608	67,840	29,816	Perquimans	chief telecommunicator telecommunicator	; I	28,985	42,826 35,914	38,844
Cumberland	telecommunicator i	33	30,805	51,845	33,113	Person	telecommunications supvr.	1	45,872	71,102	48,166
Currituck	telecommunicator supvr.	1	40,655	56,263	46,454	. 3.301	shift supvr.	·····i	31,951	49,524	37,624
	shift supvr.	2	33,370	46,062	38,738		telecommunicatorEMD	7	29,484	45,700	32,028
	telecommunicatorEMD	10	31,547	43,510	34,720	Pitt	telecommunications supvr.	1	39,875	63,021	47,006
Dare	shift supvr.	5	33,690	55,590	38,284		shift supvr.	5	36,305	57,380	43,706
	telecommunicator II	4	30,853	50,906	36,119		telecommunicator advanced	5	36,305	57,380	43,706
	telecommunicator I	14	28,254	46,618	30,927		telecommunicator intermediate	3	34,644	54,752	42,969
52:34222	telecommunicatorEMD		40,176	66,292	49,995	D-II.	telecommunicator basic	5	31,540	49,855	35,256
Davidson	telecommunicator supvr.	1	48,101	72,151	51,198	Polk	telecommunications supvr.	:1	32,472	53,209	38,599
	shift supvr. dispatcher	4	32,612 28,209	49,005 42,314	37,737 29,056		telecommunicator III	1 1	25,442 23,078	41,690 37,816	35,052 32,589
Davie	telecommunicator supvr.	1	35,209	54,601	56,827		telecommunicator I	6	23,078	37,816	26,202
	shift supvr.	 	30,414	47,167	38,792	Randolph	n/a	i	120,070	07,010	20,202
	sr. telecommunicator	2	27,587	42,782	36,885	Richmond	:n/a		+		
	telecommunicatorEMD	8	26,373	40,745	32,058	Robeson	telecommunications supvr.	1	50,308		vacant


	Telecommunications		1			Telecommunications	· · · · · · · · · · · · · · · · · · ·	· · · · · · · · · · · · · · · · · · ·		1	
County	Title	No.	Min.	Max.	Avg.	County	Title	No.	Min.	Max.	Avg.
Duplin	n/a						shift supvr.	4		1	39,362
Durham	telecommunicator II	1	33,043	56,885	52,185	· · · · · · · · · · · · · · · · · · ·	telecommunicator	19	29,693		
	telecommunicator I	8	29,933	51,534	32,984	Rockingham	telecommunications supvr.	:1	45,498	68,248	53,017
dgecombe	telecommunicator director	1	32,431	56,201	36,035	······	lead telecommunicator	4	32,018	48,027	40,234
	shift supvr.	4	26,681	43,237	29,645	Rowan	telecommunications supvr.	1	56,070	89,009	63,406
	telecommunicator	5	24,201	41,938	25,312		shift supvr.	4	32,644	51,821	39,208
orsyth	telecommunicator supvr.	1	47,614	77,373	55,307		telecommunicator	20	26,817	42,571	28,620
	shift supvr.	8	32,223	52,362	41,545	Rutherford		i		1	
	telecommunicatorEMD	40	29,294	47,602	28,939	Sampson					
ranklin	telecommunicator supvr.	1	37.329	53.326	43.350	Scotland	telecommunicator	4	24,720	34.932	25,968
	shift supvr.	4	31.064	44.379	34.196	Stanly	telecommunications supvr.	1	44.264	66.397	54.990
	telecommunicatorEMD	10	29.670	42,390	31,576		telecommunicator III	8	30.921	46,333	42,857
aston	shift supvr.	5	39.319	60.947	50.053		telecommunicator II	4	28,231	42.346	32,683
	sr. telecommunicator	9	33.427	51.815	37.944		telecommunicator I	8	25.803	38.704	29,258
	telecommunicator	38	28.418	44,050	32.543	Stokes	shift supvr.	3	30.439	49.566	32,448
	telecommunicator trainee	4	22,641	35,095	27,802	Surry	n/a			1.5,000	
	telecommunicatorEMD	38	28.419	44.050	32.543	Swain	- F			·	
ates	telecommunicator	6	24.850	32.188	25,896	Transylvania	telecommunicator III		14.27	21.40	18.63
iraham	telecommunicator		24,000	02,100	20,000	Transylvania	telecommunicator II	10	12.32	18.49	14.35
ranville	telecommunicator supvr.	-	34.686	61.186	vacant	Tvrrell	telecommunications supvr.		detention admin	10.40	14.00
	telecommunicator II	2	25.890	45.669	32.262	Tyricii	telecommunicator		,ucterition aurilin	. 	21,545
	telecommunicator I	14	23,479	41,417	27,702	Union	master dispatcher		32,162	48,244	41,440
	telecommunicatorEMD	10	23,479	41,417	28.570	Onion	dispatcher I	6	29.409	44.114	33,372
reene	telecommunicator supvr.	10	25,361	35,340	31,527		telecommunicatorEMD	23	29,409	48,244	31,738
	telecommunicator I	6	23,045	32,099	25,433	Vance	telecommunicatorEMD	20	n/a	10,211	31,730
uilford	n/a		23,043	32,099	20,400	Wake	telecommunications supvr.	4	39,200	66,750	vacant
alifax			38,747	62,898	42,796	vvane			32,750	55,750	41,111
Idiliax	telecommunicator supvr. telecommunicator II		30,223	49,061	29,482		telecommunicator II	4	28,900	49,000	32,290
lornott	telecommunicator ii		30,223	49,001	29,402	Worren	telecommunicator I		37.597	60.334	43.230
larnett laywood	tologommunicator quayr	······	26.133	39.198	34.086	Warren	telecommunications supvr. shift supvr.		26,719	42.875	26.715
aywoou	telecommunicator supvr. sheriff's dispatcher		25.008	37,512	32,054		telecommunicator	8	24.234	38.889	24,585
landaraan		4	45,885	71,136	63,872	Woohington	shift supvr.	8	23,148	38,889	26,856
lenderson	director communications	1	33.530	71,136 52.000	42.154	Washington			23,148	33,504	25,855
	telecommunicator IV	2				\N/-4	telecommunicator	5	23,148	33,504	23,148
	telecommunicator III	8	30,992 29,827	48,069 46,218	35,194 29,827	Watauga	shift supvr.		32,120	50.096	35,455
	telecommunicator II					Wayne		3			
	telecommunicator I	1	27,581	42,723	27,581	NAPH.	telecommunicatorEMD	23	29,134	45,439	30,609
lertford	telecommunicator supvr.	1	25,323	39,250	34,576	Wilkes	telecommunications supvr.	1	34,296	53,159	39,528
,-,	dispatcher	3	21,237	32,918	22,535		shift supvr.	3	28,054	43,484	29,752
oke							telecommunicator	7	25,888	40,126	27,562
yde	telecommunicator II	5	24,330	37,711	26,308	Wilson	telecommunications supvr.	1	53,664	90,708	73,752
edell	telecommunicator supvr.	1	40,782	63,253	57,535		shift supvr.	5	35,220	59,556	41,599
	telecommunicator II	4	32,570	50,516	39,123		telecommunicator III	4	32,052	54,204	37,407
	telecommunicator I	19	28,459	44,140	31,312		telecommunicator II	17	30,600	51,732	32,415
ackson	telecommunicator supvr.	1	37,971	74,448	52,126	Yadkin	telecommunicatorEMD	12	26,861	40,292	29,862
			1			Yancey	telecommunications supvr.	1	25,290	37,809	31,188
	}		{			;	telecommunicator	13	25,290	37,809	28.747



	Animal Control Office	cer				Animal Sh	nelter Attendant		
County	Title	No.	Min.	Max.	Avg.	No.	Min.	Max.	Avg.
	officer I	6	28,491	49,052	30,127				
dgecombe	lead officer	1	25,411	44,035	27,035		n/a		
	officer I	2	21,951	38,039	21,973				
orsyth	supervisor	1	37,130	60,336	56,430	6	18,228	29,620	19,074
	officer I	5	32,486	52,789	40,568				
ranklin	supervisor	1	44,855	64,079	47,098		n/a		
	officer	3	28,337	40,483	31,286				
Gaston	supervisor	2	44,772	69,399	49,425		n/a		
	specialist	9	26,631	41,281	29,144				
Gates	officer	1	29,819	38,622	31,652				
Graham	Officer		29,019	30,022	31,032				
Granville	ouponioor		34,686	61 106	43,482	4	10.210	24.062	20.244
Janville	supervisor			61,186			19,310	34,063	20,344
	officer II	1	24,644	43,473	29,108		n/c		
	officer	2	23,479	41,417	23,479		n/a		
Greene	officer II	1	23,045	32,099	26,364				
	officer I	1	20,936	29,147	22,897				
Guilford	supervisor	1	35,661	60,623	37,835		n/a		
	investigator	2	32,345	54,987	32,345				
	specialist	8	29,338	49,875	32,398				
Halifax	lead officer	1	23,574	38,268	38,268		n/a		
	officer II	3	22,431	36,413	23,299				
Harnett									
Haywood	supervisor	1	29,823	44,734	42,273		n/a		
	lead officer	1	26,133	39,198	28,987				
	officer	4	23,931	35,866	26,127				
Henderson	sergeant	1	40,789	63,253	52,478	2	22,094	35,627	22,484
	deputy III	2	33,530	52,000	38,251		n/a	00,021	22,101
	deputy II	0	32,240	50,003	00,201		1174		
lertford	officer II	1	22,968	35,601	24,372		n/a		
iertioru	officer I	1	20,833	32,291	20,833		II/a		
Hoke	Officer 1	1	20,033	32,291	20,033				
			2/2				2/0		
lyde			n/a	00.050	F7.000		n/a	00.070	05.040
redell	manager	1	40,782	63,253	57,822	5	23,773	36,873	25,016
	supervisor	1	31,137	48,294	31,137				
	officer	5	28,459	44,140	31,159				
ackson	officer II	2	28,334	55,554	28,334		n/a		
	officer I	1	24,476	47,990	24,476				
ohnston	director	1	45,127	76,600	63,570	2	26,611	39,278	26,350
	sr. control officer	1	31,734	46,840	38,522				
	control officer	3	29,061	42,893	31,570				
ones			n/a				n/a		
.ee	supervisor	1	36,296	50,815	37,386		n/a		
	officer	2	31,715	44,401	32,666				
.enoir	officer II	2	22,813	40,256	24,568		n/a		
incoln	supervisor	1	35,666	54,411	36,563	3	24,025	36,652	24,428
	officer	4	26,520	40,458	27,708				
/IcDowell	officer II	1	27,948	41,079	27,948	1	21,264	32,042	21,528
	officer I	······································	27,948	41,079	27,948	1	-1,207	02,072	- 1,020
Macon	supervisor	<u>-</u>	36,063	54,095	41,326	1	22,140	33,208	
//acti	officer I	1	25,629		71,020		ZZ, 14U	33,200	
Andinan		2	∠5,6∠9	38,445	20.220				20.000
Madison	supervisor	1			32,320	3			20,869
	officer	2			23,130				
/lartin			n/a			2	22,837	36,507	25,538

	Animal Control Officer					Animal Sh	elter Attendant		
County	Title	No.	Min.	Max.	Avg.	No.	Min.	Max.	Avg.
/lecklenburg			n/a				n/a		
1itchell			n/a				n/a		
lontgomery	supervisor	1	26,436	42,408	28,950		n/a		
	officer	1	23,520	37,728	24,402				
loore	officer II	4	29,110	45,702	32,415	7	21,723	34,105	27,359
lash	supervisor	1	28,604	45,766	38,281		n/a		
	officer II	3	27,412	43,859	32,580				
lew Hanover	supervisor	1	41,621	63,814	66,973	3	26,707	40,914	27,109
	officer	6	29,515	45,323	33,193				
Northampton	officer II	1	36,571	64,534	35,848	1	19,394	34,224	20,376
Onslow	supervisor	1	33,318	53,309	48,694	2	20,810	33,297	22,739
	officer II	5	26,332	42,131	33,629				
Orange	supervisor	1	51,931	84,680	54,037	7	26,011	42,416	26,886
	officer	6	31,693	51,678	34,159				
Pamlico	officer	1	22,826	40,145	25,465		n/a		
Pasquotank	officer	2	24,897	34,856	28,100		n/a		
Pender	supervisor	1	42,402	67,844	43,463	1	24,792	39,667	24,792
J., J.	officer II	1	28,700	45,919	31,878		-1,102	00,007	-1,102
	officer I	4	26,031	41,650	26,081				
Perquimans	assistant	1	21,716	32,888	21,716		n/a		
Ciquinans	officer I	2	28,278	42,826	27,870		11/4		
Person	supervisor	1	40,663	63,028	42,696	1	26,135	40,510	32,028
	officer	2	28,323	43,900	30,176		20,133	40,510	32,020
Pitt	supervisor	1	43,794	69,216	48,098		n/a		
	officer II	3	28,719	45,389	33,588		11/a		
Polk	officer	3	25,442	41,690	27,398		n/o		
Randolph	·\	1	38,605	59,467	38,604		n/a n/a		
Na i u u i pi i	supervisor officer II	3	30,243	46,592	30,243		11/a		
	officer I	3	27,435	42,245	27,435				
Diahmand		2	23,415	34,049	23,682		n/o		
Richmond Robeson	officer officer II	3	28,585	32,965	31,515	1	n/a 21,923		27,185
	officer	2	30,600	45,901	37,511	4	18,862	20 204	
Rockingham						4		28,294	20,607
Rowan	supervisor	1	36,016 28,167	57,182 44,715	53,116 34,121		n/a		
	officer II	6	25,530						
\	officer I	О	25,530	40,527	30,269				
Rutherford									
Sampson	officer II	4	25.000	26 540	20.256		2/2		
Scotland	officer II officer I	1	25,860 23,640	36,540 33,396	29,256 26,088		n/a		
		1					n/c		
Stanly	supervisor		30,921	46,333	31,912		n/a		
	officer II	4	26,989	40,484	31,322		10.770	20.407	24.400
Stokes	supervisor	1	26,020	42,369	28,458	1	19,773	32,197	21,199
V	officer	2	21,386	34,824	22,930		- /-		
Gurry	supervisor	1	31,320	51,864	vacant		n/a		
	officer II	5	27,600	45,216	26,872				
wain			11.00	00.4=	44 500				
ransylvania	supervisor	1	14.98	22.47	41,536		n/a		
	officer I	2	12.94	19.41	28,621				
yrrell	supervisor	1			24,686		n/a		
Inion	supervisor	1	45,905	68,857	57,991	2	22,496	33,744	32,202
	deputy II	1	33,622	50,434	36,214				
	deputy I	5	32,162	48,244	33,788				
/ance	supervisor	1	31,632	50,604	37,212		n/a		

	Animal Control Officer					Animal Sh	elter Attendant		
County	Title	No.	Min.	Max.	Avg.	No.	Min.	Max.	Avg.
······································	lead officer	1	26,532	42,432	26,652				
	officer	2	25,380	40,608	25,380				
Vake	supervisor	1	37,000	63,000	45,011	10	20,400	34,600	24,261
	officer	6	25,500	43,100	29,377				
Varren	supervisor	1	37,597	60,334	43,230	1	19,938	31,994	19,938
	officer I	2	24,234	38,889	24,234				
Vashington	officer	1	24,060	34,860	25,944		n/a		
Vatauga									
Vayne	supervisor	1	30,590	47,710	38,203	1	21,740	33,907	21,740
	officer II	2	25,167	39,252	26,821				
	officer I	1	22,827	35,602	22,877				
Vilkes	supervisor	1	34,296	53,159	50,886	4	24,868	38,545	27,592
	officer	3	26,949	41,771	30,680				
	specialist	2	22,948	35,569	24,875				
Wilson	supervisor	1	36,900	62,364	41,952	2	21,036	35,580	24,250
	officer	5	30,600	51,732	32,216				
/adkin	supervisor	1	33,960	50,940	40,358	1	22,265	33,398	26,000
	officer	2	25,643	38,465	26,221				
Yancey	officer	1	part-time		\$15.00/hr		n/a		




		inal Camilana Din		'Ai-tt Di	4 FMC		Other FM	N Di4i					
County	Min.	ical Services Dire Max.	Actual	Assistant Direc	Max.	Actual	Hours	Positions Overtime Method	Title	No.	Min.	Max.	Actual
Sounty		WIGA.	Actual	iwiii.	iviax.	Actual	ilouis	Overtime metriou	EMT—intermediate	13	26,808	41,814	26,808
	···· †		 				 		EMTbasic	23	25,590	39,906	25,590
Columbus	n/a	 		:n/a	÷	+			telecommunicator—EMD	8	22,527	45,052	21,326
Craven		†	+						n/a				2.,020
Cumberland	n/a n/a			n/a n/a					telecommunicator—EMD	33	30,805	51,845	33,113
Currituck	64,333	89,416	69,499	50,153	69,563	57,400	2,184	time one-half pay	training officer	1	46,118	63,913	58,089
		1						1	shift supervisor	5	46,118	63,913	54,832
	****	†							EMT—paramedic	39	38,833	53,711	41,480
		†	1						EMT—intermediate	18	31,547	43,510	:33,918
		1							EMTbasic	6	27,904	35,894	28,883
Dare	60,226	99,358	87,534	:n/a			2,912	time one-half pay	training officer	1	49,737	79,576	79,576
									shift supervisor	3	43,087	68,938	58,046
		1			7				crew chief	3 11	37,326	59,723	42,792
	1	7			1		1		EMT—paramedic	39	32,336	:51,739	:36,160
	· · · · · · · · · · · · · · · · · · ·	1			1				EMT—intermediate	35 3	29,385	47,017	31,746
									EMTbasic	3	25,457	40,732	27,658
Davidson	45,811	68,715	45,811	n/a			3,120	fluctuating wkweek	shift supervisor	3	43,640	65,460	46,697
									EMT—paramedic	45	34,237	51,356	36,606
									EMT—intermediate	1	29,657	44,485	29,657
									EMTbasic	1	25,557	38,336	25,567
	1						1		telecommunicator—EMD	20	29,657	44,485	32,709
Davie	n/a	1		38,817	60,198	51,895	2,184	time one-half pay	training officer	1	36,969	57,331	44,834
		1							shift supervisor	4	35,209	54,601	44,767
		1	1						EMT—paramedic	24	33,532	52,001	37,377
								1	EMT—intermediate	1	28,966	44,921	30,641
	İ		}						EMT—basic	2	26,273	40,745	28,776
Duplin	n/a	1		36,064	64,042	43,099	2,382	no data	training officer	1	36,064	64,042	48,537
			}						shift supervisor	4 37	34,662	61,555	36,975
		1							EMT—paramedic		29,583	52,537	31,757
			.}						EMT—intermediate	10	27,331	48,537	28,282
									EMTbasic	18	25,520	44,840	25,306
			<u> </u>					_	telecommunicator—EMD	14	24,268	43,099	25,670
Durham	62,791	108,096	108,096	54,143	93,210	92,489	2,080	time one-half pay	training officer	1	46,687	80,374	80,274
		1							shift supervisor	4	42,298	72,816	71,455
									EMT—paramedic	59	31,449	54,143	35,673
		1							EMT—intermediate	34 7	27,119	46,687	30,072
		4	<u> </u>			_			EMT—basic	7	24,567	42,298	26,647
Edgecombe	39,420	68,313	43,800	n/a					n/a				
Forsyth	n/a		ļ	56,758	92,231	71,989	2,184	time one-half pay	shift supervisor	4	47,614	77,373	58,691
							or		training officer	4	47,614	77,373	57,832
							2,912	}	EMT—paramedic	83 30	36,546	52,789	37,561
									EMT—basic		26,314	42,760	26,398
		ļ	ļ						telecommunicatorEMD	40	29,294	47,602	28,939
Franklin	n/a	ļ		in/a			2,184	fluctuating wkweek	training officer		40,919	58,456	47,218
			-}						shift supervisor	4 36	35,653	50,534	43,076
								}	EMT—paramedic		32,524	46,463	34,111
									EMT—intermediate	5	29,670	42,390	31,177
	70,536	109,335	103,326	59,967		74,695			EMT—basic		27,065	38,665	27,742
Gaston	70,536	109,335	103,326	59,967	92,952	74,695	2,080	time one-half pay	training officer	1	52,663	81,631	60,720
			+		- 			+	shift supervisor	5	43,342	67,182	54,632
		. 	-}					}	EMT—paramedic EMT—intermediate	90 2	31,328 24,957	55,290 38,685	38,858 25,511
		-{	-{						EMT—basic	1	21,918	33,974	22,241
		÷							telecommunicator	38	28,418	44,050	32,543
Gates	n/a	 		n/a	+			+	telecommunicator telecommunicator-EMD	4	24,850	32,188	25,831
Graham		 			+				10.000mmumoutor=EWID	-	٤٦,٥٥٥	102,100	20,001
Granville	n/a	 	 	n/a		-			n/a				-
Greene		 	-}	:n/a			2,080	fluctuating wkweek	EMT—intermediate	11	25,361	35,340	26,955
OI CELIE	n/a	÷		!!!a			2,000	indetuating wkweek	EMT—Intermediate EMT—basic		21,970	30,594	22,975
Guilford	emergency serviv	es director	-{	67,244	114,314	88,554	2,912	no data	shift supervisor	3	50,178	85,303	66,852
Guillolu	emergency service	Juneol01	·}	.01,277	117,014	00,004	2,312	no uata	training officer	10	37,444	63,655	39,783
								+	crew chief	17	41,282	70,179	50,316
		 	- 		÷			+	FMT—paramedic	89	33 963	57 737	36 624
		÷	+						EMT—parametric EMT—intermediate	6	27,941	47,500	27,941
		· 	-}						EMT—basic	19	25,343	43,084	25,343
		÷		n/a			1,872	time one-half pay	training officer	1	38,747	62,896	38,747
Halifax	n/a							and one-half pay	shift supervisor	4	36,868	59,852	37,100
Halifax	n/a			~ ~~~~	· †			+	crew chief	4	36,868	59,852	35,963
Halifax	n/a		1					~ f ~~~~~					
Halifax	n/a		}		<u> </u>	1				117	33.381	54.187	
Halifax	n/a								EMT—paramedic EMT—intermediate	17	33,381 30,223	54,187 49.061	42,428 28.344
Halifax	n/a								EMT—intermediate	13	30,223	49,061	28,344
Halifax	n/a								EMT—intermediate EMTbasic	13 13	30,223 27,364	49,061 44,420	28,344 26,540
	n/a								EMT—intermediate	13	30,223	49,061	28,344
Harnett		76 561	88.654	n/a			no data	no data	EMT—intermediate EMTbasic telecommunicatorEMD	13 13	30,223 27,364 24,775	49,061 44,420 40,218	28,344 26,540 26,665
Halifax Harnett Haywood	:n/a	76,561	68,654	n/a			no data	no data	EMT—intermediate EMTbasic	13 13	30,223 27,364	49,061 44,420	28,344 26,540


	Emergency N	Medical Services I	Director	Assistant Dir	ector_EMS		Other EM	S Positions					
County	Min.	Max.	Actual	Min.	Max.	Actual	Hours	Overtime Method	Title	No.	Min.	Max.	Actual
							1		EMTbasic	1	26,133	39,198	23,321
									telecommunicator I	6	25,008	37,512	25,752
			1	····					telecommunicatorEMD	2	27,309	40,964	30,515
Henderson	58,115	90,043	71,400	n/a			2,184	time one-half pay	training officer	1	42,453	65,790	53,664
									shift supervisor	4	39,250	60,819	51,553
							1		EMT—paramedic	38	30,992	48,069	34,469
									EMT—intermediate	0	26,683	44,429	
									EMT—basic	0	27,581	42,723	
Hertford	39,283	60,889	48,082	35,631	55,229	40,069			EMT—intermediate	7	29,314	45,436	29,412
									EMT—basic	7	25,329	39,250	26,239
Hoke		· · · · · · · · · · · · · · · · · · ·						· · · · · · · · · · · · · · · · · · ·					
Hyde	n/a		3	45,757	70,923	61,869	2,080	time one-half pay	crew chief	2	32,889	48,550	36,713
	1	{					1	{	EMT—paramedic	4	30,234	44,631	31,324
			3						EMT—intermediate	4	27,792	41,026	28,612
							1	{	EMT—basic	4	25,546	37,711	26,425
Iredell	55,872	86,657	67,195	46,673	72,390	49,552	2,911 &	both	training officer	1	38,989	60,472	55,834
							2,184		shift supervisor	3	37,274	57,812	45,180
									EMT—paramedic	58	31,137	48,294	34,947
									EMT—intermediate	5	28,459	44,140	28,573
									EMT—basic	4	26,011	40,343	26,076
Jackson	n/a			n/a			in/a	n/a	shift supervisor	4	28,334	55,554	27,544
									telecommunicatorEMD	8	25,700	50,389	27,544
Johnston	53,816	91,349	68,727	n/a			2,176	both	training officer	0	39,546	58,370	43,214
							11		shift supervisor	12	37,841	55,855	40,053
									EMT—paramedic	58	33,160	48,946	29,923
									EMT—intermediate	11	30,366	44,824	29,923
									EMTbasic	62	27,807	41,046	27,473
									telecommunicator—EMD	19	29,061	42,893	30,569
Jones	37,630	47,446	37,630	n/a			2,016	fluctuating wkweek	EMT—intermediate	7	28,486	35,930	28,885
									EMTbasic	1	26,035	32,807	26,035
									telecommunicator	8	25,113	31,292	25,113
Lee	n/a			in/a					n/a				
Lenoir	34,495	60,870	447,881	n/a			1,872	time one-half pay	shift supervisor	5 33	31,468	55,529	37,405
									EMT—paramedic	33	28,707	50,657	30,914
									EMT—intermediate	13 14	26,185	46,207	28,199
									EMTbasic	14	23,888	42,154	26,368
									telecommunicator—EMD	23	27,028	42,154	27,703
Lincoln	67,776	103,397	80,650	50,395	76,882	51,663	2,185	no data	training officer	1	45,656	69,651	46,804
									shift supervisor	4 34	39,369	60,060	41,253
									EMT—paramedic	34	33,947	51,789	35,130
		}						}	EMT—intermediate	8	30,755	46,918	32,952
									EMTbasic		27,862	42,506	29,046
McDowell	43,716	64,252	51,378	n/a			2,080	fluctuating wkweek	training officer	1	37,668	55,352	45,372
							- 		shift supervisor	6	30,870	47,686	32,040
									crew chief	3	32,442	47,686	39,576
								}	EMT—paramedic	29 7	30,870	47,686	30,870
									EMT—intermediate		part-time		\$12.16/hr
							- 		EMTbasic	1	part-time	40.000	\$11.86/hr
Macon	31,152	46,737	49,147	n/a			no data	no data	EMT—paramedic	30	28,256	42,383	
				-	-				EMT—intermediate	3	25,629	38,445	
Madiaan	n/o		}				-{	}	telecommunicator	8	23,246	34,870	
Madison Martin	n/a			n/a					telecommunicator	4			
Mecklenburg	n/a			n/a			-{	}	n/a				
Mecklenburg Mitchell	n/a n/a			n/a n/a					n/a telecommunicator—EMD	e	23,511	39,292	26,570
~~~~~~~~~~~~~~~~~~~~~~~~~~~~~~~~~~~~~~~	41,400	69,684	42,500	;ri/a ;n/a	<del> </del>		<del></del>	<del>}</del>	shift supervisor	10	28,560	45,816	
Montgomery	41,400	09,084	42,000	11/d			+		telecommunicator	P	28,560	45,816	vacant 27,111
Moore	n/a			47 416	74 442	53 540	3 338	time one-half pay		6	39,016	61,235	46,713
Moore	n/a		}	47,416	74,443	53,540	3,328	time one-half pay	training officer shift supervisor	0	45,161	70,886	46,713 54,511
					}				crew chief	3	40,968	64,297	54,511
			}	·····			+		EMT—paramedic	35	37,709	58,307	42,088
							<del></del>		EMT—intermediate	3	32,115	50,419	36,076
					<del> </del>		- <del>  </del>		EMT—intermediate EMT—basic	) 5	32,115 29,559	45,693	32,041
							+		telecommunicator—EMD	11	29,559	41,434	32,257
Nach	n/a		{	56,558	90,493	64,802	2,912	fluctuating wkweek	training officer		49,137	78,619	54,098
Nash	104			,00,000	,00,400	07,002	2,812		shift supervisor	3	42,690	68,304	48,028
								{	crew chief	3	38,869	62,190	:45,203
				·····	<del> </del>			<del></del>	EMT—paramedic	35	35,390	56,624	39,373
							- <del>  </del>		EMT—intermediate	11	35,390	49,834	39,373
									EMTbasic	14	28,604	45,766	33,052
									telecommunicator	19	28,604	45,766	32,175
								{	telecommunicator—EMD	13 1		45,766	
New Hanover	n/a			in/o			- <del>  </del>				29,848	41,/5/	40,373
New Hanover	n/a	06 404	61 204	:n/a	71 140	41 225		no data	n/a EMT—paramedic	14	24 000	61 404	20.454
Northampton	49,009	86,481	61,204	40,320	71,148	41,325	no data	no data		14 7	34,830	61,461	39,451
									EMT—intermediate		30,087 24,753	53,092 43,679	31,366 34,080
								i .	telecommunicator	11			

	Emergency Med			Assistant Dire		A-41	Other EMS		Tiat -		Min.		
County	Min.	Max.	Actual	Min.	Max.	Actual	Hours	Overtime Method	Title telecommunicator—EMD	No. 12	Min. 27,753	Max. 43,679	Actual
~							ļ	4		4			24,187
Onslow	62,404	99,847	73,718	n/a			2,184	both	shift supervisor	4	47,422	75,875	58,063
		<u> </u>					ļ		training officer		38,978	62,364	46,269
									crew chief	8 87	42,158	67,453	46,801
		.}	}	<u>:</u>			<u> </u>	}	EMT—paramedic		36,037	57,659	40,625
							ļ	4	telecommunicator	18	24,345	38,952	26,419
Orange	47,048	76,715	53,218	n/a			2,184	time one-half pay	training officer	2	38,615	62,965	39,890
			li				L		shift supervisor	4	42,622	69,501	53,986
		1							EMT—paramedic	36	34,984	57,043	36,526
							<u> </u>		EMT—basic	24	30,165	49,190	30,882
			}				l		telecommunicator—EMD	20	33,297	54,293	34,647
Pamlico	n/a		_{	n/a			<u> </u>		n/a				
Pasquotank	46,420	64,988	56,459	37,558	52,581	45,572	2,080	no data	training officer	1	35,025	49,036	40,032
			} :	1	1				EMT—paramedic	18	33,759	47,263	37,348
							li		EMT—intermediate	10 9	29,961	41,946	30,406
									EMT—basic	9	27,429	38,401	30,392
Pender	n/a			:n/a					n/a				
Perquimans	33,723	51,070	38,110	n/a			2,080	time one-half pay	EMT—intermediate	6	30,882	46,767	34,555
Person	n/a	0.,0.0		n/a			2,080	time one-half pay	shift supervisor	4	36,045	45,957	44,024
		<del>}</del>	<del>-}</del>				12,000	anno ono man pay	training officer		35,046	54,321	vacant
		<del></del>					<del> </del>		EMT—paramedic	19	31,951	49,524	34,736
							·····	-}	telecommunicator	5	28,323	43,900	30,473
		·}	}				{	}	telecommunicator—EMD	7	29,484	45,700	32,028
D:#	n/o	·{		n/c			ļ <del> </del>			15	33,055	52,246	35,537
ΓIU	n/a	÷		;n/a			<del></del>		EMT—paramedic	15			
		<del> </del>	·				ļ <del> </del>	·	EMT—intermediate		30,096	47,567	32,303
		<del> </del>	- <del></del>				ļ		EMT—basic	0	26,148	45,389	i '25 042
							ļ		telecommunicator—II	9	31,540	49,855	35,010
		<u> </u>						4	telecommunicator—I		28,719	45,389	vacant
Polk	43,516	71,306	61,488	;n/a			2,184	both	shift supervisor	1	32,472	53,209	47,029
									crew chief	5	30,925	50,674	42,498
		1					l		EMT—paramedic	7	30,925	50,674	34,163
		1						{	EMT—intermediate	1	part-time		\$12.00/hr
Randolph	66,040	101,691	66,042	51,730	79,685	57,902	2,912	both	training officer	1	46,925	72,280	47,736
									shift supervisor	3	13.25	20.41	14.70
	;								crew chief	3	12.62	19.44	13.21
									EMT—paramedic	32	11.45	17.63	12.32
		1	7						EMT—intermediate	0	9.57	14.68	
									EMT—basic	3	10.38	15.99	10.38
		Ţ	1					- <del></del>	telecommunications supvr.	1	20.46	31.52	20.46
		÷							telecommunicators lead	4	15.27	23.52	16.79
		·		<del>-</del>					telecommunicators lead	4 15	13.85	21.33	14.94
Richmond	n/a	÷		n/a			<del>}</del>		telecommunicator—EMD	10	24,520	41,082	30,191
Robeson	53,005	85,727	66,727	45,235	56,090	54,281	2,080	no data	shift supervisor	4	42,125	52,236	50,851
I (ODCSOII		00,727	00,727			04,201	2,000	Tho data	EMT—paramedic	51	39,019	48,383	43,701
		<del></del>					<del> </del>	· <del> </del>	EMT—intermediate	4	32,801	40,675	36,737
		-{					<del> </del>		telecommunicator—EMD	19	29,693	36,820	30,881
Dookinghom	45,498	68,248	53,528				2,951	fluctuating wkwook	shift supervisor	3	41,687	65,231	51,551
Rockingham	40,400	,00,240	33,320	n/a			2,001	fluctuating wkweek	training officer	4	39,881	59,823	47,210
		<u> </u>					ļ	- <del>}</del>	EMT—paramedic	33	34,976	52,464	35,881
		ļ					ļ			5		42,087	
ļ	<del></del>	<del> </del>	+				<del> </del>		EMTbasic		28,058		28,058
D		1					······································	0	telecommunicator	11	30,600	45,901	32,947
Rowan	see emergency s	ervices director		n/a			2,951	fluctuating wkweek	shift supervisor	3	39,739	63,200	58,878
		<u> </u>					ļ		training officer	1	39,740	63,090	51,321
		ļ						+	crew chief	3 39	34,293	54,437	43,648
		ļ	- <del> </del>						EMT—paramedic		31,078	49,336	33,679
	<del>-</del>	<del></del>					ļ		EMT—intermediate	0	26,817	42,570	n/a
									EMT—basic	0	25,530	40,527	n/a
Rutherford							}						
Sampson							l						
Scotland	55,548	78,480	61,308	n/a			2,912	both	training officer	1	38,760	54,768	46,080
								1	shift supervisor	4	33,864	47,856	36,270
		1					L	1	EMT—paramedic	6	30,960	43,740	33,210
		1						1	telecommunicator	3	27,048	43,740	29,056
Stanly	42,318	63,477	50,954	n/a			2,920	fluctuating workweek	shift supervisor	3	45,817	57,818	52,310
		1					l	1	training officer	1	35,351	53,026	40,768
		1						{	EMT—paramedic	33	30,832	46,158	44,360
		1							EMT—intermediate	2	25,718	38,581	30,002
		1	7	;				7	EMT—basic	1	24,609	36,873	27,601
Stokes	45,057	73,368	55,164	41,659	67,835	47,885	2,981	time one-half pay	training officer	1	32,923	53,610	38,222
		1	1				· · · · · · · · · · · · · · · · · · ·		shift supervisor	3	32,923	53,610	39,282
		}	}				f	}	EMT—paramedic	26	29,269	47,660	31,987
		·		·····				+	EMT—intermediate	2	25,019	40,739	25,914
		<del></del>	+						telecommunicator—EMD	8	26,020	42,369	27,269
Surry	emergency service	nes director	+	42,228	71,664	53,076	2,920	no data	shift supervisor	4	37,104	62,280	48,180
Surry	emergency service	AS UII EULUI	- <del> </del>	74,440	11,004	33,010	2,820	- lio uata		4			
			}				<del></del>		crew chief asst director communications	1	32,616 38,796	54,300 65,208	43,593 45,216

	Emergency	Medical Services	Director		irector—EMS		Other EN	MS Positions					
County	Min.	Max.	Actual	Min.	Max.	Actual	Hours	Overtime Method	Title	No.	Min.	Max.	Actual
				:					asst. communications supvr.	1	32,616	54,300	34,020
									EMT—paramedic	55	31,320	51,864	37,972
								1	telecommunicator II	4	28,728	47,328	31,296
				·					telecommunicator I	9	26,508	43,188	29,372
Swain													
ransylvania	53,289	79,934	60,342	:n/a			2,184	time one-half pay	training officer	1	39,769	59,654	42,162
	<del> </del>								shift supervisor	4	18.21	27.31	19.76
	<del>-</del>								EMT—paramedic	16	15.73	23.59	16.82
									telecommunicator	16 10	12.94	19.41	14.35
vrrell	n/a			;n/a					n/a				
Jnion	n/a			:n/a				{	telecommunicator—EMD	23	29,409	48,244	31,738
/ance	n/a n/a 43,044	75,744	58,632	;n/a			2,928	no data	crew chief	23 3	39,420	69,372	49,348
			00,002	,,,,,,			2,320	no data	EMT—paramedic	7	31,632	66,372	36,303
	<del>-</del>								EMT—intermediate		24,288	42.744	25,500
									EMTbasic	8	24,288	53,280	26,553
Vake	64 750	110.250	103.858		82 000	77 408	2 929	fluctuating wkweek		14	42,300	72,200	56 378
vake	64,750	110,250	103,858	48,100	82,000	77,498	2,928 and	fluctuating wkweek	shift supervisor	14	42,300	72,200	56,378 56,378
							2,184	}	training officer EMT—paramedic	404	32,750	55,750	35,524
							2,104			124 37			
	39,476								EMT—intermediate	37	25,500	43,100	26,105
Varren	39,476	63,348	60,911	n/a			2,080	fluctuating wkweek	shift supervisor		34,101	54,722	37,346
									EMT—paramedic	8	30,931	49,636	31,210
									EMT—intermediate	0	28,053	45,019	vacant
							}		EMTbasic	4	25,446	40,832	25,723
Vashington	47,352	68,568	57,000	n/a					EMT—paramedic	12 4	30,612	44,280	34,578
			1						EMT—intermediate		23,148	33,504	24,834
									EMTbasic	3	22,224	32,160	23,406
Vatauga													
Vayne	81,165	126,590	89,591	n/a	l		2,080	fluctuating wkweek	training officer	1	40,994	63,937	45,250
									shift supervisor	3	32,120	50,096	35,454
									EMT—paramedic	32	30,590	47,710	30,590
									EMT—intermediate	18	27,746	43,275	27,746
									EMTbasic	25	25,167	39,252	25,167
									telecommunicator	22	29,134	45,439	29,862
									telecommunicator—EMD	22 3	30,590	47,710	32,962
/ilkes	47,298	73,312	56,821	41,927	64,987	49,645	2,080	time one-half pay	shift supervisor	3	27,195	52,215	46,439
									training officer	2	27,195	52,215	39,739
									EMT—paramedic	2 31	26,014	49,920	34,271
	····			·····					EMT—intermediate	3	21,736	41,694	32,001
	<del>-</del>								telecommunicator	7	25,888	40.126	27,562
Vilson	58,920	99,636	98,868	48,852	82,596	70,248	no data	no data	training officer	1	36,900	62,364	46,056
				10,002					shift supervisor	3	40,524	68.496	46.028
									crew chief	4	36,900	68,496 62,364	46,028 40,824
									EMT—paramedic	31			35,501
			<del>-</del>	<del> </del>	<del> </del>				EMTbasic	2	27,864	47,040	30,348
adkin	n/a			39,073	58,610	53,553	2,492	time one-half pay	shift supervisor		35,577	53,366	49,071
auniil	iva			108,013	30,010	00,000	2,492	ume one-nan pay	EMT—paramedic	3 26	30,914	46,371	36,095
								}	EMT—intermediate	4	29,483	44,225	38,625
										<del> </del>	29,463	44,220	30,025
ancey	n/a		i	;n/a					n/a				



	Fire Marshal					pector				Emergency Ser	ices Director		E	mergency Man	agement Coord		Veteran Service		
County	:Min.		Actual					Actual				Actual		lin.		Actual		Max.	
Rutherford							3		,	1		-							
Sampson									1		1	-							
Scotland	n/a				(	n/a			1	:n/a		1	;n/	/a			29,592	41,820	31,872
Stanly	38,677	58,017	46,352	3	3	32,310	48,465	32,997		:n/a			n/	/a			30,921	46,333	34,086
Stokes	38,515	62,716	44,272	1	;	32,923	53,610	34,948	1	38,515	62,716	44,272	n/	/a	7		part-time		\$12.47/hr
Surry	35,532	59,520	48,444	2	- 13	30,012	49,572	36,324	1	48,444	82,524	75,120	i ² ei	mergency service	ces director		28,728	47,328	43,188
Swain									7	1		1	1				1		
Transylvania	43,846	65,769	55,517		31	n/a	1		1	64,771	97,156	81,307	n/	/a			part-time		15,424
Tyrrell			34,112	4	)1	n/a			7	n/a			p	art-time	1	\$18,127	part-time		3,196
Union	50,174	75.260	67,922	3	- 13	33.622	57.620	38.191	1	in/a	-		: :fir	re marshall			42,023	63.033	51,664
Vance	n/a			7 7	)	n/a				:n/a		-	:n/	/a	1		28,968	50,976	37,116
Wake	64,750	110,250	vacant	6	1	36,550	63,000	51,137	1	n/a	1	-		4,750	110,250	81,760	32,750	55,750	42,338
Warren	47.982	76,997	54,810	1 (1	- 13	30,931	49,636	vacant	1	47.982	76.997	54,810	4	7.982	76,997	54,810	30,931	49.636	vacant
Washington	n/a				(1	n/a	}		7	n/a			4	0,872	59,124	52,272	part-time		9,768
Watauga							}		7	1		7							
Wayne	45,196	70,490	51,136		1	n/a			7	81,165	126,590	87,406	2 4	5,196	70,490	51,136	30,590	47,710	42,169
Wilkes	37,166	57.607	41,481	1	3	29,204	45,266	33,950	1	:n/a		;	:3	5,702	55.338	42.413	31,647	49.053	48.453
Wilson	n/a				36		agement coordina		1	:n/a	1	-	4	4,508	75,228	62,424	n/a		
Yadkin	37,285	55,928	48,816	1 1	)1	n/a			1	42,915	64,373	59,537	² n/	/a	1		29,483	44,225	33,124
Yancey	building inspector				(1	n/a			1	n/a				0,740	45,957	40,772	part-time		12,846
							}		1			-							
							}		7	-	1	-			1				
<ol> <li>Also emergency</li> </ol>	management coordinator						1		1			1					I I		1
<ol><li>Reports assista</li></ol>	nt emergency services director	:							-	!		-			1				
<ol><li>Also safety offic</li></ol>	er								1		1				]				
<ol><li>Also building ins</li></ol>	spector	1							7		7				}		1		
<ol><li>Also supervises</li></ol>	emergency medical function			11111	1		}		1	1									
<ol><li>Also fire marsha</li></ol>	all						}		7			:				1			}
7. Also building/gr	ounds supervisor				1		1		7	7	:		1			7	: 1	\ \	



	Building, Electrical, Plumbing, or	Mechanical Inspec	ctor			Building, Electrical, Plumbing, o	pector			
	Single Trade					Multiple Trade				
County	Title	No.	Min.	Max.	Avg.	Title	No.	Min.	Max.	Avg.
***************************************	electrician I	1	28,013	44,821	31,500					
avidson	n/a					inspector IV-A	2	37,734	56,600	37,777
						inspector IV-B	2	41,590	62,387	55,529
avie	n/a					building code enforce. off.	1	44,936	69,686	63,875
						building code inspector III	2	36,969	57,331	51,833
						building code inspector II	1	35,209	54,601	46,025
Duplin	n/a					chief inspector	1	40,612	72,122	45,736
						inspector III	1	32,023	56,868	41,425
						inspector I	1	32,023	56,868	32,023
Durham	n/a					n/a		02,020		02,020
Edgecombe	inspector		32,431	56,201	41,789	n/a				
~~~~~~~~~~~~~~~~~~~~~~~~~~~~~~~~~~~~~~~			32,431	30,201	41,709					
orsyth	n/a					n/a		40.040	04.004	E0 007
Franklin	n/a					code enforcement IV		42,842	61,204	56,627
						code enforcement III	1	40,919	58,456	56,452
						code enforcement II	1	39,082	55,832	47,639
						code enforcement I	1	37,329	53,326	48,750
Gaston	n/a					inspector IV	7	41,957	65,036	49,047
						inspector III	1	39,319	60,947	46,202
						inspector II	1	36,847	60,947	46,202
Gates	n/a					chief inspector	1	42,874	55,534	47,360
Graham										
Granville	chief inspector	1 4	40,157	70,838	53,072	n/a				
	inspector II		34,686	61,186	53,773					
	inspector I		29,963	52,854	vacant					
Greene	n/a		20,000	102,004	vaoant	building inspector III	1	41,042	57,294	51,079
Jicchic	11/4					building inspector II		32,265	47,215	35,302
Guilford	n/a					inspector II	6	41,282	70,179	62,325
Juillolu	ıva					\	.	39,316	66,837	52,889
Halifax	2/2					inspector I	4	28,752		
TallidX	n/a			-		inspector III			46,683	35,963
						inspector II	4	26,036	42267	30,849
						inspector I	1	23,574	38,268	28,403
Harnett										
Haywood	n/a					codes inspector III	1	35,893	53,838	39,757
						codes inspector II	1	32,866	49,299	37,371
Henderson	n/a			i		building code inspector IV	0	36,797	57,018	
						building code inspector III	1	32,373	54,815	37,908
						building code inspector II	1	34,008	52,709	34,008
						building code inspector I	0	32,721	50,681	
Hertford	n/a		***************************************	····		n/a	1	···		
Hoke	·····			-	-			†		
Hyde	n/a					n/a				
redell	building code inspector III		38,989	60,472	73,224	n/a	 			
100011	building code inspector II		35,635	55,270	44,975	1114				
	Dunung code inspector in			JJ,Z/U	77,513					
Jackson						building code inspector IV	1	41,863	82,079	52,051
										·····
						building code inspector III	2	36,163	70,903	54,752
						building code inspector II	2	34,440	67,527	36,793
						huilding code increator l	1	29,751	58,332	34,858
abaataa	n/a					building code inspector I	9		80,050	55,532
lohnston	n/a					code enforcement IV		47,159		
						code enforcement III	1	43,184	73,302	40,528
						code enforcement II	1	39,546	58,370	46,316
						code enforcement I	0	36,213	53,449	
ones	n/a					n/a				
ee	n/a					n/a			<u>j</u>	
.enoir	n/a]	chief inspector	1	37,814	66,728	63,512
						building inspector III	1	34,495	60,870	52,488
incoln	building inspector	4	35,666	54,411	40,402	chief building inspector	1	45,656	69,651	59,264
			39,369	60,060	56,746					

	Building, Electrical, Plumbing, or N	lechanical Ins	pector			Building, Electrical, Plumbing, or I	Mechanical In	spector		
	Single Trade	NI-				Multiple Trade				
County	Title	No.	Min.	Max.	Avg.	Title	No.	Min.	Max.	Avg.
1cDowell	n/a					director of inspections	1	48,282	70,972	56,748
						building inspector II	1	32,442	47,686	34,950
						building inspector apprentice	2	26,592	39,098	26,592
lacon	n/a					n/a				
ladison	n/a					n/a				
Martin	n/a					n/a				
lecklenburg	n/a					inspector III	65	44,237	58,061	59,961
						inspector II	1	39,123	51,349	51,657
						inspector I	2	36,648	48,101	48,100
						(- - -				
Mitchell	n/a					codes administrator	1	42,339	60,485	45,795
Nontgomery	n/a					n/a				
loore .	n/a					code enforcement officer	4	37,152	58,329	43,698
lash	n/a					chief enforcement supv	1	49,137	78,619	61,309
						code enforcement officer II	2	40,735	65,176	55,889
						code enforcement officer I	2	35,390	56,624	40,518
lew Hanover	code enforcement III	15	41,621	63,814	46,112	code enforcement II	1	48,152	62,587	48,880
	code enforcement II	1	35,942	46,571	43,680	code enforcement I		45,864	56,430	50,211
		4		46,571	38,106	Code emolecment i		75,007	30,430	JU,Z 11
	code enforcement I	 	35,214	40,571	30,100	-/-				}
Vorthampton	n/a					n/a				
Onslow	n/a					code administrator	1	45,598	72,957	66,439
						sr. code enforcement	1	37,478	59,965	53,214
						code enforcement officer	9	34,651	55,441	40,356
range	n/a					code compliance officer III	7	40,570	66,151	55,052
amlico	n/a			i i		building inspector	1	29,932	53,155	51,091
	······					asst. building inspector	1	24,710	43,879	35,659
asquotank	n/a					chief building inspector	1	38,824	54,353	50,518
						building inspector III		32,493	45,491	37,753
						·				
						building inspector II	1	28,695	40,173	34,436
Pender	n/a					sr. building inspector	2	36,629	58,606	51,984
						building inspector II	2	33,223	53,157	45,104
Perquimans	chief building inspector	1	38,485	58,283	51,574	n/a				
	building inspector I	1	32,271	48,871	35,579					
Person	n/a					n/a				
Pitt	n/a					inspector IV		43,794	69,216	53,279
						inspector III		41,789	57,380	
	 					inspector II		36,305	57,380	
						inspector I		34,644	54,752	
) all	in la					<u> </u>			48,264	40.602
olk	n/a					inspector III		29,454		40,602
Randolph	n/a					building code inspector III	/	38,605	59,467	45,083
Richmond						building code inspector IV	1	41,082	59,782	58,373
						building code inspector III	1	35,673	51,931	42,072
Robeson						inspector IV	3	42,125	52,236	45,496
Rockingham	n/a					n/a				
Rowan	n/a					building code inspector	5	37,834	60,063	49,768
	-					project facilitator	1	39,740	63,090	55,257
Rutherford		-				project isomato.	-		55,555	55,25.
Sampson										
	2/2					shief inconstor	 	46 404	CE ECO	FF 1F0
Scotland	n/a					chief inspector		46,404	65,568	55,152
						code inspector III	1	38,760	54,768	49,620
						code inspector I	1	33,864	47,856	41,288
tanly	n/a					code enforcement III	3	35,351	53,026	48,653
tokes	code enforcement II	1	34,240	55,755	48,504	n/a				
~~~~~~	chief code enforcement officer	1	38,515	62,716	53,486					
Gurry	n/a					code administrator	1	37,104	62,280	58,164
						assistant codes admin.	1	35,532	59,520	49,572
						building code inspector III	' ' ' ' ' ' ' ' ' ' ' ' ' ' ' ' ' ' '	32,616	54,300	42,292
						<del>  </del>	4			
						inspector II/code enforcement	1	31,320	51,864	36,702
Swain		<u></u>								
ransylvania	n/a	į				code enforcement officer I	3	34,361	51,521	46,711

	Building, Electrical, Plumbing, or N	Mechanical In:	spector			Building, Electrical, Plumbing, or	Mechanical In	spector		
	Single Trade					Multiple Trade				
County	Title	No.	Min.	Max.	Avg.	Title	No.	Min.	Max.	Avg.
yrrell	n/a					n/a				
Jnion	electrical inspector III	3	42,023	63,033	58,999	B. P. M inspector III	3	42,023	63,033	54,463
/ance	code enforcement officer I	1	30,264	53,280	39,084	commercial plans examiner	1	39,420	69,372	67,992
						code enforcement officer II	2	37,716	72,492	55,992
Wake	n/a					inspections supervisor	2	48,100	82,000	72,724
						lead inspector	4	43,500	74,000	62,965
						general inspector	16	37,000	63,000	56,316
Varren	n/a					code enforcement officer	1	309*31	49,636	34,901
Vashington	building inspector	1	38,040	55,080	40,008	n/a				
Vatauga										
Vayne	n/a					building code inspector III	4	35,412	55,231	44,942
Vilkes	advanced code inspector	3	32,945	51,065	46,717	n/a				
	building code inspector	1	30,401	47,122	34,889					
	building code inspector trainee	1	28,054	43,484	31,411					
Vilson	n/a					inspector II	1	35,220	59,956	45,516
						inspector I	1	35,220	59,956	53,820
						inspections supervisor	1	36,900	62,364	57,276
adkin adkin	n/a					inspections supervisor	1	44,954	67,431	61,784
						inspector	1	29,483	44,225	39,552
'ancey	n/a					chief inspector	1	30,240	45,957	43,556
						associate inspector	1	21,847	32,661	

TABLE XXI. PUBLI	C UTILITIES DIREC	TOR. WATER SYS	STEM SUPERVISOR.	AND WATER/WASTEW	ATER TREATMENT	(VARIED POSITIO	NS)			·		
/1/13				T	{							
				1						····		
	Public Utiliti	es Director		Water Systen	n Supervisor			Water/Wastewater Treatment (Varied Positions)				
ounty	Min.	Max.	Actual	Min.	Max.	Actual		Title	No.	Min.	Max.	Avg.
amance	n/a	***************************************		n/a				n/a				
exander	n/a	<del></del>		n/a		!	1	n/a			!	
eghany	n/a			n/a		· · ·		n/a				
ison	55,743	82,288	59,999	40,110	59,210	49,148		water treatment plant superintendent	1	36,941	54,532	43,723
				·				wastewater treatment plant superintendent	1	43,550	64,288	54,210
								collection/distribution system supvr.	2	28,861	42,605	32,423
								distribution system supervisor	1	31,336	46,258	37,371
	}							distribution system technician	4	25,511	39,240	28,340
					}			laboratory supervisor	}1	30,073	44,394	38,859
								wastewater treatment plant operatorIV	1	28,861	42,605	33,931
								wastewater treatment plant operator—III	1	25,511	37,659	27,943
								wastewater treatment plant operatorII	1	36,941	54,532	42,038
				ļ				wastewater treatment plant operatorI	4	25,511	37,659	25,702
				ļ				water treatment plant operator—A	3	28,861	42,605	31,635
		<del> </del>		ļ				water treatment plant operator—C	2	25,511	37,659	25,512
				<del> </del>				plant maintenance mechanic	3	26,582	39,240	29,253
L -				ļ				utility maintenance worker		24,483	36,141	24,736
she	n/a			n/a				n/a				
ery	n/a			n/a	}			n/a				
eaufort	80586	110604	vacant	n/a				distribution system supervisor	1	33,740	47,235	40,487
				ļ				water treatment plant superintendent	1	45,095	63,133	45,095
								water treatment plant operator—C	5	26,641	37,298	31,317
								distribution mechanic	5	25,223	35,311	25,733
rtie	n/a			50,608	74,706	53,828		water field technician	4	25,801	38,088	25,494
aden	39,679	50,261	48,497	28,411	35,987	32,199		water treatment plant operator—C	4	23,402	29,642	26,522
unswick	86,125	137,801	135,375	59,859	94,797	89,465		distribution system supervisor	1	50,290	80,464	74,526
								collection/distribution system supvr.	4	35,956	57,529	50,615
				†				wastewater treatment plant superintendent	2	50,290	80,464	69,082
		<del>-</del>		1			-	water treatment plant superintendent	2	50,290	80,464	70,093
				·				laboratory technician	2	35,956	57,529	46,812
				†				water treatment plant operator—A	6	32,373	51,797	41,022
								distribution system technicianIII	5	32,373	51,797	37,157
				†				distribution system technicianIV	9	34,165	54,664	41,623
								wastewater treatment plant operator—IV	3	34,165	54,664	40,900
								wastewater treatment plant operator—II	3	30,581	48,928	35,370
				†				plant maintenance mechanic	4	30,581	48,928	36,765
								water treatment plant operator—B	2	30,581	48,928	38,839
								water treatment plant operator—C	5	28,790	46,064	35,617
		<del>-</del>						wastewater treatment plant operatorI	5	28,790	46,064	35,617
ıncombe	n/a			n/a				n/a				
ırke	n/a			32,666	50,633	33,057		utility maintenance worker	2	23,214	35,984	23,502
				†				collection/distribution system supvr.	<del>-</del>	34,301	53,166	34,902
abarrus	n/a			n/a				n/a			00,100	04,002
ldwell	n/a			n/a				11/4				
	E4.000	92.004	EE 177	n/-				and and distribution quaters are a distribution and the same and the same and the same and the same and the same and the same and the same and the same and the same and the same and the same and the same and the same and the same and the same and the same and the same and the same and the same and the same and the same and the same and the same and the same and the same and the same and the same and the same and the same and the same and the same and the same and the same and the same and the same and the same and the same and the same and the same and the same and the same and the same and the same and the same and the same and the same and the same and the same and the same and the same and the same and the same and the same and the same and the same and the same and the same and the same and the same and the same and the same and the same and the same and the same and the same and the same and the same and the same and the same and the same and the same and the same and the same and the same and the same and the same and the same and the same and the same and the same and the same and the same and the same and the same and the same and the same and the same and the same and the same and the same and the same and the same and the same and the same and the same and the same and the same and the same and the same and the same and the same and the same and the same and the same and the same and the same and the same and the same and the same and the same and the same and the same and the same and the same and the same and the same and the same and the same and the same and the same and the same and the same and the same and the same and the same and the same and the same and the same and the same and the same and the same and the same and the same and the same and the same and the same and the same and the same and the same and the same and the same and the same and the same and the same and the same and the same and the same and the same and the same and the same and the same and the same and the same and the s		20.050	E0 070	46.074
amden	54,669	82,004	55,177	n/a				coll. and distribution system supervisor		38,852	58,279	46,974
				ļ	}			distribution system technician		31,964	47,946	34,233
				ļ	}			water treatment plant superintendent	<u>1</u>	38,852	58,279	38,852
				ļ			_	wastewater treatment plant superintendent	1	38,852	58,279	38,852
				ļi.				water treatment plant operator—C		31,964	47,946	32,585
				1				wastewater treatment plant operator—B		31,964	47,946	32,603
				<u> </u>		i		water treatment plant operator—I		31,964	47,946	31,964
arteret	41,270	66,032	53,365	32,647	42,440	46,515		water treatment plant operator—B	1	31,151	49,842	34,809
								plant maintenance mechanic	1	25,530	40,848	34,157
swell					}	:					:	
itawba	n/a			n/a				n/a				
atham	76,752	118,686	97,920	54,419	84,349	62,419		water treatment plant superintendent	1	49,359	76,506	53,455
				T				plant maintenance mechanic	1	33,408	51,782	34,034
				†				laboratory supervisor		33,408	51,782	35,527
				† <u> </u>				water treatment plant operator—B	1	33,408	51,782	34,798
				<del> </del>				water treatment plant operator—C	2	30,303	46,969	31,842
				ļ					<u>~</u>			
				ļ				distribution system technician	2	31,817	49,316 46,969	34,253
				ļ				laboratory technician	1 2	30,303		31,542
				ļ				utility maintenance worker	6	24,929	36,639	28,002
				ļ	}							
nerokee	n/a			n/a	}			n/a				
nowan	n/a			29,515	52,467	43,284		water treatment plant operator—C	1	29,515	52,467	34,061
		7	-7	1	3			utility maintenance worker	4	26,831	47,652	26,831


	Public Utilit				m Supervisor		Water/Wastewater Treatment (Varied Positions)			
County	Min.	Max.	Actual	Min.	Max.	Actual	Title	No. Min.	Max.	Avg.
Clay			43,851	n/a			wastewater treatment plant operator—II	1		42,541
							water treatment plant operator—C	3		30,540
leveland	n/a			n/a			n/a			
Columbus	38,311	77,867	53,499	21,490	42,930	26,503	utility maintenance worker	3 17,816	35,415	18,667
	}						distribution system technician	1 20,502	40,910	24,912
	}						distribution system supervisor	1 27,264	55,259	36,842
							collection/distribution system supvr.	1 22,557	45,052	30,000
Craven	n/a			59,008	119,210	113,749	collection/distribution system supvr.	1 36,924	74,592	45,605
							water treatment plant operator—C	1 33,615	67,919	36,075
	<u> </u>						water field technician I	3 27,866	56,303	30,862
Cumberland	n/a			n/a			n/a			
Currituck	69,798	97,070	76,903	51,585	71,568	56,832	water treatment plant superintendent	3 42,477	58,814	50,310
	}						water treatment plant operator—C	6 35,190	48,610	39,224
							wastewater treatment plant operatorI	2 33,370	46,062	35,200
							plant maintenance mechanic	4 31,547	43,510	32,651
							utility maintenance worker	1 26,082	35,894	30,372
							distribution system supervisor	2 42,477	58,814	46,333
Dare	63,175	101,080	92,707	54,729	87,566	82,975	distribution system supervisor	1 47,548	72,316	65,019
							water treatment plant superintendent	5 43,087	68,938	57,942
							wastewater treatment plant superintendent	1 45,241	68,938	56,000
							wastewater treatment plant operator—IV	1 33,954	51,739	48,820
							wastewater treatment plant operator—III	1 29,415	51,739	48,820
							water treatment plant operator—C	12 30,827	49,321	31,603
							water treatment plant operator—B	6 32,367	49,321	35,860
							water treatment plant operator—A	6 33,176	54,273	39,618
							plant maintenance mechanic	1 30,855	47,017	38,202
							distribution system technician	10 29,415	44,821	29,593
							laboratory technician		54,273	44,946
							collection/distribution system supvr.	2 33,921 3 37,362	56,932	48,559
Davidson	55,695	85,543	65,886	n/a			n/a			
Davie	42,796	66,368	63,667	n/a			water treatment plant superintendent	1 36,969	57,331	53,391
							distribution system supervisor	1 31,925	49,525	38,800
							distribution system technician	1 27,587	42,782	28,966
							wastewater treatment plant operatorIII	1 36,969	57,331	39,786
		<del>-</del>		+			water treatment plant operator—A	2 30,414	47.167	40,165
							water treatment plant operator—B	2 26,273	40,745	38,233
							water treatment plant operator—C	1 26,273	40,745	37,003
							utility maintenance worker	6 23,830	36,957	27,530
							distribution system technician	1 27,311	42,355	27,311
Duplin	n/a			51,509	91,469	51,509	water treatment plant superintendent	1 29,583	52,537	31,399
- Jupilii				01,000	01,400	01,000	distribution system technician	2 27,331	48,537	28,257
Durham	n/a			in/o				1 56,885	97,930	76,405
Durham	II/a			n/a			wastewater treatment plant superintendent	1 59,763	102,888	68,805
					}		laboratory supervisor	1 25,811	44,439	27,000
				+			laboratory technician	1 34,714	59,763	50,000
							wastewater treatment plant operator—IV	5 29,933	51,534	42,846
							wastewater treatment plant operator—III	2 25,811		
							wastewater treatment plant operator—I		44,439	35,054
dagaamk -	47.040	92.025	E4 E00	20.404	EG 204	20 005	plant maintenance mechanic	29,933	51,534	46,037
dgecombe	47,916	83,035	51,582	32,431	56,201	38,805	distribution system technician	1 25,411	44,035	25,411
							distribution system supervisor	1 32,431	56,201	34,249
·4b				ļ			utility maintenance worker	2 21,951	38,039	21,952
orsyth	n/a		00.00:	n/a			n/a	<del> </del>		
ranklin	61,865	88,378	82,264	n/a			wastewater treatment plant superintendent	1 44,855	64,079	53,535
							collection/distribution system supvr.	1 42,842	61,204	50,486
				<u> </u>			wastewater treatment plant operator—III	1 37,329	53,326	40,334
							wastewater treatment plant operator—II	1 31,064	44,379	31,064
							laboratory supervisor	1 34,053	48,647	37,996
							utility maintenance worker	4 25,851	36,931	25,395
Saston	n/a			n/a			n/a			
	51,644	66,893	62,393	n/a			water treatment plant operator—C	1 29,819	38,622	37,486
Sates							distribution system technician	1 21,779	28,210	27,380
Sates							utility maintenance worker	2 24,850	32,188	30,632
Sates					}					
Graham										
Graham	n/a			n/a			n/a			
Graham Granville	n/a 37,258	57,294	55,142				n/a utility maintenance worker	5 20,936	37,106	27,516
Graham Granville		57,294	55,142	n/a n/a			n/a utility maintenance worker distribution system supervisor	5 20,936 2 26,620	37,106 37,106	27,516 35,178
Gates  Graham  Granville  Greene  Guilford		57,294	55,142				utility maintenance worker			

	Public Utilities	Director		Water Syster			Water/Wastewater Treatment (Varied Positions)			<u></u>	
ounty	Min.	Max.	Actual	Min.	Max.	Actual	Title	No.	Min.	Max.	Avg.
arnett											
aywood	n/a			n/a	3		n/a				
enderson	n/a			n/a			n/a				
ertford	45,476	70,487	45,476	29314	45436	32984	distribution system supervisor	3	20,833	32,291	20,993
oke		-									
yde	52,265	77,153	69,040	n/a			distribution system supervisor	1	32,671	50,640	38,785
							distribution system technician	3	24,330	37,711	28,544
							wastewater treatment plant super.	1	30,234	46,434	35,072
		*					water treatment plant superintendent	1	37,319	55,090	50,000
							water treatment plant operator—C	6	24,330	32,238	27,978
redell	n/a			n/a			n/a		2.,000		
ackson	n/a	<del></del>		n/a			n/a				
					91,349	76 200		2	41,325	70,148	43,569
ohnston	county engineer			53,816	31,348	76,280	distribution system supervisor	1	53,816	91,349	72,088
				ļ			collection/distribution system supvr.				
				ļ	}		wastewater treatment plant superintendent		43,184	73,302	53,573
							water treatment plant superintendent	1	43,184	73,302	56,740
					}		laboratory supervisor	1	41,325	70,148	49,211
				ļ			laboratory technician		33,160	48,946	36,749
							wastewater treatment plant operator—IV	4	33,160 31,734	48,946 46.840	38,430
				- <del> </del>			wastewater treatment plant operator—III	U	31,734	44,824	30,949
				·			wastewater treatment plant operator—II	1	29,061	42,893	29,077
				·			wastewater treatment plant operator—I	0	33,160	48,946	25,011
		. <del> </del>		<del></del>			water treatment plant operator—A	4	33,160	46,840	34,366
				<del></del>			water treatment plant operator—B	2	29,061	42,893	29,400
		+					water treatment plant operator—C utility maintenance worker	5	29,061	42,893	28,046
		- <del> </del>		49,817	63,349	54,864	·	2	28,486	35,930	30,646
ones	n/a			49,017	03,349	54,004	water treatment plant operator—C				
		-\$					utility maintenance worker		26,035	32,807	26,035
ee	n/a	_		n/a			n/a				
enoir	n/a			n/a			n/a				
incoln	67,776	103,397	93,615	37,472	57,166	42,428	water treatment plant superintendent	1	45,656	69,651	56,391
							wastewater treatment plant superintendent	1	45,656	69,651	47,982
					{		wastewater treatment plant operator—II	2	30,755	46,918	34,688
							wastewater treatment plant operator—I	1	27,862	42,506	29,282
							water treatment plant operator—A	3	27,862	42,506	32,353
							water treatment plant operator—C	3	33,947	51,789	39,743
		1					utility maintenance worker	5	24,025	36,652	27,966
/IcDowell	n/a			n/a			n/a				
lacon	n/a			n/a			n/a				
/ladison	n/a			n/a	}		n/a				
				40,490	64,728	53,126	water system supervisor	1	40,490	64,728	53,126
/lartin	n/a			70,730	04,720	100,120	distribution system technician	2	21,863	36,507	24,692
Mooklophura		<del></del>					~ <del> </del> ~~~~~~ <del> </del> ~~~~~~~~~~~~~~~~~~~~~~~~~~	<del>-</del>	21,000		24,032
Mecklenburg	n/a			n/a	}		n/a				
/litchell	n/a	00.700	00.007	n/a			n/a		40.470	00.004	45.040
lontgomery	62,292	99,732	68,897	n/a	}		water treatment plant superintendent		43,476	69,684	45,942
				<del></del>			distribution system supervisor	5	36,600 26,094	58,680 41,860	36,600 29,624
		<del>-</del>		<del>  </del>			water treatment plant operator—C	5	26,094	41,860	
looro	62 542	00.761	04.000	AF 150	70.000	62 204	distribution system technician	٥			29,153
loore	63,542	99,761	94,000	45,158	70,899	62,384	wastewater treatment plant superintendent	1	40,959	64,306	47,839
					}		collection/distribution system supvr.	2	35,383	55,551	45,488
				ļ			laboratory supervisor	1	39,009	61,244	43,585
		1		1			wastewater treatment plant operator—I	6	23,948	37,598	26,592
							wastewater treatment plant operator—II	2	30,565	47,987	31,592
				ļ			wastewater treatment plant operator—III		30,565	47,987	32,066
				<u> </u>			wastewater treatment plant operator—IV	2	30,565	47,987	39,967
							plant maintenance mechanic	2	27,723	43,526	40,546
				·			distribution system technician	8	26,403	41,453	29,122
							laboratory technician	1	26,403	41,453	29,500
							water treatment plant operator A	4	27,723	43,526	31,677
ash	n/a	1		n/a			n/a				
ew Hanover	n/a			n/a			n/a				
orthampton	54,032	95,345	55,383	30,087	53,092	38,511	water service technician II	3	27,290	48,158	30,713
		7		1			water service technician I	3	24,753	43,679	26,721
nslow	n/a	1		n/a		····					
range	n/a			n/a			n/a n/a				
amlico	n/a				64 644	50,334		4	23,749	42,174	vocant
amilico	n/a			36,385	64,614	50,334	water treatment plant superintendent	<u>¦</u>			vacant
		<del>-</del>		ļ			distribution system supervisor	<u> 1</u>	23,284	41,347	40,000
				1		<u>i</u>	water treatment plant operator—B	1	23,284	41,347	30,032
	}	1					water treatment plant operator—C	1	22,826	40,145	23,500

	Public Utilities D			Water System S			Water/Wastewater Treatment (Varied Positions)			
ounty	Min.	Max.	Actual	Min.	Max.	Actual	Title	No. Min.	Max.	Avg.
						-	distribution system technician	3 22,826	40,145	23,356
squotank	n/a			48,952	68,533	70,539	wastewater treatment plant superintendent	1 41,356	57,898	57,422
		1			-{		chief water treatment plant operator	1 35,025	49,036	47,536
		†					distribution system technician	1 24,897	34,856	29,782
		+			+		wastewater treatment plant operator—I	4 24,897	34,856	27,744
								3 24,897	34,856	27,032
		. <del> </del>					water treatment plant operator—C			
							laboratory technician	6 22,365	31,311	30,495
ender	62,648	100,236	88,000	40,383	64,613	46,043	w&s maintenance technician II	2 30,135	48,215	35,567
	}				. {		w&s maintenance technician I	3 27,333	43,733	30,095
erquimans	n/a			33,723	51,070	43,041	water treatment plant superintendent	1 33,723	51,070	42,017
	· · · · · · · · · · · · · · · · · · ·						distribution system technician	1 29,551	44,753	33,396
							water treatment plant operator—C	1 28,278	42,826	38,844
		÷		·	- <del></del>		utility maintenance worker	3 22,382	33,897	24,961
orcon	n/a	+		n/a	-{		n/a	22,002		24,001
erson itt		. <del></del>		n/a	-}					
	n/a				-{		n/a			
olk	n/a	.1		n/a			n/a			
andolph	n/a			n/a			n/a			
ichmond	54,412	79,181	70,535	n/a	}		distribution system supervisor	1 41,082	59,782	44,059
					{		water treatment plant operator—A	1 35,673	51,931	41,082
		7			7		water treatment plant operator—B	2 26,928	39,188	30,282
		†			-{		water treatment plant operator—C	1 22,306	32,494	22,859
		÷			-{			2 28,232	41,082	35,763
		<del></del>		<del></del>			plant maintenance mechanic			
	00.000	100.076	00.000	<del></del>			utility maintenance worker	5 21,307	45,113	28,670
obeson	66,992	83,070	66,992	n/a			water treatment plant superintendent	1 51,451		63,799
							water treatment plant operator—A	1 40,572	50,308	48,686
		<u> </u>			1		water treatment plant operator—B	1 31,248	38,747	37,497
	}	1					water treatment plant operator—C	3 29,693	36,820	35,632
		1			}		distribution system supervisor	1 37,464	46,456	46,456
							plant maintenance mechanic	1 35,910		44,528
		†		·			laboratory technician	1 31,248		38,747
		†		+			utility maintenance worker	3 26,585	32,965	26,585
ookingho		÷		10/0			- <del></del>	5 20,000	32,500	20,000
lockingham	n/a	<b></b>		n/a	.}		n/a			
owan	n/a	ļ		n/a			n/a			
utherford		1								
ampson										
cotland	n/a			n/a	}		n/a			
tanly	50,657	75,987	75,621	n/a			wastewater treatment plant superintendent	1 30,921	46,333	38,591
		+		·	1		wastewater treatment plant operator—IV	1 25,803	38,704	30,602
		÷		- <del></del>				2 25,803	38,704	30,518
		÷			-{		wastewater treat. plant operator—III	1 32,310	48,465	40,000
		<b></b>		· · · · · · · · · · · · · · · · · · ·	-}		collection/distribution system supervisor			
	40.005			- <del>  </del>			utility maintenance worker	5 23,583	35,374	27,180
tokes	43,325	70,549	49,801	n/a	-}		n/a			
urry	n/a	<u> </u>		n/a			n/a			
wain					{					
ransylvania	n/a	1		n/a	}		n/a			
yrrell	county manager	1	15,493		1	43,815	water treatment plant operator—B	4		30,245
		1		1			utility maintenance worker	1		25,496
nion	97,433	146,149	138,081	57,334	86,000	64,676	wastewater treatment plant superintendent	1 57,334	86,000	73,737
	77,100	170,178	100,001	31,334	30,000	07,070	.	1 57,334	86,000	61,364
		÷			-{		water treatment plant superintendent	1 35,165	52,747	39,253
		. <del> </del>					laboratory supervisor			
							laboratory technician	1 29,409	44,114	31,135
		<u> </u>					wastewater treat. plant operator—IV	4 38,416	57,620	43,387
							wastewater treat. plant operator—II	3 32,162	48,244	33,368
							wastewater treat. plant operator—I	1 29,409	44,114	31,721
				<u> </u>			distribution system technician	20 29,409	48,244	33,859
ince	n/a	1		n/a		<u>i</u>	n/a			
ake	n/a			n/a			laboratory supervisor	1 48,000	92,000	57,242
arren	50,381	80,847	60,734	:n/a	7		utility maintenance worker	3 24,234	38,889	24,234
ashington	38,964	56,412	76,692	n/a			water treatment plant operator—C	1 27,804	40,236	40,008
	00,004	÷					utility maintenance worker	3 23,148	33,504	23,544
otougo		<del></del>		<del></del>	+		dulity maintenance worker	3 23,140	33,304	23,544
atauga										
ayne	n/a	<u> </u>		n/a n/a			wastewater treat. plant operator—II	1 22,827	35,601	26,472
ilkes	n/a	1		n/a	}		n/a	]		
ilson	n/a			n/a	1		distribution system supervisor	1 44,508	75,228	57,648
		†		·	1		utility maintenance worker	2 25,342	42,912	32,370
ndkin	n/a	÷		n/a				2 20,572	74,014	02,010
ncey	n/a	<u> </u>		n/a n/a	-}		n/a			
	n/a	i .	1	n/a	1	:	n/a		:	1

TABLE XXII. SOLID	WASTE MANAGE	MENT POSITIONS	S (A)						1	
1/1/13										
		5'						1.5.4		
O	Solid Waste		A	Landfill Sup		8 -4 -1	Solid Waste Tr		88	A
County Alamance	Min. \$51,992	<b>Max.</b> \$83,189	Actual \$63,552	<b>Min.</b> \$43,599	<b>Max.</b> \$69,758	Actual \$61,398	No.	Min. n/a	Max.	Avg.
Alexander	41,375	57,035	57,035	n/a	\$09,750	क्छ।,३७०	1	\$25,250	\$34,807	\$33,958
Alleghany	n/a	57,035	57,055	n/a				n/a	\$34,607	\$33,936
Anson	30,073	44,394	30,788	n/a				n/a		
Ashe	54,252	76,656	64,488	38,406	54,267	42,393	6	33,430	47,235	37,860
Avery	39,792	55,491	46,652	27,957	38,985	28,516	5	23,898	33,325	25,085
Beaufort	n/a			n/a				n/a		
Bertie	n/a			n/a			;	n/a		
Bladen	55,955	72,121	62,939	29,663	37,573	31,641	4	24,655	31,229	26,024
Brunswick	n/a	}		41,331	66,129	41,918		contracted		
Buncombe	67,764	103,651	85,978	n/a			3	28,098	42,979	30,534
Burke	n/a			34,301	53,166	37,229		n/a		
Cabarrus	n/a			39,325	60,693	57,800		n/a		
Caldwell		}								
Camden	n/a			n/a				n/a		
Carteret	n/a			n/a				n/a		
Caswell										
Catawba	48,399	75,093	62,719	39,817	61,781	59,214	<u>_</u>	n/a		00.075
Chatham	69,453	107,652	83,920	n/a			5 3	27,485 25,518	42,602	28,619
Cherokee Chowan	40,228	66,212	50,416	n/a			3		39,369	33,093
	n/a n/a			n/a		36,092		n/a n/a		
Clay Cleveland	35,484	55,380	42,842	32,310	50,442	34,752	18	24,414	38,088	26,212
Columbus	22,527	45,052	25.499	n/a	50,442	34,732	10	20,502	40,910	21,502
Craven	53,724	108,537	67,919	n/a				n/a	40,310	21,302
Cumberland	60,925	102,537	95,424	37,025	62,313	38,615	7	28,087	47,271	35,047
Currituck	n/a	1.02,001	50,12	n/a		50,0.0		n/a		00,011
Dare	41,074	65,718	64,133	32,336	51,739	38,287	18	26,706	42,728	32,924
Davidson	n/a			39,661	59,493	45,822	4	28,209	42,314	28,924
Davie	n/a			n/a				n/a		
Duplin	43,960	78,067	62,787	n/a			6	25,250	44,840	29,023
Durham	n/a			n/a				n/a		
Edgecombe	43,191	71,729	45,990	n/a			3	24,201	41,938	25,336
Forsyth	n/a			n/a				n/a		
Franklin	49,170	70,243	57,030	n/a				n/a		
Gaston	34,530	53,524	39,439	41,957	65,036	55,668	1	27,510	42,643	31,421
Gates	n/a			n/a				n/a		
Graham	00.400			n/a						
Granville Greene	36,430 30,727	64,263	55,316 36,786	n/a n/a				n/a n/a		
Guilford	n/a	42,849	30,760	n/a				n/a		
Halifax	38,747	62,898	51,561	n/a			2	22,431	36,413	28,938
Harnett	50,171	02,000	01,001	11/4				, 101	55, 715	20,000
Haywood	48,842	73,263	71,813	n/a			2	22,899	34,350	29,617
Henderson	n/a			n/a			<del>-</del>	n/a		
Hertford	n/a			n/a				n/a		
Hoke										
Hyde	34,304	50,640	34,304	n/a				n/a		
Iredell	58,442	90,644	77,659	40,782	63,253	56,398		n/a		
Jackson	n/a			36,163	70,903	43,217		n/a		
Johnston	53,816	91,349	70,531	39,546	58,370	53,149	5	26,611	39,278	26,686
Jones	n/a			n/a				n/a		
Lee	45,447	63,626	53,278	34,700	48,580	39,522	2	31,715	44,401	33,727
Lenoir Lincoln	37,814	66,728	52,127	27,416	43,378 49,294	35,972		n/a 26,520	40.450	27,301
Lincoln McDowell	45,656	69,651	45,656	32,312	49,294	33,125	6	26,520	40,458	27,301 30,486
McDowell Macon	43,716 61,677	64,252 92,516	52,668 80,340	n/a			²	21,798	32,042	30,486
Madison	01,077	92,310	45,777	n/a		31,928	2	n/a		29,182
Martin	in/a		40,111	31,098	49,711	35,184	3	n/a		Z9, 18Z
Mecklenburg	83,200	109,200	137,426	39,123	51,349	64,970	34	34 313	45,036	42,891
Mitchell	34,801	49,715	38,144	n/a	01,040	04,070	34 3	34,313 26,447	37,781	29,223

	Solid Waste	Director		Landfill Sup	pervisor		Solid Was	te Truck Driver		
County	Min.	Max.	Actual	Min.	Max.	Actual	No.	Min.	Max.	Avg.
Montgomery	n/a		····	n/a			·····	n/a		<u>-</u>
Moore	39.009	61.244	46.244	32.093	50.386	34.250	3	22.808	35.809	32.637
Nash	n/a	<del></del>		n/a				n/a		
New Hanover	49.442	75,858	63.532	41.621	63.814	42.162		n/a	<del></del>	
Northampton	33,171	58,534	43.522	33,171	58,534	43,522		n/a		
Onslow	62.404	99.847	80.070	36.037	57.659	vacant	1	28.480	45,569	32.822
Orange	80,994	132.071	110.958	44.781	73,020	59,042	14	30,165	49.190	34,510
Pamlico	24,710	43,879	33,141	n/a		55,5.2		22,826	40,146	0.,0.0
Pasquotank	42,622	59,671	58,260	n/a			7	27,032	59,907	36,250
Pender	24,792	39,667	25,412	n/a				n/a	00,007	00,200
Perguimans	n/a			n/a				n/a		
Person	n/a			n/a				n/a		
Pitt	60.807	96.102	66.782	39.875	63.021	40.837	4	28.719	45.389	34.680
Polk	n/a	00,102	55,.52	n/a	00,02	10,001		n/a	1.0,000	0.,000
Randolph	n/a			n/a	<del> </del>			n/a		
Richmond	43.061	62.618	46.167	n/a			7	23.415	37.401	26.990
Robeson	66.992	83.070	75.030	34.356	42.601	41.227		28.139	34.892	31,515
Rockingham	45.498	68,248	vacant	38.108	57.163	39.253	<u>9</u>	n/a	01,002	01,010
Rowan	n/a	00,210	vadani	41,471	66,269	55,267		n/a		
Rutherford				7.1,7.7	00,200	00,207		170		
Sampson										
Scotland	38.760	54.768	43,860	28.296	39.972	36,216		n/a		
Stanly	n/a	01,700	10,000	n/a	00,012	00,210		n/a		
Stokes	30,439	49,566	31,051	21,366	34,824	23,859	3	20,564	33.484	24,388
Surry	48.444	82,524	vacant	n/a	01,021	20,000		n/a	00,101	21,000
Swain	,10,111	02,021	vadant					100		
Fransylvania	55,952	83,928	59,033	31,158	46,737	33,572	3	12.32	19.41	13.57
Tyrrell	n/a			n/a				n/a		
Jnion	65.459	98.188	79.500	47.999	71.998	52.756	5	32,162	48.244	33.785
/ance	n/a		. 0,000	n/a		52,100	1	25,380	44,676	35,748
Vallec Wake	71,600	121,900	98,500	52,100	90,100	75,203		n/a	11,070	00,7 10
Narren Narren	50,381	80,847	61.968	29,457	47,271	31.723		n/a		
Washington	n/a	00,017	51,000	26,892	38,892	31,944		n/a		
Watauga	1174			20,002	00,002	31,311		100		
Vavne	52,320	81,501	75,775	45,196	70,490	48,671	2	23,968	37,382	27,118
Wilkes	40.276	62,428	62.645	34,296	53,159	52.126	<del>-</del>	n/a	01,002	27,110
Wilson	48,852	82,596	61,320	44,508	75,228	51,252	2	27,864	47,040	26,592
/adkin	33,960	50,940	37,045	n/a	10,220	01,202	1	24,478	36,717	33,210
Yancey	n/a	JU,840	37,040	29,276	43,768	33,044		n/a	30,717	33,210
rancey	;II/a			₹29,210	45,700	33,044		II/a	1	



	Landfill E	quipment Operat	or		Solid Wa	ste Site Attendant			Equipme	ent Mechanic		1
County	No.	Min.	Max.	Avg.	No.	Min.	Max.	Avg.	No.	Min.	Max.	Avg.
Montgomery		n/a		<del>-</del>		n/a		<del>-</del>		n/a		<del>-</del>
Moore	2	26,403	41,453	33,171	24	15,438	24,237	17,680		n/a		
Nash	2	27,412	43,859	31,166	38	part-time		\$9.14/hr.		n/a		
New Hanover	7	29,515	45,323	37,519		n/a			1	35,214	54,018	39,603
Northampton		n/a			1	24,753	43,679	31,686	1	30,087	53,092	40,462
Onslow	6	28,480	45,569	34,369	8	19,240	30,785	23,843	5	32,037	51,259	41,688
Orange	7	31,693	51,678	37,923	10	26,011	42,416	28,015	7	34,984	57,043	43,756
Pamlico		n/a				n/a				n/a		
Pasquotank		n/a			2	16,034	22,448	20,325		n/a		
Pender		n/a			2	24,792	39,667	24,916	1	28,700	45,919	29,561
Perguimans		n/a				n/a				n/a		
Person		n/a				n/a				n/a		
Pitt	3	27,402	43,309	31,761	4	22,717	35,902	vacant	3	34,644	60,136	42,642
Polk	1	24,231	39,705	26,094	2	part-time		\$7.43/hr		n/a		
Randolph		n/a			2	23,712	36,504	24,336		n/a		
Richmond	1	23,415	34,049	23,415	1	24,520	35,673	27,572	4	24,520	49,538	32,955
Robeson	5	29,693	40,675	33,748		n/a				31,248	35,426	42,601
Rockingham	6	28,058	42,087	28,484		n/a				n/a		
Rowan	8	26,817	51,821	30,317	11	22,039	34,968	23,795	2	29,589	51,821	30,477
Rutherford												
Sampson												
Scotland	4	23,640	33,396	25,944		n/a			2	32,376	45,756	35,370
Stanly		n/a			18	18,834	28,252	21,460		n/a		
Stokes		n/a			33			\$7.25/hr		n/a		
Surry	4 1	1 27,600	45,216	32,157	45	part-time		\$8.00/hr.	1	28,728	47,328	32,616
	2 1	26,508	43,188	29,742								
Swain												
Transylvania	3	12.32	19.41	15.31	7	10.65	16.97	11.34	1	14.98	22.47	20.25
Tyrrell		n/a			2			17,134		n/a		
Jnion	2	29,409	44,114	32,688	13	9.45	14.18	9.68	1	42,023	63,033	53,164
Vance		n/a				n/a				n/a		
Wake		n/a			5	23,050	38,950	29,661	5	28,900	49,000	42,088
Varren		n/a			1	23,080	37,034	23,080		n/a		
Washington	1	24,060	28,608	26,412		n/a				n/a		
Watauga												······i
Wayne	4	23,968	37,382	27,118	16			\$8.00/hr	2	25,167	39,252	28,474
Nilkes	7	24,868	41.771	29,261		n/a	···			n/a		
Wilson	2	27,864	47,040	28,660				36,900		36,900	62,364	36,900
Yadkin	·····	24,478	36,717	27,250	5	part-time		14,967		n/a	52,001	
Yancey		n/a			20	part-time		1-1,007		n/a		

TABLE VVIII ENVIR	ONIMENTAL LIE	ALTIL OUDEDWO	OD AND ODEOLA	IOT INCOME MAI	NTENANOE OA	OFIMODIVED AND	2 2001AL WORKER	<del></del>	<del></del>						<del></del>	<del></del>
TABLE XXIII. ENVIRO	ONMENTAL HE	ALTH SUPERVIS	OR AND SPECIAL	IST, INCOME MAI	NTENANCE CA	SEWORKER, AND	SOCIAL WORKER									
1/1/13		}														
	Environ	mental Health			Enviror	mental Health			Income	Maintenance						<del>-</del>
	Supervi	isor II			Special	ist I			Casewo				Social	Worker II		
County	No.	Min.	Max.	Avg.	No.	Min.	Max.	Avg.	No.	Min.	Max.	Avg.	No.	Min.	Max.	Avg.
Alamance	1	\$47,611	\$76,180	\$60,660	11	\$36,561	\$58,498	\$46,330	12	\$25,710	\$41,133	\$26,138	17	\$33,480	\$53,568	\$36,090
Alexander	1	39,380	54,286	54,286	2	33,958	46,812	45,684	11	27,871	38,421	32,322	6	32,321	44,555	33,691
Alleghany		n/a				in/a				n/a			11	35,346	53,019	34,486
Anson		n/a			1	34,023	50,225	34,085	1	26,582	39,240	26,581	5	34,023 41,838	50,225 59,118	34,085 45,825
Ashe Avery		n/a n/a				n/a n/a				n/a n/a			3	n/a	39,110	40,020
Beaufort		49,354	69,095	59,224	3	39,417	55,184	40,703		n/a			14	35,158	49,222	39,384
Bertie		n/a	00,000	00,224		n/a	50,104	10,700	1	26,911	39,726	26,911	5	34,644	51,142	36,319
Bladen		35,919	45,503	40,715	2	33,419	42,331	37,132		n/a		20,011	13	33,419	42,331	33,848
Brunswick	1	62,832	100,532	80,387	6	43,124	68,998	56,373		n/a			4	39,540	63,263	47,503
Buncombe	2	49,792	76,189	64,225	15	38,265	58,498	47,732	3	29,379	44,939	36,631	19	38,265	58,498	48,848
Burke	1	43,778	67,857	47,441	4	34,301	53,166	39,434	7	24,376	37,785	24,572	12 24	32,667	50,634	33,017
Cabarrus		n/a				n/a			1	29,337	45,301	29,337	24	37,422	57,800	46,698
Caldwell																
Camden		n/a				n/a				n/a				n/a		
Carteret		n/a			8	34,213	54,742	37,937		n/a			13	34,213	54,742	36,691
Caswell																
Catawba	2	46,087	71,513	58,303	8	37,915	58,834	48,180	64	29,707	46,088	32,094	19	36,115	56,024	40,934
Charles		n/a	EE 245	40.750	3	n/a	E0 541	42.702		n/a			7	35,078	54,371	39,329
Cherokee Chowan	<del> </del>	34,340 n/a	55,315	48,752	3	31,811 n/a	50,541	42,703	2	n/a 25,587	45,414	25,567	1	31,811 34,061	50,541 60,633	35,847 41,255
Clay	1	illa		44,421	1	iva		45,807		n/a	70,414	20,007		J-7,00 I	00,000	33,367
Cleveland		n/a		127,74	4	35,484	55,380	42,792	8	25,590	39,906	25,590	9	35,484	55,380	:40,836
Columbus	1	30,041	60,941	54,412	2	27,264	55,259	36,842		n/a	55,500	20,000	3	27,264	55,259	33,869
Craven	1	44,534	89,980	51,262	7	38,695	78,172	42,029	5	29,204	59,008	31,531	22	36,924	74,592	33,480
Cumberland	1	42,399	71,357	61,581	11	37,025	62,313	43,968	81	28,087	47,271	29,515	63	37,025	62,313	40,519
Currituck		n/a				n/a				n/a				40,655	56,263	44,817
Dare	1	49,735	79,576	63,432	5	37,326	59,723	41,165	5	26,706	42,728	30,599	6	35,583	56,932	40,336
Davidson	1	55,695	83,543	55,695	1 4	37,734	56,600	46,626	5	26,884	40,325	26,884	11	35,925	53,888	40,242
Davie	1	40,758	63,208	49,430	3	35,209	54,601	42,080		n/a			1 8	35,209	54,001	44,834
Duplin	1	36,064	64,042	53,589	3	32,023	56,868	39,037	30	24,268	43,099	26,397		30,779	54,660	33,755
Durham	2	46,687	80,374	70,570	9	36,472	62,791	44,640		n/a			80	36,472	62,791	45,568
Edgecombe	0	35,755	61,962		3	30,887	53,525	38,667	0	23,048	39,941		18	30,887	53,525	34,318
Forsyth	4	44,762	72,738	59,738	18	38,634	55,805	44,439	114	27,685	44,988	30,171	73	37,075	60,247	43,742
Franklin		n/a			2	37,329	53,326	48,140	5	28,337	40,483	27,939	11	37,329	53,326	40,762
Gaston	2	44,772 n/a	69,399	62,920	10	39,319 n/a	60,947	53,319	78 2	31,326 25,990	48,557 33,665	35,969	35	35,670 37,419	55,290	44,092
Gates Graham		il/a				:IVa		}	<del>-</del>	25,990	33,000	26,120		37,419	48,466	38,171
Granville		n/a				n/a			1	22,356	39,437	22,914	4	29,963	52,854	40,843
Greene		37,258	51,994	42,657		n/a			13	23,045	35,340	26,483	15	29,280	42,849	34,658
Guilford		50,178	85,303	66,837	17	37,444	63,655	46,799	152	33,963	57,737	35,415	38	39,316	66,837	44,765
Halifax	1	42,795	69,470	68,513	3	31,763	51,561	46,156	3	23,574	38,268	29,693	19	31,763	51,561	38,097
Harnett																
Haywood	1	48,842	73,263	66,015	7	37,505	56,259	44,526	29	28,539	42,808	26,083	2 10	34,345	51,518	39,098
Henderson		n/a			6	38,240	59,300	48,471	10	26,891	41,652	26,986	19	34,008	52,709	38,351
Hertford		n/a				n/a				n/a				n/a		
Hoke									I							
Hyde	1	40,597	59,929	52,073	1	31,323	48,550	31,323	8	24,330	44,631	28,733	3	27,792	48,550	37,550
Iredell	1	42,658	66,163	48,323	11	37,274	57,812	61,426		n/a			20	35,635	55,693	43,444
Jackson		n/a	<u>-</u>		6	36,163	70,903	40,549	2	26,985	52,909	28,688	5	34,440	67,527	39,145
Johnston	1	43,184	73,302	56,909	7	37,841	55,855	43,707	22	29,061	42,893	28,057	12	37,841	73,302	46,544
Jones		n/a	76 460	71.070		part time	GG EF4	\$27.63/hr		n/a	42.440	31 002	5 7	32,807	41,424	33,418
Lee		54,406	76,169 63,733	71,978 48,573		47,539 31,468	66,554 55,529	55,008	6 5	30,320	42,448 44,134	31,093	8	39,712 30,055	55,596	42,375
Lenoir Lincoln	1 4	36,117 45,656	69,651	48,573 58,532	4	35,666	55,529 54,411	35,603 37,748	5 25	25,010 29,273	44,134 44,658	25,010 30,592	4	35,666	53,036 54,411	39,573 36,804
McDowell		45,656 n/a	1 60,60	00,032		:n/a	04,411	31,140	3	26,592	39,098	26,592	5	21,798	32,042	23,778
Macon		n/a				n/a				n/a	35,080	20,082		n/o	JZ,U4Z	25,110
Madison	1	32,981	48,446	45,838		:n/a		-	4	23,548	34,560	23,783	7	29,336	42,547	31,777
Martin		n/a	,			n/a			2	23,870	38,162	23,870	6	31,098	49,711	31,360
Mecklenburg	11	51,236	67,247	66,522	60	39,123	51,349	47,662	238	31,019	40,713	34,187	245	43,731	57,397	50,452
Mitchell	·	n/a			<del></del>	n/a			7	28,494	40,707	31,549	5	33,334	47,620	36,847
Montgomery	1	32,028	53,916	vacant	3	29,520	49,680	37,824	3	23,304	39,264	23,304	6	29,520	49,680	35,522
Moore		n/a			3 6 6	43,008	67,522	53,074		n/a			9	37,152	58,329	37,682
Nash		n/a n/a			6	38,869	62,190	49,052		n/a			25	35,390	56,624	42,553
New Hanover					11	38,065	58,344	45,202	63	32,718	50,232	34,070	19	49,442	75,858	52,419
Northampton	1	40,320	71,148	59,853	1	34,830	61,461	40,391	21	27,290	48,156	30,948	8 23	33,171	58,534	37,362
Onslow	2	40,537	64,859	54,550	9 8 2	36,037	57,659	46,046	4 5	26,332	42,131	26,795	23	36,037	57,659	37,601
Orange	2	57,323	93,470	71,613	8	40,570	66,151	51,516	5	31,693	51,678	33,673	35	38,615	62,965	43,060
Pamlico	1	36,385	64,614	55,120	2	33,000	56,546	41,764	2	23,284	41,347	23,284	3	28,507	50,624	29,953
Pasquotank	1	n/a			1.1	n/a		{	8	23,631	33,083	25,411	8	32,493	45,491	38,992

	Enviror	mental Health			Environ	mental Health			Income	Maintenance						
	Superv	isor II			Special	st I			Casewo	rker I			Social	Worker II		
ounty	No.	Min.	Max.	Avg.	No.	Min.	Max.	Avg.	No.	Min.	Max.	Avg.	No.	Min.	Max.	Avg.
Pender	1	42,402	67,844	58,000	1	36,629	58,606	47,616	3	27,333	43,733	26,267	9	36,629	58,606	38,243
Perguimans		n/a				:n/a			1	24,781	37,528	24,781	1	32,271	48,871	34,732
Person	1	44,065	68,301	68,124	1	37,523	58,161	39,359		n/a			7	34,625	53,669	37,026
Pitt	2	48,098	76,022	59,761	:6	41,789	66,048	48,541	3	28,719	45,389	30,603	28	38,048	60,136	43,396
Polk		n/a				n/a			8	24,231	39,705	27,985	2 1	26,716	43,777	31,719
Randolph	2	49,275	75,878	53,258	111	36,774	56,618	45,490		n/a		1	12	36,774	56,618	40,855
Richmond	1	39,188	57,033	55,695	2	34,049	49,538	46,721	2	25,697	37,401	25,697	11	34,049	49,538	36,269
Robeson	1	46,788	58,018	58,018	:6	37,464	46,456	44,958	89	28,139	34,892	31,515	34	37,464	46,456	41,960
Rockingham	1	n/a			5	36,108	57,163	44,509		n/a			13	34,976	52,464	38,543
Rowan	1	48,380	76,800	62,789	6	36,016	57,182	44,799		n/a			16	34,293	54,437	39,569
Rutherford	· · · · · · · · · · · · · · · · · · ·															
Sampson																
Scotland	2	37,056	52,356	46,854	1	33,864	47,856	35,580	2	25,860	36,540	26,144	8	33,864	47,856	36,075
Stanly	1	38,677	58,017	56,316	3	33,796	50,695	40,170	1	24,668	37,000	29,530	11	32,310	48,465	36,253
Stokes	1	38,515	62,716	50,386	2	34,240	55,755	41,365		n/a			6	27,060	44,063	30,843
Surry	2	38,796	65,208	52,746	5	34,020	56,892	43,522	36	27,600	45,216	31,205	22	32,616	54,300	37,398
Swain																
Transylvania	1	46,030	69,056	60,629	: 3	18.21	27.31	40,450.00	7 1	n/a			2	18.21	27.31	39,547
Tyrrell .	(	n/a				n/a			1			23,668	2			29,938
Jnion	3	45,905	68,857	59,584	10	40,176	60,264	46,840	1	29,409	44,114	31,483	16	36,762	55,142	42,558
/ance		n/a				in/a			3	25,380	40,608	25,380	5	33,048	52,884	33,806
Vake	5	48,100	82,000	68,401	21	37,000	63,000	45,628	195	28,700	49,000	36,871	58	32,750	55,750	42,323
Varren	1	43,521	69,840	44,660	2	37,597	60,334	37,597	0	25446	40832	vacant	7	35,806	57,459	37,336
Vashington	1	n/a	1			n/a			13	27,862	38,297	27,568	7	33,918	46,517	31,448
Vatauga												i				
Vayne	1	39,042	60,892	49,976	5	33,726	52,601	40,090	12	25,167	39,252	27,747	21	33,726	52,601	36,319
Vilkes	1	38,690	59,970	62,172	6	34,296	53,159	45,585		n/a			4	31,647	49,053	34,866
Vilson	1	40,524	68,496	54,480	4	35,220	59,556	39,063	53	29,208	49,344	31,091	24	35,220	59,556	38.225
'adkin	1	39,073	58,610	54,788	1	33,960	50,940	33,059	22	25,643	38,465	34,473	19	33,960	50,940	44,328
/ancey		n/a				n/a				n/a				n/a		
. Reports Environm	nental Health Su	pervisor III														
. Reports Income N	Maintenance Cas											:				

TABLE XXIV. OFFICE AS	TIANTE	DDOCESSING A	SCICTANT DIIRI I	LEVI AN MINDSE D	HASICI	AN EYTENDED NI	ITPITIONIST	-:			3	····		· · · · · · · · · · · · · · · · · · ·	<del></del>	<del></del> {	
1/1/13	SISTANT/	PROCESSING A	3313 IANI, FUBLIC	S REALIN NURSE, F	HISICIA	AN EXTENDER, NO	TRITIONIST										
							·							·			
	Office	Assistant III/Prod	cessing Assistant	III	Public	Health Nurse II			Physi	cian Extender	T T		Nutriti	onist I			
County	No.	Min.	Max.	Avg.	No.	Min.	Max.	Avg.	No.	Min.	Max.	Avg.	No.	Min.	Max.	Avg.	
Alamance	35	\$22,530	\$36,045	\$26,123	9	\$43,599	\$69,758	\$55,853	3	\$59,333	\$94,932	\$83,448	4	\$32,037	\$51,261	\$42,000	
Alexander	2	19,725	27,192	25,612	9 5	41,375	57,035	47,566	1	71,228	98,189	76,705	1	26,529	36,570	30,765	
Alleghany		n/a			1	n/a				n/a				n/a			
Anson	8	22,549	33,286	22,668	2	41,794	61,696	46,386		n/a				n/a			
Ashe	7	27,255	338,511	27,452		n/a		-		n/a				n/a			
Avery	1	22,095	30,811	22,095		n/a				n/a				n/a		1	
Beaufort	5	23,803	33,323	26,614	4	43,675	61,146	42,803		n/a				n/a			
Bertie	4	22,741	33,570	23,035		n/a				n/a				n/a			
Bladen	8	20,898	28,057	26,751	12	39,678	50,261	44,287		n/a			1	29,663	38,232	33,419	
Brunswick	16	21,621	34,594	24,592	2	48,499	77,598	57,236		n/a			2	32,373	51,797	36,627	
Buncombe	22	24,616	37,708	29,961	39	47,671	72,875	58,423	3	84,600	108,300	86,111	1 3	32,061	49,028	34,178	
Burke	4	22,109	34,270	23,531	6	37,815	58,616	43,200		n/a			4	31,110	48,223	27,206	
Cabarrus		n/a				n/a				n/a				n/a			
Caldwell												1					
Camden		n/a		}		n/a	{			n/a			1 1	n/a			
Carteret	4	19,800	31,680	24,593	4	43,252	69,203	48,760		n/a				n/a			
Caswell													Т				
Catawba		n/a		1	30	43,894	68,103	48,963	2			76,356	4	34,402	53,352	42,725	
Chatham		n/a			9	44,771	69,395	52,310		n/a			L	n/a			
Cherokee	8	22,187	33,659	28,124	4	38,669	63,271	44,600	2	52,335	87,270	70,700		n/a			
Chowan	2	21,169	37,485	21,169		n/a				n/a				n/a			
Clay	1			23,088	2			53,070		n/a		1	1			28,159	
Cleveland	43	22,236	34,680	24,414	41	42,792	66,798	49,260		n/a				n/a			
Columbus	12	17,006	33,756	22,994	4	34,757	70,591	50,988	2	48,895	99,534	62,504	1	22,527	45,052	25,500	
Craven	23	24,212	48,916	27,072	27	44,534	89,980	46,645	5	67,919	137,212	80,049	5	36,924	74,592	38,492	
Cumberland	99	23,443	39,455	24,927	31	46,394	78,081	44,057		n/a			10	30,805	51,845	31,600	2
Currituck		n/a				n/a		-		n/a				n/a			
Dare	6	22,054	35,287	24,793	17	41,074	65,718	43,456	2	63,175	101,080	73,998	2	32,336	51,739	37,651	
Davidson	40	23,146	34,720	27,141	20	45,811	68,715	53,306	1	71,006	106,509	79,478	1 6	34,237	51,356	40,058	2
Davie	5	22,695	35,197	26,719	6	44,936	69,686	64,389	1	63,230	98,055	76,680		n/a			
Duplin	2	20,714	36,783	29,467	8	37,520	66,631	42,981	1	53,589	95,163	78,067	1	37,520	66,631	47,584	2
Durham	57 9	23,384	40,261	30,379	37	46,687	80,374	62,500	2	54,143	93,210	68,776		n/a			
Edgecombe	9	19,910	34,503	21,650	12	39,420	68,313	43,800		n/a				n/a			
Forsyth	7	32,308	52,501	40,346	11	50,918	73,548	56,826	3	64,767	93,552	75,449	13	34,212	55,595	41,477	
Franklin	16	23,582	33,688	26,454	12	46,963	67,090	53,733		n/a			1	31,064	44,379	37,302	
Gaston		n/a			18	41,957	65,036	50,553	1	54,401	84,325	66,457	6	31,326	48,557	34,408	
Gates	n/a					n/a				n/a				n/a			
Graham								-						1			
Granville	5	21,289	37,555	30,946	7	n/a				n/a				n/a			
Greene	3	19,033	26,485	19,627	4	37,258	57,294	46,600	1	49,796	69,550	63,254	1	25,361	35,340	29,016	
Guilford		n/a			18	50,178	85,303	56,228	11	74,136	126,031	79,822	5	35,661	60,623	35,929	
Halifax	10	19,354	31,370	23,480			(	42,636		n/a				n/a			
Harnett																	
Haywood		n/a			14	42,799	64,200	40,385	1	63,606	95,411		1 1	32,866	49,299	33,523	
Henderson	18	22,971	35,627	25,392	19	44,753	69,381	49,414		n/a				31,434	48,750		
Hertford		n/a		<u> </u>	1	n/a				n/a n/a				n/a			
Hoke	25	22,858	32,298	24,016	4	45,258	63,949	47,549						n/a			
Hyde		n/a			6	40,597	59,929	45,576		n/a				n/a			
Iredell	17	22,728	35,251	27,079	3	44,620	69,207	46,618	2	66,883	103,737	50,799	1 4	25,459	44,140	33,125	
Jackson	15	24,476	47,990	29,619	4	41,863	82,079	49,119		n/a				n/a			
Johnston		n/a			12	43,184	73,302	46,544		n/a			0	30,366	44,824		
Jones		n/a		1	4	47,446	60,358	47,446		n/a			L	n/a			
Lee	7	25,329	35,460	26,292	2	49,726	69,616	50,469		n/a n/a			2	33,174	46,444	34,169	
Lenoir	8	18,986	33,503	20,446	2	37,814	66,728	39,729						n/a			
Lincoln		n/a			8	39,369	60,060	49,587	1	82,579	125,980	125,979	2	35,666	54,411	37,023	
McDowell	5	21,798	32,042	237,788		n/a				n/a				n/a			
Macon		n/a		1	]	n/a	1			n/a				n/a			
Madison	6	20,487	29,559	23,816	6	35,637	50,584	37,697		n/a				n/a		}	
Martin	2	20,038	32,032	21,077		n/a				n/a				n/a			
Mecklenburg	135	29,919	39,269	38,970	12	46,960	61,635	56,501	1	59,778	78,459	96,000	1	39,123	51,349	55,925	
Mitchell	4	23,421	33,459	25,644	1	n/a	1	:		n/a			7	n/a			
Montgomery	8	20,280	34,164	24,599	7	36,312	61,092	43,089		n/a			1	25,176	42,408	27,240	
Moore	12	21,723	34,105	26,724	4	47,416	74,443	50,577		n/a			T	n/a			
Nash	17	23,119	36,900	28,287	17	44,739	71,582	50,615	2	62,118	99,389	66,574	3	29,848	47,757	37,037	
New Hanover		n/a			11	50,918	78,146	56,593	2	58,675	89,977	74,639	3	38,085	58,344	42,016	
Northampton	4	20,364	35,935	24,510	16	42,335	74,706	46,027	1	65,676	115,893	vacant	1	31,591	55,747	48,069	
Onslow		22,509	36,014	24,562	3	42,158	67,453	43,719		n/a		<del></del>	5	30,804	49,287	30,894	
Orange	29 30	28,712	46,818	33,298	7	47,048	76,715	54,632	4	63,272	103,173	76,297		n/a			
Pamlico		n/a		· [	2	46,438	71,238	46,438	1	54,285	100,239	vacant	+	n/a			

	Office	Assistant III/I	Processing Assist	tant III	Public	c Health Nurse I	II .	:	Physi	cian Extender I		1	Nut	ritionist I		1	
County	No.	Min.	Max.	Avg.	No.	Min.	Max.	Avg.	No.	Min.	Max.	Avg.	No.	Min.	Max.	Avg.	
Pasquotank		n/a		}		n/a				n/a				n/a		}	
Pender	8	22,487	35,979	26,060	5	42,402	67,844	44,782	1	62,648	100,236	65,780	1	34,885	55,815	40,000	2
Perquimans	2	20,780	31,470	21,561		n/a				n/a		1		n/a			
Person	11	23,167	35,909	25,104	5	44,065	68,301	47,815		n/a				n/a			
Pitt		n/a			5	48,098	76,022	53,955		n/a			4	31,540	49,855	38,763	
Polk	3	18,986	34,300	23,848		n/a			7	n/a				n/a			
Randolph	36	22,568	34,757	24,996	11	44,699	68,827	51,066		n/a				n/a			
Richmond	14	22,306	32,494	23,118	9	43,061	62,618	51,405		n/a				n/a			
Robeson		21,923	27,185	24,554	30	46,236	56,090	50,662		n/a			(1)	31,248	38,747	31,246	
Rockingham	17	24,569	36,854	27,356	8	45,498	68,248	49,521		n/a				n/a			
Rowan	1	n/a			6	46,057	73,114	52,818	2	71,696	113,816	82,706		n/a			
Rutherford																	
Sampson																	
Scotland	3	21,600	30,528	22,140	1	42,408	59,928	43,464		n/a		1	1	28,296	39,972	30,468	
Stanly	12	21,555	31,188	27,885	7	42,318	63,477	45,984		n/a			1	30,921	46,333	33,160	
Stokes		n/a			7	32,923	53,610	40,994	2	57,013	92,836	65,307	1 2	28,143	45,826	33,000	2
Surry	27	21,612	34,776	25,169	17	42,228	71,664	47,844	1	50,724	86,448	62,280	2	31,320	51,864	39,474	2
Swain		1															
Transylvania	:5	11.18	16.77	24,154	7	43,846	65,769	44,773		n/a			2	31,158	46,737	44,266	
Tyrrell		n/a				n/a				n/a				n/a			
Union	30	23,543	35,314	27,557	9	47,999	71,998	56,723		n/a			2	32,162	48,244	34,373	
Vance	:3	21,288	34,056	23,972		n/a				n/a				n/a			
Wake		n/a			121	41,050	72,200	56,786	14	59,500	101,500	79,018	15	32,750	55,750	46,715	
Warren	14	19,938	31,994	21,754	8	39,476	63,348	40,929		n/a			1	28,053	45,019	vacant	
Washington		n/a				n/a				n/a				n/a			
Watauga																	
Wayne	28	20,705	32,292	21,223	9	43,044	67,133	45,354		n/a			1	30,590	47,710	32,150	
Wilkes		n/a			6	38,690	59,970	53,598		n/a				n/a			
Wilson	21	22,056	37,272	24,375	31	44,508	75,228	48,972	1	67,812	114,672	82,308	4	33,588	56,808	36,978	2
Yadkin	10	21,258	31,887	26,570	4	42,915	64,373	49,454	1	59,603	89,405	78,723		n/a			
Yancey		n/a				n/a				n/a				n/a			
Reports Physician Ex	ender II																
Reports Nutritionist II																	

TABLE XXV. PUBLIC HE	ALTH ED	UCATOR, FO	REIGN LANG	UAGE INTERPR	RETER, BUS	SINESS OFFI	CER. MEDICAL	RECORDS ASS	SISTANT.	AND SUBSTA	NCE ABUSE C	OUNSELOR	1	}			11			
1/1/13	1																			1
		}																	3	
<u></u>		Health Educa				ın Language				ess Officer I				Records As				ance Abuse C		
County		Min.	Max.	Avg.	No.	Min.	Max.	Avg.	No.	Min.	Max.	Avg.		Min.	Max.	Avg.	No.	Min.	Max.	Avg.
Alamance		\$34,986	\$55,979	\$36,732	1 1	\$24,601	\$39,363	\$28,368	1	\$43,599	\$69,758	\$66,192		n/a				n/a		
Allexander		n/a	{			32,321	44,555	34,806	ļķ	n/a				n/a				n/a	}	
Alleghany		n/a				in/a				n/a				n/a			+	n/a		
Anson Ashe		n/a n/a				n/a n/a			<del>  </del>	n/a n/a				n/a			+	n/a n/a		
Avery		n/a	{			:n/a			<del></del>	n/a				n/a n/a				n/a	}	
Beaufort		n/a	}		3	28,061	39,285	28,336	1	49,354	69,095	49,345	1	23,803	33,323	25,706		n/a	{	
Bertie		n/a				:n/a		20,000	·	n/a		140,040		n/a	00,020	20,700		n/a		
Bladen		28,411	35,987	29,042	2	24,655	31,229	26,709	<del>  </del>	n/a				n/a				n/a		+
Brunswick		32,373	51,797	39,520	1	26,997	43,196	32,875	<del></del>	:n/a				26,997	43,196	31,410		n/a	{	
Buncombe		38,265	58,498	46,356	1 4	28,098	42,959	35,479	1 1	52,074	79,590	71,171	4	n/a				n/a		
Burke		26,875	41,656	27,206	3	26,875	41,656	28,171	<del>  </del>	:n/a				n/a			+	n/a		
Cabarrus	}	n/a			·	n/a		20,111	<del>  </del>	n/a				n/a				n/a	{	
Caldwell		100	{						† <del>-</del>					100						
Camden		n/a			++	n/a		+		in/a				n/a	+		++	n/a		+
Carteret		28,224	45,160	30,095	1	28,224	45,160	27,808		n/a			/	n/a			<del></del>	n/a		
Caswell									<del> </del>											
Catawba	3	34,402	53,352	43,678	4	28,285	43,894	32,046	3	48,399	75,093	54,642		n/a	+		+-+	n/a		+
Chatham		n/a	70,002		5	26,175	40,572	28,085	<del></del>	n/a		<del></del>		n/a			- <del>  </del>	n/a		-
Cherokee		27408	42577	27408	++	n/a			1	41,952	69,342	45,900		n/a	+		+	n/a		+
Chowan		n/a			+-+	n/a			† <del> </del>	n/a				n/a			+	n/a	{	
Clay		n/a			+	:n/a		†	11	n/a			1			31,901	+	n/a		+
Cleveland		29,424	45,942	30,622	++	n/a		1		n/a		+		n/a			++	n/a		+
Columbus		n/a			1 1	19,562	38,988	22,206	† <u>†</u>	n/a				n/a				n/a	}	
Craven		35,229	71,178	37,365	2	32,074	64,805	34,019	1	48,918	98,822	71,178		n/a				n/a		
Cumberland		30,805	51,845	31,840	2	26,812	45,125	27,348	<del>  </del>	n/a				23,443	39,455		+	n/a		-
Currituck		n/a			<del>-</del>	:n/a			1-1	n/a				n/a			<del></del>	n/a		-
Dare		32,336	51,739	34,138	3	28,013	44,821	29,983	1-1	n/a				n/a				n/a		
Davidson		35,925	53,888	36,004	2	29,657	44,485	30,481	1	in/a				n/a			1-1	n/a		
Davie		31,935	49,525	31,933	1	25,022	38,805	29,895	1	35,209	54,601	45,875		n/a				n/a		
Duplin		26,270	46,653	30,176	7	23,327	41,425	24,860	1	n/a			3	20,714	36,783	22,795		n/a		
Durham		34,714	59,763	46,490	7	27,119	46,687	32,247	1	54,143	93,210	80,000		n/a			2	29,933	51,534	41,600
Edgecombe	d	25,411	44,035		2	21,951	38,039	23,475	1-1	n/a				n/a			1-1-	n/a		
Forsyth		31,232	50,752	33,299	8	25,707	41,774	31,265	4	51,404	83,532	56,878		n/a	+		<del></del>	n/a		+
Franklin		n/a			1-1	n/a			1	49,170	70,243	52,985		n/a			+	n/a		
Gaston		35,670	55,290	38,791	3	27,510	42,643	36,866	1	59,967	92,952	74,594	33	21,918	33,974	26,655	7-7	n/a		
Gates		n/a			+	n/a				:n/a				n/a			<del></del>	n/a		
Graham		1									···									
Granville		n/a	{			n/a			1	34,686	61,186	46,607		n/a				n/a		
Greene		n/a			4	19,033	30,594	22,631		n/a				n/a			1	n/a	{	
Guilford	12	35,661	60,623	40,007	13	29,338	49,875	32,975	2	55,322	94,047	78,908		n/a			24	37,444	63,655	51,828
Halifax	1	30,223	49,061	32,561	1 1	24,775	40,218	26,038		n/a				n/a				n/a		
Harnett		1								1				1			1			
Haywood	3	31,450	47,177	39,158	3	25,008	37,512	25,511	1	42,799	64,200	56,000		n/a				n/a		
Henderson		n/a			5	23,888	37,031	28,583		n/a				n/a				n/a		
Hertford		n/a				n/a				n/a				n/a				n/a		
Hoke								1										1		
Hyde		37,319	55,090	39,931		n/a				n/a				n/a				n/a		1
Iredell		31,137	48,294	34,403	4	28,459	44,140	29,967	2	44,620	69,207	56,419	4	n/a				n/a		
Jackson	1	32,800	64,311	32,800	1	32,800	64,311	32,800		n/a				n/a				n/a		
Johnston		30,366	44,824		2	25,466	37,588	26,288	L.L	:n/a			0	24,367	35,967		0	31,734	46,840	
Jones		35,930	45,246	35,930		n/a			Ш	n/a				n/a				n/a		
Lee		n/a			2	28,988	40,582	32,014	1	n/a				n/a				n/a		
Lenoir		n/a			5	21,791	38,452	23,711		n/a				n/a				n/a		
Lincoln	2	35,666	54,411	36,115		n/a		1		n/a			7	26,500	40,458	27,091		n/a		
McDowell		n/a				n/a				n/a				n/a				n/a		.1
Macon		n/a				n/a				n/a				n/a				n/a		
Madison		n/a				n/a				n/a				n/a			1.1	n/a	1	
Martin		n/a				n/a				n/a				n/a				n/a		
Mecklenburg		n/a	}			:n/a			3	59,784	78,467	95,146		n/a			21	34,726	45,577	44,111
Mitchell		n/a				n/a		1		n/a				n/a				n/a		
Montgomery		25,176	42,408	27,924	1	22,392	37,728	26,664		n/a				n/a				n/a		1
Moore		n/a			1	n/a		1		n/a				n/a			1.1	n/a		
Nash		n/a			3	26,269	42,030	33,168	1	44,739	71,582	55,287	7	n/a				n/a		
New Hanover		38,085	58,344	38,272	4	29,515	45,323	31,840	4	52,267	80,167	61,655		n/a			.1	n/a		
Northampton		n/a				n/a		1		n/a			1	n/a				n/a	1	
Onslow		n/a n/a				n/a				n/a				n/a n/a				n/a n/a		
Orange		n/a			2	34,984	57,043	37,230	2	51,931	84,680	64,624		n/a				n/a	}	
Pamlico	7	n/a			T	:n/a		1	1 1	n/a			-1	n/a	1		; }	n/a	}	


	Public	Health Edu	cator I	1	Forei	gn Language	Interpreter II		Busi	ness Officer I			Medic	al Records	Assistant III		Subst	ance Abuse	Counselor I	
County	No.	Min.	Max.	Avg.	No.	Min.	Max.	Avg.	No.	Min.	Max.	Avg.	No.	Min.	Max.	Avg.	No.	Min.	Max.	Avg.
Pasquotank	}	n/a	}		1	26,163	36,628	29,155		n/a	1			n/a				n/a		
Pender		n/a				n/a				n/a				n/a			1	n/a	}	
Perquimans	3	n/a	}			:n/a				n/a				n/a				n/a		
Person		n/a			1	29,484	45,700	30,960		n/a				n/a		1		n/a		
Pitt		n/a			6	31,540	49,855	32,131	1	50,408	76,669	66.048	- 31	23.808	37.626	vacant		n/a		
Polk	}	n/a			1	24,231	39,705	27,415		n/a				n/a				n/a		
Randolph		n/a			3	27,435	42,245	29,037	1	51,730	79,685	85,467		n/a				n/a		
Richmond		n/a				n/a				n/a			1	22,306	32,494	28,232		n/a		
Robeson	1	31,248	36,747	31,248	9	26,585	32,965	29,776		n/a			1	21,923	27,185	24,554		n/a	}	
Rockingham		n/a	}		4	25,692	38,538	31,407		:n/a				n/a				n/a	}	
Rowan	2	34,293	54,437	43,973	4	25,530	40,527	27,661		n/a				n/a				n/a		
Rutherford														1				1		
Sampson														1			***			
Scotland		n/a				:n/a				n/a			1	21,600	30,528	22,140		n/a		
Stanly		n/a			1	23,583	35,374	26,988		:n/a				n/a				n/a		
Stokes	1	25,019	40.739	25,019		n/a				n/a			1	19,773	32 197	:22 955	2	n/a		
Surry	2	32,616	54,300	35,154	7	24,492	39,588	26,446		n/a			2	21,612	34,776	26,778		n/a	}	
Swain																	11			
Fransylvania		n/a				n/a				n/a				n/a			1	n/a		
Tyrrell		n/a				n/a				n/a				n/a				n/a	}	
Jnion	1	30,759	46,138	45,442	11	28,113	48,244	34,373	1	45,905	68,857	58,807		n/a				n/a		
/ance		n/a				n/a			1	43,044	68,856	53,460		n/a		····		n/a		
Vake	17	32,750	55,750	45,173	10	25,500	43,100	33,667	7	52,900	90,100	72,405		n/a			7	32,750	55,750	46,066
Warren	1	28,053	45,019	28,053	1	28,053	37,034	23,080		n/a				n/a				n/a		
		n/a				:n/a		1		n/a	1			n/a		İ		n/a		
Vatauga		1						1	11			1		1			111	1		
Vayne	3	30,590	47,710	35,127	4	23,968	37,382	25,113	1	45,196	70,490	46,354		n/a				n/a		
	1	26,949	41,771	34,406	1	23,889	37,028	29,604		n/a				n/a			1	n/a	}	
Vilson	1	35,220	59,556	38,880	4	29,208	49,344	32,838	1	48,852	82,596	76,174		n/a				n/a		
Yadkin		n/a			4	24,478	42,239	27,512	1	33,960	50,940	38,375		n/a		<del>-</del>		n/a		
Yancey		n/a				n/a				n/a				n/a			1	n/a		
1. Reports Public He	alth Educator	 r II																-}		
2. Reports Medical F			}											-{					{	

								·			
	County Eng	ineer		Custodian				Grounds	Maintenance Worker		
County	Min.	Max.	Avg.	No.	Min.	Max.	Avg.	No.	Min.	Max.	Avg.
lamance	n/a			1	\$20,630	\$33,008	\$20,630	†	n/a		- F
Jexander	n/a			2			\$9.48/hr,	1	20,724	28,568	25,250
lleghany	n/a			1	18,744	28,117	18,744	<del>  </del>	n/a		
nson	n/a				n/a			1	24,483	36,141	26,010
she	n/a			2	25,874	36,560	26,625	<del>  </del>	n/a		
								÷		{	
very	n/a 80,586			2	20,428 n/a	28,487	20,837		n/a n/a		
Beaufort		110,604	vacant							05.040	00.740
Bertie	n/a			<u>Z</u>	20,043	29,587	22,628	3	23,718	35,013	23,718
lladen	n/a	00.407	07.000	//	19,646	24,884	20,520	<u> </u>	24,655	31,229	29,038
srunswick	53,873	86,197	87,639	15	19,830	34,594	26,148	1	23,414	37,462	25,700
Buncombe	in/a				n/a				n/a		
Burke	64,683	100,259	83,388		n/a			3	21,057	32,639	22,138
Cabarrus	n/a			17	22,978	35,477	24,650	7	24,152	37,251	29,548
Caldwell											
Camden	n/a	}			21,634	32,452	22,716		25,044	37,567	27,992
Carteret	57,319	91,710	90,809		n/a				n/a		
Caswell											
Catawba	58,834	91,284	74,249		n/a				n/a		
hatham	80,400	124,620	97,920	9	24,929	38,639	26,311		n/a	1	
Cherokee	n/a	[		4	17,971	26,083	20,134		n/a		
Chowan	n/a			4	17,537	30,956	21,169		n/a		
Clay	n/a			4			21,115	2			29,945
Cleveland	n/a			4	17,604	27,456	19,782		n/a		
Columbus	in/a		1	7	20,502	40,910	19,718		n/a		
raven	n/a			3	20,067	40,552	25,040	1	25,374	51,262	29,204
Cumberland	66,713	112,278	107,100	23	21,433	36,071	21,980	8	26,812	45,125	27,877
Currituck			106,387	4	22,440	30,757	25,010	2	24,261	33,308	25,712
are	n/a			5	21,025	33,639	28,606	4	23,136	37,017	29,899
Davidson	n/a			5	18,083	27,125	20,960	2	19,047	28,571	20,976
Davie	n/a				n/a				n/a		
Ouplin	n/a			6	18,394	32,664	20,338	2	23,327	41,425	26,564
Durham	76,502	131,706	128,329		n/a	02,00.		16	25,811	44,439	29,662
dgecombe	n/a		.20,020	6	17,199	29,805	18,366	<del>  -</del>	n/a	1.1,100	
orsyth	n/a			44	18,640	30,290	18,576	29	20,818	33,830	20,335
ranklin	n/a			9	20,546	29,352	22,674	÷	n/a	00,000	20,000
Saston	63,990	99,188	80,900	<del> </del> 5	n/a	20,002	22,014	7	22,641	36,095	27,446
Sates	n/a	33,100	00,000		20,775	26,910	24,850	÷	20,775	26,910	20,983
Braham	11/a				20,773	20,310	24,000	<del>  </del>	20,113	20,910	20,903
Granville	n/a				2/2				18,397	32,451	29,318
Greene					n/a n/a			3	n/a	32,431	29,310
Guilford	n/a			13	24,137	41,032	25,459	<del>}</del>	<del>-</del> <del>-</del>		
alifax	n/a n/a			3	16,722	27,026	24,593	+	See Custodian 18,432	29,849	24,967
larnett	iva			J	10,122	21,020	24,080	4	10,432	23,043	24,907
	n/a			10	18,376	30,101	20,536	5	20,970	21.455	27 200
laywood	n/a 67,933	40E 040	105,570	12 8	18,376 23,566	30,101 36,525	20,536 25,527	5		31,455	27,329
lenderson		105,310	105,570						n/a	20.200	24 005
lertford	n/a			4	17,139	29,289	18,966	2	18,896	29,289	21,995
loke					10.000	104 000	22.000	ļ	100.074	50.040	44.055
lyde	n/a	00.400	47.005	2	18,900	31,868	22,698	1	32,671	50,640	41,655
edell	42,658	66,163	47,605		n/a			2	28,459	44,140	39,911
ackson	n/a	405 = 10	100 513	17	22,201	43,528	22,855	12	27,006	52,951	28,771
ohnston	79,974	135,749	122,513	20	20,432	30,161	21,645	2	26,611	39,278	27,619
ones	n/a			4	20,120	25,113	21,832		n/a		
ee	n/a			7	23,150	32,409	24,042	5	27,712	38,798	29,098
enoir	n/a			2	18,135	32,002	21,407		n/a		
incoln	n/a			7	20,717	31,605	22,855	3	24,025	36,652	24,630
lcDowell	n/a			4	17,868	26,263	21,252	4	21,798	32,042	27,013
lacon	n/a				n/a				n/a		
1adison	n/a				n/a				n/a		
artin	n/a			4	17,554	30,665	22,322		n/a		
lecklenburg	n/a		· · · · · · · · · · · · · · · · · · ·		n/a			39	23,083	30,297	31,245
litchell	n/a				n/a			· · · · · · · · · · · · · · · · · · ·	n/a	<del>}</del> <i>i</i>	

	County Eng	ineer		Custodian		<u> </u>		Grounds N	Maintenance Worker		
County	Min.	Max.	Avg.	No.	Min.	Max.	Avg.	No.	Min.	Max.	Avg.
Montgomery	:n/a			4	19,632	31,512	22,584		n/a		<u>.</u>
Moore	57,634	90,485	72,188	11	18,765	29,460	23,242		n/a		
lash	59,273	94,837	86,650	3	22,156	35,448	26,640	1	23,119	36,900	23,119
New Hanover	79,558	122,078	89,941	24	23,795	36,546	28,440	17	23,795	36,546	25,235
Northampton	n/a			6	17,591	31,042	20,358	2	19,394	34,224	20,382
Onslow	n/a			20	17,788	28,462	22,616	14	23,409	37,454	28,405
)range	57,323	93,470	58,470	20	26,011	42.416	27,866	2	28,712	46,818	30,250
Pamlico	n/a			3	18,742	33,282	20,103	1	22,826	40,145	22,826
Pasquotank	n/a			10	17,300	25,993	19.793	1	22,365	31,311	27,341
'ender	n/a			4	21,416	34,266	21,630	2	26,031	41,650	27,333
Perguimans	n/a			4	29,320	27,576	20,836	1	25.896	39,217	29,978
Person	n/a			3	22,255	34,495	24,796	†	n/a		
Pitt	69.989	110.617	vacant		n/a			3	22.717	35,905	27.139
Polk	n/a			2	24,231	39,705	23,435	†	n/a		
Randolph	62.899	96.845	78.669	6	20.467	31,533	20.776	†	n/a		
Richmond	n/a			1	21,308	31,013	25,697	†	n/a		
Robeson	n/a			18	20,369	27,185	23,629	†	n/a		
Rockingham	n/a			4	18,862	28,294	21.209		n/a		
Rowan	n/a		·	3	19,022	30,172	23,911	3	24,305	38,580	25.928
Rutherford				†				†			
Sampson	<del> </del>							†			<del>-</del>
Scotland	66.492	93.948	85.116	5	18.876	26,644	19.344	<del> </del>	n/a		
Stanly	n/a	00,010	00,110	† 1	18.834	28,252	23,809	<u> </u>	n/a		
Stokes	n/a			2	17.578	28,623	20.856	<del> </del>	n/a		·····
Surry	n/a			3	19.980	31.944	21,666	5	22,524	36,276	24,936
Swain					,			İ			
Fransylvania	part-time		41,154	6	9.66	14.48	11.18	1	n/a		
Tvrrell	n/a			†	in/a			1.5	part-time	}	23.217
Jnion	n/a			·	n/a			1	n/a		
/ance	:n/a			2	20,376	35,856	23,478	1	23,244	37,188	33,768
Vake	in/a			†F	n/a	,555	, 9	6	23,050	38,950	25,130
Varren	in/a			†	n/a			3	23,080	37,034	23,080
Vashington	:n/a			†1	17,568	25,392	17.988	4	22,224	32,160	36,127
Vatauga				†	,000	=-,002		†	,		
Vayne	n/a			17	17,034	26,567	19,657	5	18,780	29,290	23,147
Vilkes	n/a			3	18,771	29.095	23,566	† -	n/a		
Vilson	n/a			†	n/a	25,000	20,000	1	21,036	35,580	22,890
adkin	n/a			2	23,333	35,007	24,738	†	n/a		
ancey	n/a			† <u>†</u>	19,815	29.624	23,315	1 2	part-time		23,338
иносу	11/4			1 11	10,010	20,027	20,010		part-unic		,20,000

1/1/13			ļ	1	DIRECTOR, TOURISM	ļ	J							
	Zonina	Code Enforcemer	nt Officer		Economic Devel	opment Director	ļ	Tourism Direct	or		Public li	nformation Office	r	
County		Min.	Max.	Actual	Min.	Max.	Actual	Min.	Max.	Avg.		Min.	Max.	Avg.
lamance		n/a		7.10100	n/a			n/a				n/a		
lexander		n/a	-}	-}	58,461	80,590	78,624	n/a			{	n/a	·}	
		n/a	-}	-}		00,590	70,024	n/a						
lleghany				-	n/a		. <del> </del> <del> </del>					n/a		}
Anson		n/a	<b>}</b>		n/a	<u> </u>	<u> </u>	n/a				n/a		
she			49,797	37,026	n/a	1		n/a				n/a		
very		n/a			36,790	51,304	46,534	n/a				n/a		
leaufort		n/a		1	90,520	126,728	100,000	n/a				n/a		
Bertie		n/a	1		52,784	77,919	52,784	n/a				n/a	1	
Bladen		n/a			55,955	70,877	69,633	n/a			)	n/a	†	
Brunswick		34,165	54,664	40,759			97,308	n/a				nty Attorney		
	~~~~~~~~~	·	34,004	40,733		<del></del>	37,300					princenonomoniones	ļ	
Buncombe		n/a	ł	A	n/a	. 	- 	n/a		}	andaranadarana	n/a	ļ	
Burke			48,223	34,768	n/a		.1	n/a				n/a	ļ	
Cabarrus	2	41,290	63,723	54,540	n/a		1	n/a				50,187	77,477	58,100
Caldwell						1								1
Camden		37,002	55,504	37,002	n/a			\$47,225	\$70,838	\$47,107		n/a		1
Carteret			60,124	38,458	n/a	·	T	n/a				n/a	1	
Caswell		 	†	p.:		†	 		-			 	†	
Catawba	2	34,402	53,352	39,338	n/a			n/a			2	41,804	64,864	51,561
	2	<u> </u>		. 4		}	÷		70.050	F7 070				
Chatham	>		66,089	47,993	n/a	<u> </u>	ļ. <u></u>	49,359	76,056	57,872		62,996	97,644	82,631
Cherokee		n/a	ļ	1	40,228	66,212	45,900	n/a				n/a	ļ	
Chowan		n/a	1		n/a	j	j			40,300		n/a	1	
Clay		n/a					43,939	n/a				n/a		1
Cleveland	1	n/a				1	73,368	n/a				n/a		
Columbus		n/a	·	†	54,942		74,460	33,106	67,215	38,680		n/a		
Craven		n/a	÷	-{	71,179	143,798	vacant	71,179	143,798	83,889		n/a		
Cumberland			59,490	38,331		143,730	vacan		143,730	03,003		60,925	102,537	72,864
			. 5	-5	n/a		00.540	n/a		05.004		h		
Currituck			48,610	39,468	64,333	89,416	69,540	51,586	71,588	65,004	1	40,655	56,263	49,833
Dare			56,932	41,193	n/a			n/a			1	47,412	75,859	75,859
Davidson	3	34,237	53,888	45,183	n/a n/a)]	n/a n/a				n/a		
Davie		n/a	}	1	n/a]]	n/a				n/a		
Duplin		n/a			54,509	91,469	51,509	42,252	75,036	42,252		n/a		
Ourham		n/a			:n/a	†	†	in/a			1	76,502	131,706	99,574
dgecombe		n/a		·	n/a	·		n/a				n/a		
		·	ļ	}									ļ	
orsyth		n/a	·	A	n/a	·	- <u> </u>	n/a				n/a	ļ	
ranklin			50,934	42,086	67,816		77,307	n/a				n/a		
Gaston	}1	59,967	92,952	68,273	82,968	128,606	86,329	50,981	79,024	65,849		n/a		
Gates		part-time		\$10.30/hr	n/a	1		n/a				n/a		1
Graham			{			-								
Granville		n/a	1		51,239	90,384	75,000	n/a				n/a	1	
Greene		n/a	<u> </u>	†	37,258		37,258	n/a	-			n/a	†	
Guilford			54,897	47,335	n/a	ļ, 	,=	n/a				n/a	 	
	- 1	*	4			114 102	01 204		120 204	01 201	}		 	
lalifax	2	33,384	54,187	36,658	70,339	114,183	91,304	85,805	139,291	91,304		n/a		
Harnett		ļ,	ļ			<u> </u>							4	
laywood		n/a		1	63,606	95,411	88,532	n/a				34,345	51,518	48,120
lenderson		32,721	50,681	45,221	63,687	98,729	91,800	48,399	75,036	65,000	1	39,800	61,679	42,666
lertford	1	30,779	47,709	46,665	45,476	70,487	63,667	n/a				n/a		}
loke	1		1	1							-1			
lyde		n/a	}	·	n/a		† 	n/a				n/a	·	
edell		58,412	90,644	90,644	n/a n/a							n/a		}
					n/a		·	n/a				h		
ackson	1		58,332	35,555	n/a	101 000	<u> </u>	n/a		740==		n/a		
ohnston	2	34,652	51,152	35,941	73,235	124,309	<u> </u>			74,975		HR director	ļ	
ones		n/a		.]	45,246	57,473	52,281	n/a				n/a		
ones ee		n/a	1			-	101,725	n/a				n/a		
enoir		n/a	}	1	54,602	96,351	79,080	34,495	60,870	42,028		n/a	1	
incoln		32,312	49,294	37,506	:n/a			in/a				n/a	1	
1cDowell		n/a	1	· · · · · · · · · · · · · · · · · · ·	county manager	†	***************************************	32,442	47,686	36,282		21,798	32,042	23,484
		·	 	 		 	 		71,000	00,202			02,072	20,404
Macon		n/a	}	00000	contracted		- 	n/a				n/a	· 	
Madison	1	ļ.,		36,865	n/a		<u> </u>	n/a				n/a		
1artin		n/a		1	n/a			n/a				n/a		
lecklenburg	2	36,648	48,101	48,100	77,061	101,142	98,890	n/a			10	43,233	56,743	57,369
litchell		n/a	7	1	n/a			n/a				n/a		
lontgomery		n/a	†	†	n/a	;	†	n/a	-			n/a	†	
loore		n/a	}	÷	n/a	÷	}	n/a				39,009	61,244	49,659


	Zonin	g Code Enforcemen	nt Officer		Economic Deve	Iopment Director		Tourism Dire	ector		Public	Information C	Officer	
County	No.	Min.	Max.	Actual	Min.	Max.	Actual	Min.	Max.	Avg.	No.	Min.	Max.	Avg.
Nash		n/a			n/a	-		42,690	68,304	55,000		n/a		
New Hanover	3	38,085	58,344	42,585	n/a		-	n/a			1	45,864	70,387	45,864
Northampton		n/a			54,032	95,345	93,017	part-time		6,000		n/a		
Onslow	4	29,620	47,362	32,539	n/a			n/a				n/a		
Orange	1	57,323	93,470	60,927	80,994	132,071	96,900	66,477	108,397	79,779	1	66,477	108,397	86,000
Pamlico		n/a		· · · · · · · · · · · · · · · · · · ·	n/a		:	n/a				n/a		
Pasquotank	1	32,493	45,491	34,352		:	72,800	43,000	55,000	50,000		n/a		
Pender	1	31,641	50,626	32,068	n/a			40,383	64,613	49,500		n/a		
Perquimans		building inspector			n/a		-	n/a				n/a		
Person	1	34,625	53,669	42,276	63,266	98,062	73,500	n/a				n/a		
Pitt		n/a			97,174	153,585	109,305	n/a			1	50,408	79,669	54,103
Polk	1	23,078	37,816	27,432	39,470	64,676	50,525	30,925	50,674	23,887		n/a		
Randolph	1	38,605	59,467	38,605	n/a	†	1	49,275	75,878	62,590		n/a		
Richmond		n/a			n/a			n/a				n/a		
Robeson	1	32,801	40,675	40,675	60,776	75,361	72,930	n/a				n/a		
Rockingham	1	32,018	48,027	37,271	n/a			45,498	68,248	48,461	1	39,881	59,823	41,689
Rowan	1	36,016	57,182	46,511	n/a n/a			45,498 n/a				n/a		
Rutherford			1											
Sampson						-								
Scotland		n/a	1		55,548	78,480	56,928	n/a				n/a		
Stanly	1	30,921	46,333	32,916	55,424	83,138	83,000	n/a				n/a		
Stokes	1	32,923	53,610	37,469	48,735	79,357	71,840	n/a				n/a		· · · · · · · · · · · · · · · · · · ·
Surry	2	30,012	49,572	35,154	tourism director			economic dev	velopment director			n/a		
Swain						-	-							
Fransylvania		n/a	1		58,760	88,129	79,714	n/a				n/a		
Tyrrell		n/a			n/a		1	n/a				n/a		
Jnion		n/a			n/a	:		n/a			1	47,999	71,998	65,046
/ance	1	30,264	53,280	30,276	56,040	98,640	80,304	43,044	7,574	63,444		n/a		
<i>N</i> ake		n/a			n/a			n/a			1	52,900	90,100	55,080
Varren		n/a	1		47,982	76,997	60,900	n/a				n/a		
Vashington		n/a			n/a	İ		n/a				n/a		
			1		1	1	1	<u> </u>				-		
	1	33,726	52,601	35,433	63,595	99,187	94,407	n/a			1	52,320	81,601	53,628
	1	23,774	45,631	35,438	:n/a			n/a				n/a		
Vilson	2	35,220	59,556	49,668	n/a			n/a				n/a		
/adkin		n/a	1		n/a		· †	n/a				n/a		
Yancey	-	n/a	1		n/a	†	Ť	n/a				n/a		<u>†</u>




County Salaries in North Carolina 2013

	Administrati	ive Support Specia	list	1		Senior	Administrative	Support Spec	cialist	Office Assi	stant-Journey Le	vel		Utility	Customer Se	rvice Represent	ative	Senio	r Utility Custor	ner Service	
ounty	No.	Min.	Max.	Actual	1 1	No.	Min.	Max.	Avg.	No.	Min.	Max.	Actual	No.	Min.	Max.	Avg.	No.	Min.	Max.	Avg.
Rutherford						7															
Sampson						1															
Scotland	;5 ;	24,720	38,220	27,631	1 1	2	30,960	47,856	38,526	12	23,640	36,540	25,495		n/a				n/a		
Stanly	:9	23,583	35,374	28,772	1 1	:7	28,231	42,346	30,125	13	25,803	38,708	:29,874	2	23,583	35,374	30,615	1 1	26,989	40,484	35,822
Stokes		n/a				1	n/a				n/a				n/a				n/a		
Surry	11 1	21,612	34.776	23.544	1 1	10	25.500	41.352	28.008	22	23.544	37.872	26.571	1 1	:n/a		1	1 1	n/a		
Swain		1																			
ransylvania	7	11.18	16.77	12.48		3	14.27	21.40	16.55	4	15.73	23.59	17.70		n/a				n/a		
yrrell		n/a				1	n/a				n/a				n/a				n/a		
Jnion	:4	28,113	42,171	32,025	111	5	33,622	55,142	45,413	10	30,759	46,138	36,695	4	29,409	44,144	33,005	2	29,409	44,114	31,495
/ance	2	23,244	40,908	25,476		5	25,380	44,676	29,479		n/a				n/a				n/a		
Vake	133	23,050	38,950	30,743		111	28,900	:49,000	40,361	31	25,500	43,100	37,756		n/a				n/a		
Varren	14	19,938	31,994	21,754	1 1	7	24,234	38,889	24,344	7	21,982	36,273	25,827	3	24,234	38,889	24,234		n/a		
Vashington		n/a			: (1	n/a	- 1		1 1	20,352	29,448	22,440	3 (1	20,352	29,448	20,856		n/a		
Vatauga	1 1					;									:						
Vayne	5	21,740	33,407	23,351		4	23,968	37,382	25,670	3	25,167	39,252	29,061		n/a				n/a		
Vilkes	11	22,948	35,569	27,779	1 1	5	24,868	:38,545	28,983	1	21,176	32,823	22,569	1 1	n/a		;		n/a		
Vilson	1 1	n/a		1	1	1	n/a				n/a	}	:	((1	24,204	40,944	24,204	1 1	24,208	49,344	32,232
adkin adkin		in/a		· · · · · · · · · · · · · · · · · · ·		2	29,483	:44,225	25,845	12	23,338	44,225	24,738		n/a				n/a	1	
'ancev		n/a				,	n/a			i	:n/a				:n/a				n/a		

TABLE XXIX: RISK	MANAGER AND SAF	ETY COORDIN	ATOR]	
/1/13													
	Risk Manager			Safety Coordin	ator			Risk Manager			Safety Coordina	itor	
ounty	Min.	Max.	Actual	Min.	Max.	Actual	County	Min.	Max.	Actual	Min.	Max.	Actual
Jamance	n/a			n/a			Johnston	n/a			n/a		
lexander	37,483	51,671	46,811	n/a			Jones	n/a n/a	-		n/a		
lleghany	n/a			n/a			Lee	n/a			n/a	1	
nson	n/a	1)	n/a			Lenoir	n/a			n/a		
she	n/a			n/a			Lincoln	n/a	1		part time		16,973
very	n/a	1		n/a			McDowell	n/a	†		emergency man	agement director	
Beaufort	n/a			n/a			Macon	n/a			n/a		
ertie	n/a			n/a			Madison	n/a			n/a		
laden	n/a			part-time		7,938	Martin	n/a			n/a		
Brunswick	50,290	80,464	60,276	risk manager			Mecklenburg	n/a	1		n/a		
uncombe	49,792	76,189	66,581	45,590	69,733	59,476	Mitchell	n/a	÷		n/a		
Burke	n/a		 	n/a			Montgomery	n/a	·		n/a	†	
Cabarrus	47,785	73,766	62,194	n/a			Moore	43,008	67,522	51,700	n/a		
Caldwell	,. 00	. 5,. 55	J_, . J -				Nash	n/a			n/a		
Camden	human resource	es specialist		human resource	es specialist		New Hanover	52,267	80,167	52,816	49,442	75,858	62,650
Carteret	41,270	66,032	45,675	n/a	o openianor		Northampton	n/a	100,101	02,010	n/a	1.0,000	32,000
Caswell	71,270	00,002	70,070				Onslow	51,292	82,067	58,000	n/a	- 	
Catawba	50,815	78,845	62,811	risk manager		 	Orange		02,007	50,000	n/a	·}	
hatham	36,831	57,089	45,877	n/a			Pamlico	n/a n/a			n/a		
herokee	n/a	57,009	45,677	n/a			Pasquotank	n/a			n/a	}	
howan	n/a						Pender	n/a			46,749	74,798	57,750
Clay				n/a				n/a				74,790	57,750
	n/a			n/a			Perquimans		- 		n/a	00.545	54.540
leveland	n/a	07045	45004	n/a			Person	n/a		00.070	39,061	60,545	51,516
Columbus	33106	67215	45834	n/a			Pitt	50,408	76,669	68,376	n/a		{
craven	safety coordina			51,262	103,568	63,323	Polk	see payroll techr			see EMS Directo	r	
Cumberland	55,639	93,640	73,003	44,353	74,646	45,409	Randolph	40,539	6,421	43,349	risk manager	.}	}
Currituck	n/a			n/a			Richmond	n/a			n/a		
)are	47,412	75,859	54,633	n/a			Robeson	n/a			n/a		
)avidson	50,511	75,768	60,277	risk manager			Rockingham	47,570	71,355	64,182	n/a		{
)avie	38,817	601,198	49,511	n/a			Rowan	43,847	69,605	51,821	n/a		
uplin	n/a			n/a			Rutherford						
)urham	54,143	93,210	85,657	42,298	72,816	49,611	Sampson						
dgecombe	n/a	1		n/a			Scotland	n/a			n/a	}	
orsyth	62,296	101,231	73,736	43,531	70,738	69,264	Stanly	emergency servi	ces director		n/a	.}	
ranklin	n/a			n/a			Stokes	n/a	1		n/a		
Saston	n/a			n/a			Surry	n/a			human resource	s director	
Sates	n/a			n/a			Swain						
Graham							Transylvania	n/a			n/a		
Granville	n/a			n/a			Tyrrell	n/a	T		n/a		7
Greene	n/a	-		n/a			Union	59,922	89,884	84,877	n/a		7
Guilford	67,244	114,314	95,335	43,346	72,688		Vance	n/a	1		n/a		
lalifax	n/a			n/a			Wake	n/a	1		39,200	66,750	60,000
arnett							Warren	n/a	7		n/a		
laywood	n/a			n/a			Washington	n/a			n/a		
lenderson	n/a			36,797	57,018	39,449	Watauga		1			·	
lertford	n/a			n/a	7		Wayne	n/a	1		45,196	70,490	67,014
loke						***************************************	Wilkes	n/a	+		n/a		
lyde	n/a			n/a			Wilson	n/a			n/a		{
redell	34,068	52,839	50,520	n/a			Yadkin	n/a			n/a		{
lackson	n/a	02,000	30,320	n/a			Yancey	n/a			n/a	-{	{





	Holidays													Vacation Carryover
County	(Total)	New Year's Day	MLK, Jr.'s Birthday	Good Friday	Memorial Day	Independence Day	Labor Day	Veterans' Day	Thanksgiving Day	Day After Thanksgiving	Christmas	Other	Paid Vacation Leave Days Earned Per Year	Max
													22.75 days after 15 years, 25.75 days after 20 years	
Carteret	11	X	X	X	X	X	Χ	Χ	Χ		3		10 days during first year, 12 days after 2 years,	30
													15 days after 5 years, 18 days after 10 years	
Caswell	44									\ <u>\</u>			40 days days 5-4	00
Catawba	11	X	X	X	X	X	X		X	X	3		10 days during first year, 12 days after 2 years,	30
		-											15 days after 5 years, 18 days after 10 years,	
Chatham	12	X	X	X	X	X	X	X	X	Х	3		21 days after 15 years	30
Chatham	14	^	^_	^	^	^	^	^	^	^^	<u>ی</u>		12 days during first year, 15 days after 3 years, 18 days after 6 years, 21 days after 12 years,	JU
													25 days after 18 years	
Cherokee	11-12	Χ	X	X	X	X	X	X	X	X	2-3		10 days during first year, 12 days after 2 years,	30
CHEIOREE	11-12	^	^		^	^	^	^	^_	^	2-3		15 days after 5 years, 18 days after 10 years,	130
													21 days after 15 years, 24 days after 20 years	
Chowan	12	X	X	Х	X	X	X	X	X	X	3	-	12 days during first year, 15 days after 5 years,	30
Onowan			···/			····/				····/			18 days after 10 years, 21 days after 15 years,	
		·											24 days after 20 years	
Clay	12	Χ	X	X	X	X	X	Χ	X	X	3		10 days during first year, 12 days after 2 years,	30
o.u.y							····/	····			· · · · ·		15 days after 5 years, 18 days after 10 years,	
													21 days after 15 years, 24 days after 20 years	+
Cleveland	12	Χ	Χ	Χ	Χ	Χ	Χ	Χ	Х	Х	3		10.5 days during first year, 12 days after 2 years, 15	30
											_		days	
													after 5 years, 18 days after 10 years, 21 days after 15	
													years,	
		1											24 days after 20 years	
Columbus	12	X	Χ	Χ	Χ	Χ	Χ	Χ	Χ	Χ	3		10 days during first year, 12 days after 2 years,	30
		-											15 days after 5 years, 18 days after 10 years,	
	Ī	1				<u> </u>							21 days after 15 years	1
Craven	11-12	Χ	X	Χ	Χ	Χ	Χ	Χ	Χ	Χ	2-3		10 days during first year, 12 days after 2 years,	30
		1											15 days after 5 years, 18 days after 10 years,	
													20 days after 20 years	
Cumberland	12	X	Χ	Χ	Χ	Χ	Χ	Χ	Χ	Χ	3		9 days during first year, 12. days after 2 years,	30
													15 days after 5 years, 18 days after 10 years,	
													21 days after 15 years, 24 days after 20 years	
Currituck	11	Χ	Χ	Χ	Χ	X	Χ	Χ	Χ	Χ	2		12 days during first year, 14 days after 2 years,	30
		1											17 days after 5 years, 20 days after 10 years,	
<u>.</u>		1											23 days after 15 years, 26 days after 20 years	
Dare	12	Χ	Χ	Χ	Χ	X	Χ	X	Χ	Χ	3		12 days during first year, 15 days after 5 years,	30
<u>_</u>													20 days after 15 years	
Davidson	11-12	Χ	X	Χ	Χ	X	Χ	Χ	X	X	2-3		10 days during first year, 12 days after 3 years,	30
		<u> </u>											15 days after 6 years, 18 days after 9 years	
Davie	12.5	Χ	X	X	X	X	X	X	X	Χ	3	0.5	10 days during first year, 12 days after 2 years,	30
													15 days after 5 years, 18 days after 10 years,	
													21 days after 15 years, 24 days after 20 years	


	Holidays													Vacation Carryover
County	(Total)	New Year's Day	MLK, Jr.'s Birthday	Good Friday	Memorial Day	Independence Day	Labor Day	Veterans' Day	Thanksgiving Day	Day After Thanksgiving	Christmas	Other	Paid Vacation Leave Days Earned Per Year	Max
Duplin	11-12	X	X	X	X	X	X	X	X	X	2-3		10 days during first year 5 years, 15 days after 5 years	, 30
			0 0 0 0 0 0 0 0										18 days after 10 years, 20 days after 15 years, 23 days after 20 years, 25 days after 25 years	3
Durham	11-12	Χ	Χ	Χ	Χ	Χ	Χ		Χ	Χ	3	1	11.87 days during first year, 13.87 days after 2 years,	30
		1											16.87 days after 5 years, 19.87 days after 10 years,	
													22.87 days after 15 years, 25.87 days after 20 years	
Edgecombe	12	Χ	Χ	Χ	Χ	Χ	Χ	X	X	Χ	3		7.5 days during first year, 13.5 days after 1 year,	30
													16.5 days after 5 years, 19.5 days after 10 years,	
													22.5 days after 15 years, 25 days after 20 years	
Forsyth	10.5	X	X	Χ	Χ	Χ	Χ		Χ	Χ	Χ	2.5	6 days during first year, 12 days after 2 years,	30
													14 days after 5 years, 17 days after 8 years,	
													20 days after 13 years, 23 days after 18 years	
Franklin	12	Χ	Χ	X	Χ	Χ	Χ	X	X	Χ	3		12 days during first year, 13.5 after 2 years,	30
													16.5 days after 5 years, 19.5 days after 10 years,	
		ļ											22.5 days after 15 years, 25.5 days after 20 years	
Gaston	12	Χ	X	X	X	Χ	X	X	Χ	Χ	3		12 days during first year, 14 after 2 years,	30
		ļ											17 days after 5 years, 20 days after 10 years,	
	13	Χ								X	X		23 days after 15 years, 26 days after 20 years	
Gates	13	X	X	X	X	X	X	X	X	X	X	3	10 days during first year, 12 days after 2 years,	30
		ļ											15 days after 5 years, 18 days after 10 years,	
Craham		-											21 days after 15 years	
Graham Granville	12	X	X	X	X	X	X	X	X	X	3		12 days during first year 14 days offer 2 years	30
Gianville	12	<u> </u>	^	^_	^	^^	^^	^	^	^^	3		12 days during first year, 14 days after 2 years,	30
		ļ											16.8 days after 5 years, 20 days after 10 years, 23 days after 15 years, 26 days after 20 years	-
Greene	11	Χ	X	X	X	X	X	v	Χ	v	2		12 days during first year, 13.5 days after 2 years, 16.5	30
Greene	""	^	^	^	^	^	^	^	^	^	2		days after 5 years, 19.5 days after 10 years, 22.5 days	
													after 15 years, 25.5 days after 20 years	
Guilford	11-12	X	X	X	X	X	X	X	X	X	2-3		10 days during first year, 12 days after 1 year,	30
- Jamora		 ```											15 days after 5 years, 18 days after 10 years,	
	 	†											20 days after 15 years, 23 days after 20 years	†
Halifax	11-12	Χ	Χ	Χ	Χ	Χ	Χ	Χ	Χ	Χ	2-3		12 days during first year, 14 days after 2 years,	30
		·											17 days after 5 years, 20 days after 10 years,	1
		1											22 days after 15 years	
Harnett		1		1										†
Haywood	11-12	X	X	Χ	Χ	Χ	X	X	X	X	2–3		10 days during first year, 12 days after 2 years, 15	30
													days after 5 years, 18 days aftere 15 years, 21 days	
													after 15 years, 24 days after 20 years	
Henderson	11	X	X	Χ	Χ	X	X	X	Χ	Χ	2		10 days during first year, 12 days after 2 years,	30
													15 days after 5 years, 18 days after 10 years,	
													21 days after 15 years, 24 days after 20 years	
Hertford	9	X	Χ	Χ	Χ	Χ	X		Χ	Χ	Χ		11.5 days after first year, 14 days after 2 years,	30
													20 days after 5 years, 23 days after 10 years,	
		}				1	1	1	1				25.5 days after 20 years	1

	Holidays													Vacation Carryover
County	(Total)	New Year's Day	MLK, Jr.'s Birthday	Good Friday	Memorial Day	Independence Day	Labor Day	Veterans' Day	Thanksgiving Day	Day After Thanksgiving	Christmas	Other	Paid Vacation Leave Days Earned Per Year	Мах
Hoke														
Hyde	12	X	X	X	X	X	X	X	Χ	Χ	3		12 days during first year,13 days after 2 years,	30
													17 days after 5 years, 19 days after 10 years,	
		ļ											23 days after 15 years, 26 days after 20 years	
Iredell	11-12	X	X	X	X	X	Χ	Χ	X	Χ	2-3		10 days during first year, 12 days after 2 years,	30
													15 days after 5 years, 18 days after 10 years,	
													21 days after 15 years, 24 days after 20 years	
Jackson	11-12	Χ	Χ	Χ	Χ	Χ	Χ	Χ	Χ	Χ	2-3		10 days during first year, 12 days after 2 years,	30
													15 days after 5 years, 18 days after 10 years,	
													21 days after 15 years, 24 days after 20 years	
Johnston	11-12	X	Χ	X	Χ	X	Χ	X	Χ	Χ	2-3		12 days during first year,15 days after 5 years,	30
													18 days after 10 years, 20 days after 15 years	
Jones	11-12	Χ	Χ	Χ	Χ	Χ	Χ	Χ	Χ	Χ	2-3		7.83 days during first year, 9.17 days after 2 years,	30
													11.17 days after 5 years, 13.17 days after 10 years,	
													15.17 days after 15 years, 17.17 days after 20 years	
Lee	11-12	X	Χ	Χ	Χ	Χ	Χ	Χ	X	Χ	2–3		15.75 days during first year, 18.75 days after 5 years,	30
		1										İ	21.75 days after 10 years, 24.75 days after 15 years,	
		1											27.75 days after 20 years	
Lenoir	12	Χ	Χ	Χ	Χ	Χ	Χ	Χ	Χ	Χ	3		12 days during first year, 14 days after 2 years,	30
				····									17 days after 5 years, 20 days after 10 years,	
		1											23 days after 15 years, 26 days after 20 years	
Lincoln	12	X	Χ	X	Χ	Χ	Χ	X	Χ	Х	3		10 days during first year, 12 days after 2 years,	30
	-	1								/`			15 days after 5 years, 17 days after 10 years,	
		·											21 days after 15 years, 24 days after 20 years	
McDowell	12	X	X	Χ	Χ	Χ	X	Χ	Χ	Х	3		10 days during first year, 12 days after 2 years,	30
MCDOWCII		·		^	···· ^				^	^			15 days after 5 years, 18 days after 10 years,	- 00
				····-									21 days after 15 years, 24 days after 20 years	
Macon	11-12	X	X	X	X	X	X	Χ	Χ	X	2-3		10 days during first year, 12 days after 2 years,	30
IVIACOTI	11-12	^	^		^		^	^	^	^	2-5	·	15 days after 5 years, 18 days after 10 years,	50
													21 days after 15 years, 24 days after 20 years	
Madison	11	Χ	X	Χ	Χ	Χ	X	Χ	X	X	2		11.75 days during first year, 13.75 days after 2 years,	30
IVIAUISUII		^	^	^	^	^	^	^	^_	^	Z			30
		·											16.75 days after 5 years, 19.75 days after 10 years,	
Mortin	10	V		-				~	~	~	2	1	22.75 days after 15 years, 25.75 days after 20 years	20
Martin	12	Χ	Χ	X	X	X	X	X	Χ	X	2	1	11.5 days during first year, 14 days after 2 years,	30
		ļ											17 days after 5 years, 20 days after 10 years,	
Mecklenburg	10	V				V	v			~	2		23 days after 15 years, 25.5 days after 20 years 10 days during first year, 12 days after 2 years,	30
ivieckieriburg	10	X	X	X	X	X	X		X	X	2			30
		ļ											15 days after 5 years, 18 days after 10 years,	
N 414 - 1 11	40												21 days after 15 years, 24 days after 20 years	
Mitchell	12	Χ	X	X	Χ	Χ	X	X	X	X	3		5 days during first year, 10 days after 2 years,	30
													12 days after 5 years, 14 days after 10 years,	
		ļ											18 days after 15 years, 21 days after 20 years	
Montgomery	12	X	X	X	X	X	X	X	X	X	3		12 days during first year, 15 days after 2 years,	30

	Holidays													Vacation Carryove
County	(Total)	New Year's Day	MLK, Jr.'s Birthday	Good Friday	Memorial Day	Independence Day	Labor Day	Veterans' Day	Thanksgiving Day	Day After Thanksgiving	Christmas	Other	Paid Vacation Leave Days Earned Per Year	Max
	<u> </u>												24 days after 15 years, 27 days after 20 years,	
													30 days after 25 years	
Moore	11-12	Χ	Χ	Χ	Χ	Χ	Χ	Χ	Χ	Χ	2–3		8 days during first year, 9 days after 2 years,	30
													11 days after 5 years, 13 days after 10 years,	
													15 days after 15 years, 17 days after 20 years	
Nash	11-12	X	X	X	X	X	X	X	X	Χ	2-3		12 days during first year, 14 days after 2 years,	24
													17 days after 5 years, 20 days after 10 years,	
		ļ											22 days after 15 years, 24 days after 20 years	
New Hanover	11-12	X	X	X	X	Χ	X	X	X	X	2-3		10 days during first year, 12 days after 2 years,	40
													15 days after 5 years, 18 days after 10 years,	
		ļ											20 days after 15 years, 24 days after 20 years	
Northampton	12	X	X	X	Χ	Χ	Χ	Χ	Χ	X	3		11 days during first year, 13 days after 2 years,	30
													16 days after 5 years, 19 days after 10 years,	
													22 days after 15 years, 26 days after 20 years	
Onslow	15	X	Χ	Χ	Χ	Χ	Χ	Χ	Χ	Χ	3	3	13.5 days during first year, 16.5 days after 5 years,	30
													19.5 days after 10 years, 21 days after 15 years,	
													22.5 days after 20 years	
Orange	11	X	X	X	X	X	X		X	X	3		15.7 days during first year, 18.2 days after 2 years, 21.7 days after 5 years, 25.3 days after 10 years, 29.0 days after 15 years, 32.5 days after 20 years	30
Pamlico	12	X	X	X	X	X	X	X	X	Х	3		10 days during first year, 12 days after 2 years,	30
													15 days after 5 years, 18 days after 10 years,	
													20 days after 20 years	
Pasquotank	12	X	Χ	Χ	Χ	X	Χ	Χ	Χ	Χ	3		10 days during first year, 11 days after 2 years,	30
													12 days after 4 years, 14 days after 6 years,	
													16 days after 9 years, 18 days after 12 years	
Pender	12	X	X	X	Χ	Χ	X	Χ	Χ	X	3		10 days during first year, 12 days after 2 years,	30
													15 days after 5 years, 18 days after 10 years,	
													21 days after 15 years, 24 days after 20 years	
Perquimans	varies	X	X	Χ	Χ	Χ	Χ	X	Χ	Χ	X ²		10 days during first year, 12 days after 2 years,	30
													15 days after 5 years, 18 days after 10 years,	
													21 days after 15 years, 24 days after 20 years	
Person	11	Χ	Χ	Χ	Χ	Χ	Χ	Χ	Χ	Χ	2		12 days during first year, 15 days after 5 years,	30
													18 days after 10 years, 20 days after 15 years,	
													21 days after 20 years	
Pitt	11-12	X	X	Χ	Χ	Χ	X	Χ	Χ	Χ	2–3		11.63 days during first year, 13.5 days after 2 years,	30
		1											16.5 days after 5 years, 19.5 days after 10 years,	
													22.5 days after 15 years, 25.5 days after 20 years	
Polk	11-12	X	X	Χ	X	Χ	X	X	X	X	2–3		12 days during first year, 15 days after 5 years,	30
		}		1	1	***************************************							18 days after 10 years, 20 days after 15 years	


	Holidays													Vacation Carryover
County	(Total)	New Year's Day	MLK, Jr.'s Birthday	Good Friday	Memorial Day	Independence Day	Labor Day	Veterans' Day	Thanksgiving Day	Day After Thanksgiving	Christmas	Other	Paid Vacation Leave Days Earned Per Year	Max
													22 days after 20 years, 25 days after 25 years	
Randolph	11	Χ	X	X	X	X	Χ	X	X	X	2		12 days during first year, 15 days after 5 years,	30
D:-b	40										3		18 days after 10 years, 21 days after 20 years	00
Richmond	13	X	X	Х	X	X	X	X	X	X	3	1	12 days during first year, 14 days after 2 years, 17	30
													days after 5 years, 19 days after 10 years, 23 days	
Pohecon	11	X	X	X	X	X	X	X	X	X	2		after 15 years, 26 days after 20 years 12 days during first year, 15 days after 5 years,	30
Robeson		ļ^	^	···· ^	^	^_	^	^	^	^^			18 days after 10 years, 21 days after 15 years,	30
		 											24 days after 20 years, 27 days after 25 years	
Rockingham	11-12	Χ	X	Χ	Χ	Χ	X	X	X	Χ	2-3		12 days during first year, 14 days after 2 years,	30
i tockingnam	11-12	·									2-5		17 days after 5 years, 20 days after 10 years,	50
		·											23 days after 15 years, 26 days after 20 years	
Rowan	11-12	Χ	X	X	Χ	Χ	Χ	X	X	Χ	2–3		10 days during first year, 12 days after 2 years,	30
		<u> </u>											15 days after 5 years, 18 days after 10 years,	
		·											21 days after 15 years	
Rutherford		 									_		_ · dayo altor to yours	
Sampson														
Scotland	12	X	Χ	Χ	Χ	Χ	Χ	Χ	Χ	Χ	3		10 days during first year, 12 days after 2 years,	30
		1											15 days after 5 years, 18 days after 10 years,	
		1											21 days after 15 years	
Stanly	11	Χ	Χ	Χ	Χ	Χ	Χ	Χ	Χ	Χ	2		10 days during first year, 12 days after 2 years,	30
		·											15 days after 5 years, 18 days after 10 years,	
													21 days after 15 years	
Stokes	12	Χ	Χ	Χ	Χ	Χ	Χ	X	Χ	Χ	2	1	10 days during first year, 12 days after 2 years, 15	24
													days after 5 years, 18 days after 10 years, 21 days	
													after 15 years, 24 days after 20 years	
Surry	11-12	Χ	Χ	Χ	Χ	Χ	Χ	X	X	Χ	2-3		12 days during first year, 13.5 days after 2 years,	30
													16.5 days after 5 years, 19.5 days after 10 years,	
													22.5 days after 15 years, 25.5 days after 20 years	
Swain														
Transylvania	11-12	X	Χ	Χ	Χ	Χ	Χ	X	X	X	2–3		10 days during first year, 12 days after 3 years,	30
													15 days after 5 years, 18 days after 10 years,	
		.l											20 days after 15 years, 24 days after 20 years	
Tyrrell	12	Χ	Χ	X	Χ	X	Χ	Χ	X	Χ	3		6 days during first year, 12 days after 1 year,	30
													15 days after 2 years, 17 days after 5 years,	
													20 days after 10 years, 23 days after 15 years	
Union	11-12	X	Χ	X	Χ	Χ	X	X	X	X	2–3		12 days during first year, 14 days after 2 years,	30
													17 days after 5 years, 20 days after 10 years,	
.,		ļ.,——											23 days after 15 years, 26 days after 20 years	
Vance	11-12	Χ	Χ	X	Χ	Χ	Χ	X	X	Χ	2–3		12 days during first year, 14 days after 2 years,	30
		ļ											17 days after 5 years, 20 days after 10 years,	
													22 days after 15 years	
Wake	11-12	X	Χ	Χ	Χ	Χ	X	Χ	X	Χ	2–3		12 days during first year, 14 days after 2 years,	30
		}											17 days after 5 years, 20 days after 10 years,	

	Holidays													Vacation Carryover
County	(Total)	New Year's Day	MLK, Jr.'s Birthday	Good Friday	Memorial Day	Independence Day	Labor Day	Veterans' Day	Thanksgiving Day	Day After Thanksgiving	Christmas	Other	Paid Vacation Leave Days Earned Per Year	Max
													23 days after 15 years, 26 days after 20 years	
Warren	12-13	X	X	X	Χ	X	X	X	Χ	X	2–3	1	11 days during first year, 13 days after 2 years,	30
													16 days after 5 years, 19 days after 10 years,	
													22 days after 15 years, 25 days after 20 years	
Washington	13	Χ	Χ	Χ	Χ	Χ	Χ	Χ	Χ	Χ	3	1	10 days during first year, 12 days after 2 years,	30
		1											15 days after 5 years, 18 days after 10 years,	
													21 days after 15 years, 24 days after 20 years,	
				···		····							27 days after 25 years	
Watauga						· · · · · ·								
Wayne	11	X	Χ	Χ	Χ	Χ	X	X	Χ	X	2		12 days during first year, 14 days after 5 years	30
·····									{				17 days after 10 years, 20 days after 15 years	
						 							23 days after 20 years, 26 days after 25 years	-
Wilkes	11-12	Χ	Χ	Χ	Χ	Χ	Χ	X	Х	Χ	2–3		10 days during first year, 12 days after 2 years,	30
VVIIICO											- 2		15 days after 5 years, 18 days after 10 years,	
													21 days after 15 years, 24 days after 20 years	
Wilson	11-12	X	X	Χ	Χ	X	X	X	X	X	2–3		12 days during first year, 14.25 days after 2 years,	30
VVIISOIT	11-12	^	^	^		^_	^	^	^	^	2-3		16.5 days after 5 years, 19.5 days after 10 years,	50
Va alleia	11 10	X				_V			X	Х	2-3		22.5 days after 15 years, 25.5 days after 20 years	30
Yadkin	11-12	^	X	Х	Х	X	X	Х	^	Α	2-3		4 days during first year, 12 days after 1 year,	30
													15 days after 5 years, 18 days after 10 years,	
		-											21 days after 15 years, 24 days after 20 years	
Yancey	13	X	X	X	X	X	X	X	X	X	3	1	10 days during first year, 12 days after 2 years,	30
					Ì								15 days after 5 years, 18 days after 10 years,	
													21 days after 15 years, 24 days after 20 years	
		1				 								
1. Equal to 2 yea	irs accrual amo	ount												
2. Number varies	3							1	1					



	Pro Rata	Benefits for	Part-Time Emp		Paid Sick	Leave	Excess		ick Leave Ap	
	Annual	Sick		Health	Earned	Carryover	Annual	Public	Social	Cooperativ
County	Leave	Leave	Holidays	Insurance	Days	Max	Converted	Health	Services	Extension
Iredell	no	no	no	no	no data	no limit	yes 3	yes	yes	yes
Jackson	yes	yes	yes	yes	12	no limit	yes	yes	yes	no
Johnston	yes	yes	yes	yes	12	no limit	yes	yes	yes	no
Jones	yes	yes	yes	yes	12	no limit	yes	yes	yes	no
Lee	yes	yes	yes	no	12	12	yes	yes	yes	no
Lenoir	no	no	no	no	12	no data	yes	yes	yes	no
Lincoln	yes	yes	yes	yes	12	no limit	yes	yes	yes	yes
McDowell	yes	yes	yes	yes	no data	no data	yes	no	yes	no
Macon	yes	yes	yes	yes	12	no limit	yes	yes	yes	no
Madison	yes	yes	yes	no	12	no data	yes	yes	yes	yes
Martin	yes	yes	no	no	no data	no data	yes	no	yes	no
Mecklenburg	yes	yes	yes	yes	12	no limit	yes	yes	yes	no
Mitchell	no	no	no	no	12	no data	yes	no	yes	no
Montgomery	yes	yes	yes	yes	12-15	no limit	yes	yes	yes	no
Moore	no	yes	yes	no	12 10	no limit	yes	yes	yes	no
Nash	yes	yes	yes	ves ¹	12	no data	yes	yes	yes	no
					12					
New Hanover	yes	yes	yes	no	32	no data	yes	yes	yes	no
Northampton	yes	yes	no	no		no limit	yes	yes	yes	no
Onslow	yes	yes	yes	no	12	no limit	yes	yes	yes	no
Orange	yes	yes	yes	no	12	no limit	yes	yes	yes	no
Pamlico	yes	yes	yes	no	12	no data	yes	yes	yes	yes
Pasquotank	yes	yes	yes	no	12	no limit	yes	no	yes	no
Pender	yes	yes	yes	yes	12	no limit	yes	yes	yes	no
Perquimans	yes	yes	yes	no	12	no limit	yes	no	yes	no
Person	no	no	no	no	12	no limit	yes	yes	yes	no
Pitt	yes	yes	yes	no	12	no limit	yes	yes	yes	no
Polk	yes	yes	yes	no	12	no limit	yes	no	yes	no
Randolph	yes	yes	yes	no	12	no limit	yes	yes	yes	yes
Richmond	no	no	no	no	12	no data	yes	yes	yes	no
Robeson	no	no	no	no	12	no limit	yes	yes	yes	no
Rockingham	yes	yes	yes	no	12	no limit	yes	yes	yes	no
Rowan	yes	yes	yes	no	12	no limit	yes	yes	yes	no
Rutherford										
Sampson										
Scotland	no	no	no	no	12	no limit	yes	yes	yes	no
Stanly	no	no	no	no	12	no data	yes	yes	yes	no
Stokes	no	yes	yes	no	12	no limit	yes	yes	yes	no
Surry	yes	yes	no	no	12	no limit	yes	yes	yes	no
Swain										
Transylvania	yes	yes	yes	no	12	no limit	yes	yes	yes	no
Tyrrell	no	no	no	no	12	no limit	yes	no	yes	no
Union	yes	yes	yes	no	12	no limit	yes	yes	yes	yes
Vance	yes	yes	yes	no	12	no limit	yes	no	no	no
Wake	yes	yes	yes	yes	12	no limit	yes	no	yes	no
Warren	yes	yes	yes	no	12	no limit	yes	yes	yes	no
Washington	yes	yes	no	no	12	no limit	yes	no	yes	no
Watauga	,,,,,	,,,,		1			700		,	
Wayne	Ves	yes	VAS	yes	no data	no limit	yes	Ves	VAS	no
Wilkes	yes		yes	·	no data	no limit	yes	yes	yes	no
	yes	yes	yes	yes		~~~ ` ~~~~~~~~~~~~~~~~~~~~~~~~~~~~~~~~~		yes	yes	
Wilson Yadkin	no yes	no yes	no yes	no yes	12 12	no limit no limit	yes	yes yes	yes yes	no no

	Pro Rata I	Benefits for F	Part-Time Em	ployees	Paid Sick	Leave	Excess	County S	ick Leave App	olies
	Annual	Sick		Health	Earned	Carryover	Annual	Public	Social	Cooperative
County	Leave	Leave	Holidays	Insurance	Days	Max	Converted	Health	Services	Extension
Yancey	yes	yes	no	no	12	no limit	yes	no	yes	no
1 . Health insurand	ce if work 30	hours or more	e schedule							
2. Varies based o	n years of se	rvice								
3. Maximum of 80) hours	[




	Reimburs	ements						
	Mileage	Meals/Day		Number o	f Positions	On-Call Co	mpensation	
County	Rate	In-State	Out-of-State	Budget	Filled	Provided	Basis	Longevity Pay Plan
Columbus	50.0¢	35	no data	530	487	yes	time off	1.00% after 5 years; 1.5% after 10 years;
								2.25% after 15 years; 3.25% after 20 years;
								4.50 after 25 years
Craven	IRS	actual cost	actual cost	no data	688	yes	cash	\$200 after 5 years, then additional \$25/year. Maximum of
								\$1,000 annual
Cumberland	IRS	varies	varies	2375	2191	no	n/a	0.75% after 3 years; 1.0% after 5 years;
								1.25% after 7 years; 1.5% after 10 years;
								2.25% after 15 years; 3.25% after 20 years; 4.5% after 25 years. Hired before 6/30/2012
Currituck	50.5¢	39	46	368	361	yes	cash	4.0% after 5 years; 6.0% after 8 years;
						,,,,		8.0% after 11 years; 10.0% after 14 years;
								12.0% after 17 years
Dare	IRS	per diem	per diem	751	716	yes	cash	6 1.0% after 4 years; 2.0% after 9 years;
Daic	1110	per diem	per diem	701	7 10	yes	COON	3.0% after 14 years
Davidson	52.0¢	40	40	1636	1113	yes	cash	\$35 per year after 3 years; \$50 per year after 10 years; \$75
Davidson	32.0¢	40	40	1030	1113	yes	Casii	after 20 years
Davie	45.0¢	actual cost	actual cost	303	300	yes	cash	\$50 after first year, \$30 additional per year after first year
Duplin	no data	varies	varies	no data	501	yes	time off	1.5% after 10 years; 2.25% after 15 years; 3.25% after 20 years; 4.50% after 25 years
Durham	no data	51	51	1846	1793	yes	both	none
Edgecombe	no data	actual cost	actual cost	no data	no data	yes	no data	2.5% after 5 years; 4.0% after 10 years;
								5.0% after 15 years; 6.0% after 20 years;
								6.5% after 25 years
Forsyth	IRS	35	45	2292	2109	yes	time off	\$449 after 7 years, increases \$40 per year to maximum of
						-		\$1,320
Franklin	IRS	30	68	458	442	yes	both	\$300 after 3 years; \$400 after 8 years;
								\$500 after 13 years; \$600 after 17 years;
								\$700 after 21 years; \$800 after 26 years;
								\$900 after 30 years; \$1,000 after 34 years;
								\$1,100 after 38 years; \$1,200 after 41 years
Gaston	50.0¢	no data	no data	1544	1426	yes	no data	1.5% after 8 years; 2.5% after 11 years; 3.5% after 14
								years; 4.5% after 17 years; 5.0% after 20 years
Gates	IRS	34	34	77	77	yes	time off	none
Graham								
Granville	38.0¢	actual cost	actual cost	281	277	yes	cash	none
Greene	IRS	no data	no data	202	no data	yes	time off	none
Guilford	55.5¢	actual cost	actual cost	2297	2264	no	n/a	\$500 after 5 years, then an additional
								\$100 per year. Maximum of \$3,000. Not eligible if hired after 7/1/2011
Halifax	IRS	29	39	566	511	yes	cash	2.0% after 5 years; 3.0% after 10 years
Harnett								
Haywood	55.5¢	39	no data	501	494	no	n/a	2.00% after 5 years; 2.50% after 10 years; 3.00% after 15 years; 3.50% after 20 years; 4.00% after 30 years
Henderson	no data	actual cost	actual cost	726	696	yes	cash	none

	Reimburs	ements							
	Mileage	Meals/Day		Number of I	Positions	On-Call Co	mpensation		
County	Rate	In-State	Out-of-State	Budget	Filled	Provided	Basis		Longevity Pay Plan
Hertford	48.0¢	41	65	197	195	yes	time off		\$400 after 5 years; \$600 after 10 years; \$800 after 15 years; \$1,000 after 20 years
Hoke									
Hyde	55.5¢	no data	no data	123	121	yes	cash		\$400 after 5 years; \$600 after 10 years; \$800 after 15 years; \$1,000 after 20 years
							<u> </u>		\$800 after 15 years; \$1,000 after 20 years
Iredell	55.5¢	55	52	968	899	yes	cash	3	none
Jackson	50.5¢	32	36	378	375	yes	cash	11	none
Johnston	55.5¢	actual cost	actual cost	no data	no data	yes	both		\$300 after 5 years; \$450 after 10 years; \$600 after 15 years; \$750 after 20 years
Jones	48.0¢	no data	no data	113	112	no	n/a		none
Lee	55.5¢	no data	no data	341	336	yes	cash		2.0% after 5 years; 3.0% after 10 years;
Lee									4.0% after 15 years; 5.0% after 20 years;
									6.0% after 25 years
Lenoir	no data	no data	no data	no data	no data	yes	no data		1.0% after 5 years; 1.5% after 10 years;
Lenon									2.0% after 15 years; 2.5% after 20 years;
									3.0% after 25 years
Lincoln	55.5¢	35	35	665	no data	yes	cash		none
McDowell	no data	27.50	27.50	no data	no data	no data	no data		1.5% after 10 years; 2.25% after 15 years;
								1	3.25% after 20 years; 4.25% after 25 years
Macon	IRS	34	34	no data	no data	no	n/a		1.50% after 10 years; 2.25% after 15 years;
									3.25% after 20 years; 4.50% after 25 years
Madison	45.0¢	30.50	30.50	275	273	yes	both	10	none
Martin	no data	no data	no data	221	221	yes	no data	-	\$300 after 5 years; \$400 after 10 years;
									\$500 after 15 years; \$600 after 20 years;
								1	\$700 after 25 years; \$800 after 30 years
Mecklenburg	55.5¢	51-61	46-71	5200	4600	no	n/a		25.0% of bi-wkly after 10 years; 50.0% of bi-wkly after 15
									years;
									75.0% of bi-wkly after 20 years; 100.0% of bi-wkly after 25 years
									Program being phased out 07/2004.
Mitchell	55.5¢	no data	no data	181	181	yes	time off		1.0% after 10 years; 1.5% after 15 years;
									2.0% after 20 years; 2.5% after 25 years
Montgomery	no data	no data	no data	240	230	no	n/a		2.0% after 10 years; 2.5% after 15 years;
									3.0% after 20 years; 3.5% after 25 years;
									4.0% after 30 years
Moore	IRS	28	28	627	600	yes	cash	9	1.0% after 3 years; 2.0% after 5 years;
									3.0% after 10 years; 4.0% after 15 years;
									5.0% after 20 years
Nash	50.0¢	no data	no data	663	602	yes	no data		2.5% after 5 years; 4.0% after 10 years;
									5.0% after 15 years; 6.0% after 20 years;
									6.5% after 25 years
New Hanover	IRS	46	46	1582	1471	yes	cash		none
Northampton	no data	no data	no data	287	285	yes	cash	<u> </u>	1.5% after 5 years; 2.5% after 10 years;
									2.75% after 15 years; 3.0% after 20 years;


	Reimburse	ements						
	Mileage	Meals/Day		Number o	f Positions		ompensation	
County	Rate	In-State	Out-of-State	Budget	Filled	Provided	Basis	Longevity Pay Plan
								3.5% after 25 years
Onslow	55.5¢	varies	varies	1239	1189	yes	cash	none none
Orange	55.5¢	46	41-66	879	812	yes	both	1.5% after 10 years; 2.25% after 15 years;
								3.25% after 20 years; 4.5% after 25 years
Pamlico	28.5¢	46	46	150	no data	yes	cash	1.5% after 5 years; 2.25% after 15 years;
								3.25% after 20 years; 4.5% after 25 years
Pasquotank	55.5¢	30.5	32.5	no data	no data	yes	cash	\$500 after 10 years; \$750 after 15 years;
								\$1,000 after 20 years; \$1,500 after 25 years;
								\$2,000 after 30 years
Pender	IRS	40	40	383	367	yes	time off	1.0% after 5 years; 1.5% after 10 years;
								2.25% after 15 years; 3.25% after 20 years;
								4.5% after 25 years
Perquimans	50.5¢	actual cost	actual cost	122	122	yes	cash	none
Person	55.5¢	36	36	400	392	yes	cash	1.0% after 5 years; 2.0% after 10 years;
								3.25% after 15 years; 4.50% after 20 years;
								5.75% after 25 years
Pitt	no data	no data	no data	900	no data	yes	no data	1.5% after 10 years; 2.25% after 15 years;
								3.25% after 20 years; 4.5% after 25 years
Polk	48.5¢	38	38	206	205	yes	both	4 none
Randolph	IRS	25	25	765	765	yes	cash	¹² none
Richmond	IRS	30	30	no data	no data	yes	cash	² \$100 after 5 years; \$250 after 10 years; \$350 after 15
						ľ		years; \$500 after 20 years
Robeson	no data	33	33	1069	1023	yes	time off	1.0% after 5 years; 2.0% after 10 years;
								3.0% after 15 years; 4.0% after 20 years;
								5.0% after 25 years
Rockingham	55.0¢	32	32	645	622	no data	no data	1.5% after 6 years; 2.0% after 8 years;
								2.5% after 10 years; 3.0% after 12 years;
								3.5% after 14 years; 4.0% after 16 years;
								4.5% after 18 years; 5.0% after 20 years
Rowan	55.5¢	36	36	762	740	yes	time off	none
Rutherford								
Sampson								
Scotland	40.0¢	IRS guideline	IRS guidelines	309	299	yes	time off	5 none
Stanly	IRS	26	26	440	424	yes	both	1.5% after 5 years; 2.25% after 10 years;
<u></u>								3.25% after 15 years; 4.5% after 20 years
Stokes	41.0¢	30.50	30.50	289	275	yes	cash	7 1.00% for each year, additional 1.00% for 4, 6, 8 years and
Ciones	71.09	00.00	00.00	200	270	yes	odon	additional 2.0% for 10, 15, 20, 25 years
Surry	55.5¢	IRS guideline	IRS guidelines	863	775	yes	both	14 1.5% after 10 years; 2.25% after 15 years;
-		- 5	3					3.25% after 20 years; 4.5% after 25 years
Swain								, , , , , , , , , , , , , , , , , , , ,
Transylvania	45.0¢	40	40	311	307	no	n/a	2.0% after 5 years; 3.0% after 11 years;
ano,numu	10.00	1.0		J		110	1114	4.0% after 16 years; 5.0% after 21 years;
								maximum of \$1,250.
Tyrrell	55.5¢	no data	no data	84	84	no	n/a	1.5% after 10 years; 2.25% after 15 years;
. ,	ου.υψ	no data	data	57		110	1174	3.25% after 20 years; 4.5% after 25 years

	Reimburse	ments						
	Mileage	Meals/Day		Number o	f Positions	On-Call Co	mpensation	<u> </u>
County	Rate	In-State	Out-of-State	Budget	Filled	Provided	Basis	Longevity Pay Plan
Union	55.5¢	actual cost	actual cost	971	918	yes	cash	none
Vance	55.5¢	no data	no data	347	290	yes	cash	\$50 after 1 year; \$100 after 2 years; \$200 after 6 years; \$300 after 10 years; \$400 after 15 years; \$500 after 20 years; \$750 after 25 years; \$1,000 after 31 years
Wake	IRS	IRS guideline	e: IRS guidelines	3701	3671	no	n/a	1.50% after 10 years; 2.25% after 15 years;
			T					3.25% after 20 years; 4.5% after 25 years.
								Program being phased out. Employees
							<u> </u>	hired after 6/16/1995 not eligible.
Warren	55.5¢	30	40	295	278	yes	both	none
Washington	50.0¢	47	47	no data	no data	no data	no data	1.0% after 5 years; 1.5% after 10 years;
i								2.0% after 15 years; 2.5% after 20 years;
				-		-		3.0% after 25 years
Watauga		···					 	o.o /v ditor 20 youro
Wayne	IRS	35	35	700	687	no	n/a	1.0% after 5 years; 1.5% after 10 years;
vvayno	11(0	55	33	700	001	110	11/4	2.0% after 15 years; 2.5% after 20 years;
					-			3.0% after 25 years
Wilkes	40.0¢	30	30	no data	650	no	n/a	\$300 after 1 year; \$600 after 5 years;
					<u> </u>			\$900 after 10 years; \$1,200 after 15 years;
								\$1,500 after 20 years
Wilson	IRS	no data	no data	no data	no data	ves	cash	2.5% after 5 years; 3.0% after 10 years;
VVIISOIT	1110	110 data	no data	iio data	iio data	yes	Casii	3.5% after 15 years; 4.0% after 20 years
Yadkin	IRS	GSA rates	GSA rates	274	272	no	n/a	0.50% after 10 years; 0.75% after 15 years;
								1.0% after 20 years; 1.25% after 25 years
								1.5% after 30 years
Yancey	55.5¢	no data	no data	no data	no data	VOC	time off	2.25% after 15 years; 3.25% after 20 years;
	33.3¢	110 data	no data	no data	no data	yes	une on	4.5% after 25 years
								4.5 % after 25 years
1	Accrue 4 ho	ours time off for	each week on ca					
2	\$50 per we		Jack Wook on Ga	"				
3	DSS \$25/da							
4	DSS pager	\$200/month, SI	neriff Investigator/	911 Director	1 hour/day on	call status		
5	DSS and A	nimal Control \$2	200/week					
6	\$300 per w	eek						
7			s and Home Healt		eive			
8			thers receive time					
9			ri-Sun, \$30/holid					
10			ontrol - \$15.00/da	у				
11	\$100/week		050 /	-10112-	0/			
12			v \$50/week; Anim		u/week, overtir	ne + 2 nours if	called	
13			\$35 per home vis	SIT				
14	varies by d	epartment and p	DOSITION		1	1	1	



		Exempt Employees			Nonexempt Employees		
	Workweek	Compensated	Time Off	Straight Time or	Cash or	Choice of Compensation	~~~
County	Hours	for Overtime	or Paid	Time and One-Half	Time and One-Half	Method by Employee	
larnett			-				
Haywood	40	yes	time off	straight time	time off	no	
Henderson	37.5	no	n/a	n/a	cash	no	
Hertford	37.5	yes	time off	straight time	time off	no	
Hoke							
Hyde	40	no	n/a	n/a	both	no	
redell	40	yes	time off	straight time	both	no	
lackson	40	yes	time off	straight time	time off	no	
lohnston	40	yes	time off	straight time	both	yes	
lones	40	yes	time off	straight time ⁷	time off	no	
.ee	40	no	n/a	n/a	time off	no	
.enoir	37.5	yes	time off	straight time	time off	no	
incoln	40	no	n/a	n/a	cash	no	
/lcDowell	40	yes	time off	straight time	cash	no	
Macon	40	no	n/a	n/a	both	no	
/ladison	40	no	n/a	n/a	time off	no	
/lartin	40	yes	time off	straight time	time off	no	
/lecklenburg	40	no	n/a	n/a	cash	no	
/litchell	40	no	n/a	n/a	time off	no	
/lontgomery	40	no	n/a	n/a	time off	no	
Moore	40	no	n/a	n/a	both	yes	
 Nash	40	no	n/a	n/a	both	no	
New Hanover	40	no	n/a	n/a	cash	no	
Northampton	37.5	no	n/a	n/a	time off	yes	
Onslow	40	yes	time off	straight time	both	yes	
Drange	40	no	n/a	n/a	time off	no	
Pamlico	40	no	n/a	n/a	time off	no	
Pasquotank	40	no	n/a	n/a	time off	no	
Pender	40	yes	time off	straight time	time off	no	
Perquimans	40	no	n/a	n/a	time off	no	
Person	37.5	no	n/a	n/a	both	yes	
Pitt	40	no	n/a	n/a	cash	no	
Polk	37.5 - 40	yes	time off	straight-time	time off	no	
Randolph	40	no	n/a	n/a	time off	no	
Richmond	40	no	n/a	n/a	both	yes	
Robeson	no data	no	n/a	n/a	time off	no	
Rockingham	40	no	n/a	n/a	both	no	
Rowan	40	yes	time off ⁶	straight time	time off	no	
Rutherford		<u> </u>					
Sampson							
Scotland	40	yes	time off	straight time	both	no	
Stanly	37.5	no	n/a	n/a	cash	no	~~~
Stokes	37.5	no	n/a	n/a	time off	no	
Surry	40	yes	time off	straight time	both ^{1,4}	no	
Swain	· · ·	, ,		g	5001	1-2	

		Exempt Employees		-	Nonexempt Employees	
	Workweek	Compensated	Time Off	Straight Time or	Cash or	Choice of Compensation
County	Hours	for Overtime	or Paid	Time and One-Half	Time and One-Half	Method by Employee
Transylvania	37.5	no	n/a	n/a	both	yes
Tyrrell	varies	no	n/a	n/a	time off	no
Union	40	no	n/a	n/a	both	yes
Vance	37.5	no	n/a	n/a	time off	no
Wake	40	no	n/a	n/a	cash	no
Warren	37.5	yes	time off	straight time	time off	no
Washington	37.5-40	no	n/a	n/a	both	yes
Watauga						
Wayne	40	no	n/a	n/a	time off	no
Wilkes	37.5	no	n/a	n/a	time off	no
Wilson	40	yes	time off	straight time	cash	no
Yadkin	40	no	n/a	n/a	time off	no
Yancey	37.5	yes	time off	straight time	time off	no
Normally tin	ne off					
2. Depends or	n department					
Time off if u	sed within 3 pay period	ds, cash otherwise				
EMS and C	 Comm paid accoring 	to IRS co-efficient scale	; TPT paid at time and	one-half		
5. May accum	ulate up to a maximum	n of 80 hours				
Mav accum	ulate up to a maximum	n of 40 hours				
7. Exempt em	ployees may accumula	ate up to 240 hours of c	omp time			



		surance (Emp	ployee-Only	Coverage)					Health Insurance for Retirees	
	Choice							% Paid		
	of	Normal	Normal	Annual	Total	Employee		on Family	Retirees	Retirees Age
County	Plans	Deductible		Stop Loss	Cost	Pays	Pays	Coverage	under Age 65	65 or More
Burke	yes	1,500	\$20	4,500	542.00	0.00	542.00	0%	20% county paid after 5 years; 45% paid after 10 years; 60% paid after 15 years; 75% paid after 20 years; 100% paid after 25 years	no
Cabarrus	yes	1,000	\$30	4,000	580.00	\$0/\$25	565 or 580	0%	100% county paid after 25 years service; 50% with less than 25 years service	no
Caldwell			1	İ						
Camden	no	2,000	\$15	3,000	491.00	0.00	491.00	0%	100% county paid after 20 years service	no
Carteret	no	1,000	\$0	2,000	520.00	0.00	520.00	0%	100% county paid after 20 years service, age 50	no
Caswell			<u> </u>							
Catawba	yes	1,200	all	4,000	396.00	0.00	396.00	0%	100% after 30 years service	no
Chatham	no	150	no data	2,000	621.00	0.00	621.00	0%	100% county paid after 30 years of service; 75% paid after 25 years; 50% after 20 years	no
Cherokee	no	500	\$25	3,000	690.00	0.00	690.00	0%	100% county paid after 30 years of service	no
Chowan	no	500	\$35	no data	598.00	0.00	598.00	0%	no	no
Clay	no	1,500	no data	5,000	638.59	50.00	588.59	0%	100% county paid after 10 years of service/age 60	no
Cleveland	yes	1,500	no data	3,500	465.00	0.00	465.00	0%	100% county paid after 20 years of continuous	no
									service with the county	
Columbus	no	2,500	\$40	6,000	567.96	0.00	567.96	0%	service	100% county paid after 20 years service Medicare only
Craven	no	400	20%	1,500	435.00	0.00	435.00	0%	Sliding scale based on service after 20 years of service, eligible to	no
									remain on plan after 15 years with Craven County	
Cumberland	no	1,000	\$30	3,000	551.00	21.00	530.00	0%	service. Employees hired after	100% County paid after 10 years service. Employees hired after 7/1/08 must have 25 consecutive years of services to be eligible for retiree health insurance.
Currituck	no	1,500	\$20	5,500	568.00	0.00	568.00	0%	50% county paid after 10 years; 75% after 15 years; 100% after 20 years	50% county paid after 10 years; 75% after 15 years; 100% after 20 years


		surance (Emp	loyee-Only	Coverage)					Health Insurance for Retirees	
	Choice						ļ	% Paid		
	of		Normal	Annual	Total	Employee		on Family	Retirees	Retirees Age
County	Plans	Deductible		Stop Loss	Cost	Pays	Pays	Coverage	under Age 65	65 or More
Dare	no	1,000	\$25	1,000	598.00	0.00	598.00	85%	90% county paid with 20 years	90% county paid with 20 years
									service; 95% paid with 25 years	service; 95% paid with 25 years
									service; and 100% paid with 30	service; and 100% paid with 30
									years service	years service
Davidson	yes	1,000	20%	3,000	424.84	0.00	424.84	78%	1/3 county paid after 20 years;	1/3 county paid after 20 years;
									2/3 after 25 years; 100% after 30	2/3 after 25 years; 100% after 30
									years, all age 55	years, all age 55. None if hired
										after 6/30/2009
Davie	no	1,000	\$25	4,000	655.00	0.00	655.00	0%	50% county paid after 20 years	50% county paid after 20 years
									and age 60; 75% paid after 25	and age 60; 75% paid after 25
									years any age; and 100% paid	years any age; and 100% paid
									after 30 years of service at any	after 30 years of service at any
									age	age
Duplin	no ²	2,000	\$30	4,000	557.92	0.00	557.92	0%	50% county paid if hired before	50% county paid if hired before
									8/18/2008 and with 10 years	8/18/2008 and with 10 years
									service; 50% county paid if hired	service; 50% county paid if hired
									before 8/18/2008 and with 25	before 8/18/2008 and with 25
									years service	years service
Durham	yes	500	\$20	2,500	535.00	63.00	472.00	50%	100% county paid after 20 years	100% county paid after 20 years
									if hired before 7/1/06; after 30	if hired before 7/1/06; after 30
									years if hired on or after 7/1/06	years if hired on or after 7/1/06
										for Medicare supplement
Edgecombe	no	2,000	\$100	3,000	597.00	0.00	597.00	0%	100% county paid after 30 years	no
Forsyth	no	1,000	\$25	2,000	685	85	600	52%	County pays same as for active	no
									employee	
Franklin	yes	500	\$20	1,500	687.00	50.00	637.00	0%	100% county paid after 20	Retirees may have coverage;
									years/age 55 or after 30 years	county pays for basic Medicare
									regardless of age	plan, retiree pays for upgrade.
										Retire payment varies with
										age/service
Gaston	yes	1,500		2,000	599.58	0.00	599.58	80%	no	no
Gates	no	750	\$15	2,500	570.00	0.00	570.00	0%	100% county paid after 20 years	100% county paid after 20 years
									continuous service	continuous service
Graham										
Granville	no	750	\$20	2,000	475.00	25.00	450.00	0%	95% county paid after 22	100% Medicare supplement with
									years/age 62 or 25 years/age 55	20 years service
									or 30 years regardless of age	
Greene	200	1,750	\$25	3,000	642.00	0.00	642.00	0%	100% county paid after 25 years	nono
GIEETIE	no	1,730	φ∠ΰ	3,000	042.00	0.00	042.00	U 70	of service	none
Cuilford		200	<u></u>	2.000	625.00	FC 00	E70.00	670/		Not oligible if bired as as after
Guilford	yes	200	\$20	2,000	635.00	56.00	579.00	67%	Not eligible if hired on or after	Not eligible if hired on or after
		}		1			1		7/1/2009	7/1/2010

		surance (Emp	oloyee-On	ly Coverage)	ļ				Health Insurance for Retirees	
	Choice		ļ.,				ļ <u>.</u>	% Paid		
	of	Normal	Normal	Annual	Total	Employee		on Family	Retirees	Retirees Age
County	Plans	Deductible	******	Stop Loss	Cost	Pays	Pays	Coverage	under Age 65	65 or More
Halifax	no	2,500	\$35	3,000	430.00	0.00	430.00	0%	100% paid with 30 years service at employee only coverage level	none
Harnett			<u> </u>		<u> </u>		·			<u> </u>
Haywood	yes	1,000	\$25	3,000	770.00	0.00	770.00	0%	County pays 67% to 100% based on sliding scale of service and age between 15 and 30 years of service and less than or greater than age 60	50% for 5 years toward a
Henderson	no	500	\$15	2,500	798.00	60.00	738.00	0%	50% county paid after service/age total of 70; 75% after total of 75; 80% after total of 80	no
Hertford	no	2,500	\$20	3,000	597.00	0.00	597.00	0%	100% county paid for retirees with 30 years service with Hertford County. Several grandfathered programs for those hired before 8/6/2007	100% county paid Medicare supplement for retirees with 30 years service with Hertford Coiunty. Several grandfathered programs for those hired before 8/6/2007
Hoke										<u> </u>
Hyde	no	1,000	\$20	5,000	602.00	0.00	602.00	0%	30% county paid after 20 years;	no
									60% county paid after 25 years; 100% county paid after 30 years	
Iredell	yes	2,000	\$40	3,000	603.00	0.00	603.00	0%	25% county paid after 15 years/age 55; 50% paid after 20 years/age 55; 75% after 25 years/age 55, 100% after 30 years/any age. All if hired from 7/1/06	no
Jackson	no	1,250	\$25	3,000	744.00	0.00	744.00	0%	100% county paid after 10 years service and age 60. Must be hired on or after 1/18/2001	100% county paid after 10 years service and age 60. Must be hired on or after 1/18/2001
Johnston	yes	750	\$20	3,750	525.00	0.00	525.00	no data	none for employees hired on or after 01/01/2011. Grandfathered programs for earlier hires.	none for employees hired on or after 01/01/2011. Grandfathered programs for earlier hires.
Jones	no	2,000	\$25	4,000	534.00	134.00	400.00	0%	no	no
Lee	yes	1,000	\$20	3,000	544.06	67.70	476.35	0%	100% county paid after 20 years service and age 55	100% county paid supplement
Lenoir	no	800	\$30	4,200	554	20	534	0%	100% county paid after 25 years/age 60 or after 30 years/any age.	no
Lincoln	yes	1,500	\$35	2,000	603.00	56.00	547.00	0%	90% county paid after 25 years	100% county paid after 25 years

		surance (Emp	oloyee-Only	Coverage)					Health Insurance for Retirees	
	Choice					<u> </u>	ļ	% Paid		
	of	Normal	Normal	Annual	Total	Employee		on Family	Retirees	Retirees Age
County McDowell	Plans no	Deductible 1,000	Co-pay \$20	Stop Loss 60,000	Cost self funded	Pays 0.00	Pays all	Coverage 0%	under Age 65 25% county paid after 15 years; 50% paid after 20 years; 75% paid after 25 years; 100% paid after 30 years.	no
Macon	no	500	\$25	no data	500.00	0.00	500.00	0%	no	no
Madison	no	300	10%	1,500	585.00	0.00	585.00	0%	no	no
Martin	no	1,000	\$25	1,000	565.84	0.00	565.84	0%	100% county paid after 25 years/age 50, after 30 years at any age.	50% county paid with 15 years
Mecklenburg	yes	500	\$25	2,500	633.00	54.00	579.00	no data	100% county paid after 10 years; 50% paid if hired before 7/7/2010	100% county paid after 10 years; 50% paid if hired before 7/7/2010. County may contribute to Medicare supplement for eligible employees.
Mitchell	yes	no data	no data	no data	no data	no data	no data	no data	75% county paid after 20 years	75% county paid after 20 years
									87.50% after 25 years; 100% after	87.50% after 25 years; 100% after
									30 years of service	30 years of service
Montgomery	yes	2,500	\$20	6,000	500.00	0.00	500.00	0%	100% county paid after 12 years/age 62, or after 30 years regardless of age	County pays \$125/month
Moore	no	1,000	\$30	3,250	659.00	0.00	659.00	0%	25% county paid after 15 years; 50% paid after 20 years; 100% paid after 30 years	25% county paid after 15 years; 50% paid after 20 years; 100% paid after 30 years
Nash	ves	1,000	\$25	4,500	606.00	0.00	606.00	0%		50% county paid after 10 years;
									75% paid after 15 years; 100% paid after 20 years (pre-07/2007 employees)	75% paid after 15 years; 100% paid after 20 years (Medicare only). Above is for pre-2001 retirees
New Hanover	yes	1,000	\$30	4,000	673.00	40.00	633.00	43%	50% paid after 20 years; 75%	25% county paid after 15 years; 50% paid after 20 years; 75% after 25 years; 91% paid after 30 years. Medicare primary.
Northampton	no	500	\$15	2,500	704.00	35.00	669.00	0%	100% county paid after 30 years or 20 years/age 60	100% county paid after 30 years
Onslow	yes	2,000	\$40	6,000	475.00	0.00	475.00	0	100% county paid after 10 years; must be hired prior to 07/01/2009	no


		surance (Emp	oloyee-Onl	y Coverage)					Health Insurance for Retirees	<u> </u>
	Choice							% Paid		
	of		Normal	Annual	Total	Employee		on Family	Retirees	Retirees Age
County	Plans	Deductible		Stop Loss	Cost	Pays	Pays	Coverage	under Age 65	65 or More
Orange	yes	500	\$20	1,500	579.00	0.00	579.00	52%		100% county paid after 10 years if hired prior to 7/1/2012, after 20 years if hired after that date. 50% paid with 5 and 10 years and same effective dates
Pamlico	no	500	no data	\$4,000	571.00	0.00	571.00	0%	County pays 2% per year of county service	no
Pasquotank	yes	0	\$5	5,500	598.00	0.00	598.00	0%		100% county paid after 25 years supplement
Pender	no	500	\$20	3,000	628.00	0.00	628.00	0%	100% county paid after 30 years; 100% county paid after 25 years/ age 55	100% county paid after 20 years Medicare supplement only
Perquimans	no	500	\$35	5,500	598.00	0.00	598.00	0%	100% county paid if eligible for full retirement	no
Person	no	1,000	\$20	3,000	448.00	0.00	448.00	0%	50% county paid after 20 years; 75% paid after 25 years; 100% paid after 30 years.	no
Pitt	no	500 + 10%	\$20	2,500	636.00	40.00	596.00	0%	100% county paid after 20 years/age 60 or 100% after 30 years	no
Polk	no	1,000	\$30	2,500	527.00	0.00	527.00	0%	no	no
Randolph	no	1,500	\$25	2,000	526.00	0.00	526.00	0%	50% county paid after 20 years; 75% after 25 years; 100% after 30 years	no
Richmond	no	500	\$25	2,000	584.00	0.00	584.00	0%	100% county paid after 30 years service	no
Robeson	yes	2,000	\$25	no data	650.00	0.00	650.00	0%	100% county paid after 20 years and age 50 or 30 years of service at any age	supplement after 30 years
Rockingham	no	1,000	n/a	2,500	325.00	0.00	325.00	0%	50% county paid after 20 years service; 75% paid after 25 years; and 100% paid after 30 years of service. Various grandfather dates	
Rowan	no	1,000	\$30	2,500	670.00	67.00	603.00	0%	100% county paid after 20 years with the county and age 55, not eligible if hired after 01/22/2012	no
Rutherford							-			
Sampson							 			
Scotland	no	1,500	\$35	5,000	579.19	0.00	579.19	0%	100% county paid after 15 years if hired before 7/1/04	100% county paid after 15 years if hired before 7/1/04
Stanly	no	500	\$20	3,000	750.00	0.00	750.00	0%	no	no

	Choice							% Paid		
	of	Normal	Normal	Annual	Total	Employee	County	on Family	Retirees	Retirees Age
County	Plans	Deductible		Stop Loss	Cost	Pays	Pays	Coverage	under Age 65	65 or More
Stokes	no	1,500	\$40	2,500	403.00	0.00	403.00	0%	100% county paid after 25 years service	
Surry	yes	1,000	\$30	4,000	710.00	106.00	604.00	0%	50% county paid after 20 years/age 55; 50% paid after 30 years regardless of age; no coverage if hired after 06/16/08	Employee may take supplement at own cost
Swain										
Transylvania	yes	1,500	\$25	2,000	483.00	0.00	483.00	1%	60% county paid after 5 years/age 60; 80%	no
									after 20 years/age 55; 100% after 30 years;	
									all service must be with the county	
Tyrrell	no	500	\$25	3,500	589.00	0.00	589.00	0%	100% county paid after 20 years service	100% Medicare supplement after 20 years of service
Union	no	1,650	20%	2,750	617.00	0.00	617.00	1%	100% county paid after 20 years	100% Medicare supplement after 20 years service
Vance	no	1,000	\$25	3,000	670.00	0.00	670.00	0%	100% county paid after 30 years if hired 7/1/2011 or later;	100% county paid supplement after 15 years;
Wake	yes	500	15%	2,500	503.00	40.00	487.00	0%	50% after 10 years service; 100% after 20 years service	50% after 10 years service; 100% after 20 years service
Warren	yes	1,000	\$25	3,000	517.42	0.00	517.42	0%	No county contribution; employee can participate with 20 years with county and age 60 or 30 years in NCLGERS, 20 years with county and age 55	years with county and age 60 or
Washington	yes	700	\$30	3,210	455.00	0.00	455.00	65%	no	no
Watauga										
Wayne	yes	1,000	\$20	2,000	575.00	0.00	575.00	0%	100% county paid after 25 years; none for employees hired after 7/1/09	100% county paid after 25 years; none for employees hired after 7/1/09
Wilkes	no	750	\$0	3,750	725.00	0.00	725.00	50%	100% county paid after 30 years; 63% after 25 years	no
Wilson	no	1,000	\$25	2,000	567.00	0.00	567.00	0%	no data	no data
Yadkin	no	2,000	no data	1,500	402.00	0.00	402.00	0%	100% county paid	no
Yancey	yes	1,500	20%	3,000	446.74	29.21	417.53	38.0%	100% county paid after 20 years	no




	Dental Insura	nce (Employee-	Only Coverage)				NCLGERS	Term Life Insura	ance	
		Employee	County	Preventive	Other Expenses		Death	Life	County	Employee
County	Total Cost	Pays	Pays	% Paid	% Paid	Annual Max	Benefit	Max Amount	Paid	Paid
lyde	28.00	28.00	0.00	80.00%	80.00%	1,500	no	no	n/a	n/a
redell	33.14	33.14	0.00	100%	80%/50%	1,000	yes	no data	no data	no data
ackson	23.00	0.00	23.00	80%	50%	1,000	yes	150,000	100%	0%
ohnston	37.98	37.98	0.00	100%	90% ¹	1,250	yes	1 x salary	100%	0%
lones	32.00	32.00	0.00	100%	tiers	1,000	yes	20,000	100%	0%
_ee	32.74	32.74	0.00	100%	80%	1,000	yes	50,000	100%	0%
enoir	Included w/Hea	alth		100%	80%/50%	1,500	yes	no data	no data	no data
incoln	32.00	0.00	32.00	100%	80%/50%	1,000	yes	no data	0%	100%
//CDowell	self funded	0.00	all	100%	80%	1,500	yes	no data	100%	0%
Macon	no data	no data	no data	no data	no data	no data	no data	no data	no data	no data
Madison	33.00	33.00	0.00	100%	80%/50%	1,000		20,000	100%	0%
/artin	24.72	0.00	24.72	100%	80%/50%	1,000	yes yes	10,000	100%	0%
/lecklenburg	24.00	5.00	19.00	100%	70%	1,000	yes	annual salary	100%	0%
Mitchell	not provided	10.00				.,		no data	100%	0%
Montgomery	31.00	0.00	31.00	100%	80%	1,000	yes yes	annual salary	100%	0%
Moore	Included w/Hea		01.00	90%	60%/50%	1,000	yes	2 X salary	100%	0%
Nash	29.90	0.00	29.90	100%	80%/50%	1,000		1 x salary	100%	0%
New Hanover	35.00	4.00	31.00	100%	80%/50%	1,000	yes	n/a	100 /0	U /0
	28.00	28.00	0.00	100%	80%	1,000	yes	no data	100%	0%
Northampton	34.00	0.00	34.00	100.00	80%/50%	1,000	yes	22,500	0%	100%
Onslow		0.00	5	100%	85%/50%	1,200	yes		100%	0%
Orange	24.00	1	24.00				yes	50,000		
Pamlico	22.00	0.00	22.00	100%	80%/50%	1,000	yes	10,000	100%	0%
Pasquotank	25.00	25.00	0.00	100%	80%/50%	1,000	yes	n/a		
Pender	Included w/Hea			100%	80%	1,250	yes	10,000	100%	0%
Perquimans	22.00	0.00	22.00	100%	80%/50%	1,000	no	300,000	0%	100%
Person	29.00	0.00	29.00	100%	80%	750	yes	10,000	100%	0%
Pitt	reimbursement			100%	50%	850	yes	150,000	100%	0%
Polk	no data	no data	no data	100%	80%/50%	1,000	yes	15,000	100%	0%
Randolph	25.98	25.98	0.00	100%	80%/50%	1,000	yes	10,000	100%	0%
Richmond	30.00	0.00	30.00	100%	80%/50%	1,000	yes	5,000	100%	0%
Robeson	29.00	29.00	0.00	100%	80%	1,200	yes	no data	no data	no data
Rockingham	19.00	0.00	19.00	100	80%/50%	1,000	yes	n/a		
Rowan	28.67	28.67	0.00	100%	80%/50%	1,000	yes	n/a		
Rutherford										
Sampson										
Scotland	27.00	14.00	13.00	100%	80%	1,000	yes	20,000	50%	50%
Stanly	23.00	0.00	23.00	100%	80% after \$50 ded	1,000	yes	n/a		
Stokes	29.00	0.00	29.00	100	80%/50%	1,000	yes	n/a		
Surry	not offered						yes	30,000	100%	0%
Swain										
ransylvania	Included w/Hea	alth		100%	80%/50%	1,000	yes	10,000	100%	0%
yrrell	37.00	37.00	0.00	100%	80%/50%	1,200	yes	no data	100%	0%
Jnion	34.00	0.00	34.00	100%	80%	1,000	yes	5 x salary	0%	100%
/ance	28.00	0.00	28.00	100%	80%	1,000	yes	25,000	100%	0%
Vake	31.00	4.00	27.00	100%	80%	1,250	yes	500,000	0%	100%
Varren	22.61	0.00	22.61	100%	80%/50%	1,000	yes	20,000	100%	0%
Vashington	25.00	0.00	25.00	100%	50%	1,000	yes	n/a		
Vatauga	20.00		20.00		0070	1,000	,,,,,	,,,,,,,,,,,,,,,,,,,,,,,,,,,,,,,,,,,,,,,		
Vayne	29.00	29.00	0.00	100%	no data	no data	VAS	annual salary	100%	0%
Vilkes	30.00	0.00	30.00	100%	no data	1,000	yes yes	30,000	100%	0%

	Dental Insura	nce (Employee-	Only Coverag	e)			NCLGERS	Term Life Insura	ance	
		Employee	County	Preventive	Other Expenses		Death	Life	County	Employee
County	Total Cost	Pays	Pays	% Paid	% Paid	Annual Max	Benefit	Max Amount	Paid	Paid
Wilson	29.00	24.00	5.00	80%	50%	1,500	yes	no data	0%	100%
Yadkin	25.00	25.00	0.00	100%	50%	1,000	yes	no data	0%	100%
Yancey	27.06	27.06	0.00	100%	50%	1,000	yes	no data	0%	100%
I. Of reasonab	le and customary									
2. For Law Enfo	orcement only									



County	401k Plan	Maximum Non-Law Enforcement Contribution	Classification Plan	Last Update	Pay Plan	Last Update	Performance Probation	Appraisal System	Posted on Web	FY 2012-13 Cost of Living Increase (COLA)	Anticipated
Hyde	yes	0.00%	yes	2008	yes	2008	5.00%	yes	no	no data	no data
Iredell	yes	5.00%	yes	2005	yes	2005	0	yes	no	0.00%	2.00%
Jackson	yes	0.00%	yes	2009	yes	2009	no data	no	no	no data	no data
Johnston	yes	5.00%	yes	2012	yes	2012	no data	yes	ves *	1.20%	0.00%
Jones	yes	0.00%	yes	2012	yes	2012	0	yes	no	unknown	unknown
Lee	yes	3.00%	yes	2012	yes	2012	0	yes	yes *	3.00%	0.00%
Lenoir	yes	5.00%	yes	2012	yes	2012	0	no	no	no data	no data
Lincoln	yes	0.00%	yes	2008	yes		2.50%	yes	no	0.00%	2.50%
McDowell	yes	\$32/mo	yes	2012	yes	2012	0	yes	no	5.00%	0.00%
Macon	yes	2.00%	yes	2011	yes	2011	0	yes	yes *	0.00%	0.00%
Madison	yes	0.00%	no	n/a	no	n/a	0	no	no	0.00%	no data
Martin	yes	3.00%	yes	1999	yes	2011	0	no	no	0.00%	n/a
Mecklenburg	yes	5.00%	yes	2006	yes	2009	0	yes	yes *	0.00%	3.00%
Mitchell	yes	no data	yes	no data	yes		5.00%	no	no	4.40%	no data
Montgomery	yes	5.00%	yes	2001	yes	2001	0	yes	no	0.00%	0.00%
Moore	yes	3.00%	yes	2012	yes	2012	0	yes	no	1.50%	0.00%
Nash	yes	5.00%	yes	2008	yes	2010	5.00%	yes	no	0.00%	2.25%
New Hanover	yes	0.00%	yes	2012	yes	2012	0	yes	yes *	1.00%	0.00%
Northampton	yes	5.00%	yes	2003	yes		2.50%	yes	no	2.50%	2.50%
Onslow	yes	1.00%	yes	2005	yes	2008	0	yes	yes *	0.00%	n/a
Orange	yes	\$715/yr	yes	2012	yes	2012	0	yes	yes *	2.00%	\$500 or /\$1000 lump sum
Pamlico	yes	0.00%	yes	no data	yes		6.00%	no data	no	0.00%	0.00%
Pasquotank	yes	0.00%	yes	2006	yes		1.50%	yes	no	0.00%	0.00%
Pender	yes	0.00%	yes	2012	yes	2012	0	no	no	0.00%	0.00%
Perquimans	yes	0.00%	yes	2004	yes	2004	0	no	no	2.00%	0.00%
Person	yes	3.50%	yes	2012	yes		5.00%	yes	no	no data	no data
Pitt	yes	5.00%	yes	2008	yes	2008	no data	yes	no	0.00%	0.00%
Polk	yes	0.00%	yes	2004	yes	2009	5.00%	yes	no	2.50%	0.00%
Randolph	yes	2.00%	yes	2012	yes	2012	0	yes	yes *	0.00%	2.00%
Richmond	yes	5.00%	yes	2012	yes	2012	no data	no	no	no data	no data
Robeson	yes	4.00%	yes	no data	yes	2012	no data	yes	no	2.00%	0.00%
Rockingham	yes	0.00%	yes	2012	yes	2012	0	yes	yes *	0.00%	0.00%
Rowan Rutherford	yes	3.00%	yes	2012	yes	2012	2.00%	yes	yes *	0.00%	0.00%
Sampson				1		 	1			-	
Scotland	yes	2.00%	yes	2012	yes	2012	2.50%	yes	no	0.00%	0.00%
Stanly	ves	0.00%	ves	2008	ves	2008	5.00%	ves	no	0.00%	no data
Stokes	yes	1.00%	yes	2012	yes	2012	1.00%	yes	no	0.00%	0.00%
Surry	yes	0.00%	yes	2012	yes	2012	no data	yes	no	0.00%	2.50%
Swain	,		, ,	<u> </u>	,		† -	1			+ · · · · · · · · · · · · · · · · · · ·
Transylvania	yes	0.00%	no	2007	yes	2007	0	yes	no	3.00%	0.00%
Tyrrell	yes	5.00%	no	n/a	yes	2008	no data	no	no	no data	no data
Union	yes	5.00%	yes	2011	yes	2011	n/a	yes	yes *	0.00%	n/a
Vance	yes	0.00%	yes	2012	yes	2012	0	yes	no	2.00%	0.00%
Wake	yes	5.00%	yes	2004	yes		n/a	yes	yes *	n/a	2.00%
Warren	yes	0.00%	yes	2012	yes	2012	0	yes	no	unknown	0.00%
Washington	yes	3.00%	yes	1998	yes	2001	no data	no	no	no data	no data

		Maximum Non-Law Enforcement	Classification	Last			Performance Probation	Appraisal	Posted on	FY 2012-13 Cost	FY 2012-13 Anticipated
County	401k Plan	Contribution	Plan	Update	Pay Plan	Last Update	1	System	Web	Increase (COLA)	
Watauga	İ						!	-			
Wayne	ves	2.00%	ves	2007	ves	2007	0	ves	no	no data	no data
Wilkes	ves	5.00%	ves	2008	ves	2008	0	no	no	0.00%	n/a
Wilson	yes	5.00%	ves	1995	yes	1995	0	no	no	0.00%	0.00%
Yadkin	ves	1.00%	ves	2011	ves	2011	0	ves	ves *	0.00%	1.50%
Yancey		0.00%	yes	2011	yes	2011	0	no	no	2.00%	0.00%
* - Web Addresses	of Pay Plans							<u> </u>			
Cabarrus	www.cabarru	scounty.us					·	1			1
Catawba			manresources/Sal	arvPlan.pdf							
Chatham	www.chathan			<u> </u>				†			-
Cherokee	www.cheroke	ecounty-nc.gov						†			
Cleveland	www.clevelar	dcounty.com		-							
Cumberland	www.co.cumb	perland.nc.us									
Forsyth	www.forsyth.o	CC						<u> </u>			
Franklin	www.frankling	countync.us									
Gaston	www.gastong			<u> </u>			<u> </u>				
Johnston	www.johnstor	nc.com									
Lee	www.leecoun	tync.gov		1			†	1			
Macon	www.maconn	c.org				-	:				
Mecklenburg	www.meckwe	b.mecklenburgco	untync.gov				-				
New Hanover	www.nhcgov,	com				:	!				
Onslow	www.onslowo	countync.gov									
Orange	www.oranged	ountync.gov/prsn	/index.asp								
Randolph	www.co.rando	olph.nc.us					!				
Rockingham	www.co.rocki	ngham.nc.us									
Rowan	www.rowanco	ountync.gov					:				
Union	www.co.unior	n.nc.us									
Wake	www.wakego	v.com/employmer	nt/countyjobs/class	sification.htm							
Yadkin	www.yadkinc	ountyne gov								-	



									Special		
	Health Insu	ırance	Dental Insu	rnace	401k/457 PI	an	Life Insurar	ice	Requirements	Electronics	
County	Available	Paid	Available	Paid	Available	Paid	Available	Paid	To Participate	Provided	Others
Harnett							[
Haywood	no data		no data		no data		no data		no data		
Henderson	yes	both	yes	both	no		yes	official	none	cell phone, computer	
Hertford	yes	official	no		no		no		none	iPad	
Hoke											
Hyde	no		no		no		no		n/a	no	
Iredell	yes	both	yes	official	yes	official	yes	official	none	cell phone, FAX	c, d
Jackson	yes	county	yes	county	no		yes	county	none	chair has a tablet	
Johnston	yes	county	yes	official	yes	official	yes	official	none	laptop, printer internet card, FAX	b
Jones	yes	both	no		no		no		none	laptop	
Lee	yes	both	yes	official	no		yes	county	none	no	
Lenoir	no		no		no		no		n/a	no	
Lincoln	no		no		no		no		n/a	no	
McDowell	no		no		no		no		n/a	no	
Macon	yes	county	yes	official	no		yes	county	none	cell phone, iPad	
Madison	no		no		no		no		n/a	laptop	
Martin	yes	county	yes	county	yes	county 3.0%	yes	county	none	no	
Mecklenburg	yes	both	yes	both	yes	both	yes	both	none	cell phone, computer	
Mitchell	no		no		no		no		n/a	no	
Montgomery	yes	official	yes	official	no		no		none	no	
Moore	no		no		no		no		n/a	no	
Nash	yes	no data	no		yes	no data	yes	no data	none	iPad	
New Hanover	yes	both	yes	both	no	iio data	no	no data	none	cell phone, iPad	
Northampton	yes	both	yes	official	yes	official	yes	county	none	no	
Onslow	no	50	no	- Jonnoidi	no	Olliolai	no	Journey	n/a	iPad	
Orange	yes	both	yes	both	yes	both	yes	both	none	cell phone, computer or tablet, FAX	d,e
							ļ				
Pamlico	yes	county	yes	county	no		yes	county	none	no	
Pasquotank	no data		no data		no data		no data		none	no data	
Pender	yes	both	yes	both	no		yes	county	none	computer	
Perquimans	no		no		no		no		n/a	yes (no detail)	
Person	yes	county	yes	county	no		yes	county	none	no	
Pitt	yes	both	no		no		yes	county	none	no	
Polk	no		no		no		no		n/a	no	
Randolph	yes	county	no		no		no		none	no	
Richmond	yes	no data	yes	no data	yes	no data	no		none	laptop	
Robeson	yes	county	yes	official	yes	both	yes	county	none	cell phone, iPad	
Rockingham	no data		no data		no data		no data		none	no data	
Rowan	yes	county	yes	official	no		yes	county	none	any requested	b
Rutherford											
Sampson											
Scotland	no		yes	both	no		yes	both	none	no	
Stanly	no data		no data		no data		no data		none	cell phone	
Stokes	yes	county	yes	county	no		no data		none	no	
Surry	no data		no data		no data		no data		none	no data	
Swain											
Transylvania	yes	no data	yes	no data	no		no		none	laptops	
Tyrrell	yes	official	yes	official	no		no		none	no	
Únion	yes	both	yes	both	no		no	T	none	no	

									Special		
County	Health Insurance		Dental Insurnace		401k/457 Plan		Life Insurance		Requirements	Electronics	
	Available	Paid	Available	Paid	Available	Paid	Available	Paid	To Participate	Provided	Others
Vance	yes	county	yes	county	no		no		none	no	
Wake	yes	both	yes	both	no		yes	both	none	laptops	f
Warren	no		no		no		no		n/a	laptops	
Washington	no		no		no		no		n/a	\$25/mo for cell phone	
Watauga											
Wayne	yes	county	no		no		no		none	yes (no detail)	
Wilkes	yes	county	yes	county	no		yes	county	none	cell phone, tablet	
Wilson	no		no		yes	official	yes	official	none	no	
Yadkin	yes	county	yes	official	yes	official	yes	official	none	iPad	
Yancey	no		no		yes	no data	no		none	no	
1. Cell phone	e provided to or	ne commissio	oner only								
a County pa	id vision plan										
	ding accounts a	at official's ex	pense		····						
c. Short-term	disability at of	ficial's expens	se					:			
	n at official's ex							i			
	membership (1								
f. AD&D coul	nty paid										